### Test Method for Determination of Individual Components in Spark Ignition Engine Fuels by High Resolution Gas Chromatography<sup>1</sup>

This standard is issued under the fixed designation D 6623; the number immediately following the designation indicates the year of original adoption or, in the case of revision, the year of last revision. A number in parentheses indicates the year of last reapproval. A superscript epsilon ( $\epsilon$ ) indicates an editorial change since the last revision or reapproval.

#### INTRODUCTION

This test method consists of three individual procedures designated as A, B, and C. Procedure A (Detailed Hydrocarbon Analysis-DHA) was the first procedure submitted to be tested and developed by ASTM. Procedure B (Individual Hydrocarbon Analysis-IHA) is derived from the revised Canadian CAN/CGSB-3.0 No. 14-3-94 test method. Procedure C (DHC) is derived and is consistent with the French Standard NF M07-086. Procedures A and B employ 100 metre poly (dimethyl) siloxane open tubular capillary columns and procedure C employs a 50 metre poly (dimethyl) siloxane capillary column. In addition, Procedure A requires the use of a short precolumn (injector end) located in the GC oven and connected to the 100 metre capillary column. The precolumn is used to optimize separation selectivity. Similar samples were used to obtain the precision statements for Procedures A and B while the precision for Procedure C was obtained with a different sample set. All three procedures used similar ASTM approved statistical procedures for the calculation of the precision statements. Although the three procedures share similar instrumentation requirements and practice of the gas chromatographic art, the scope as indicated, apparatus description, reagents and materials, system optimization, calibration, calculation and precision sections are presented separately for each procedure to allow the user to perform effectively each procedure as practiced in the original interlaboratory cooperative study. It is very important that the user of this test method specify clearly which procedure (A, B, or C) was used when comparing results with other laboratories or reporting results. Appendix X1 of this test method contains comparison data for Procedures A and B for several interlaboratory cooperative study samples with other types of test methods for several selected oxygenates and hydrocarbon types. Comparison data for Procedure C is not available since it used a different set of gasolines in the round robin.

#### 1. Scope

#### 1.1 Procedures A and B:

1.1.1 Test Procedures A and B provide for the determination of individual hydrocarbon components of spark-ignition engine fuels and their mixtures containing oxygenate blends (MTBE, ETBE, ethanol, and so forth.) with boiling ranges up to 225°C. Other light liquid hydrocarbon mixtures typically encountered in petroleum refining operations, such as, blending stocks (naphthas, reformates, alkylates, and so forth.) may also be analyzed; however, statistical data was obtained only with blended spark-ignition engine fuels.

1.1.2 Based on the cooperative study results, individual component concentrations and precision are determined in the range of 0.01 to approximately 30 % mass percent. The

procedures may be applicable to higher and lower concentrations for the individual components; however, the user shall verify the accuracy if the procedures are used for components with concentrations outside the specified ranges.

1.1.3 Test Procedures A and B also determine methanol, ethanol, t-butanol methyl t-butyl ether (MTBE), ethyl t-butyl ether (ETBE), t-amyl-methyl-ether (TAME) in spark ignition engine fuels in the concentration range of 1 to 30 mass %. However, the cooperative study data provided sufficient statistical data for MTBE in Procedure B only.

1.1.4 Although a majority of the individual hydrocarbons present are determined, some co-elution of compounds is encountered. If this test method is utilized to estimate bulk hydrocarbon group-type composition (PONA) the user of such data should be cautioned that some error will be encountered due to co-elution and a lack of identification of all components present. Samples containing significant amounts of olefinic or naphthenic, or both (for example, virgin naphthas) constituents above *N*-octane may reflect significant errors in PONA type

<sup>&</sup>lt;sup>1</sup> This test method is under the jurisdiction of ASTM Committee D02 on Petroleum Products and Lubricants and is the direct responsibility of Subcommittee D.02.04.0L on Hydrocarbon Analysis.

Current edition approved March 10, 2001. Published May 2001.

Copyright © ASTM, 100 Barr Harbor Drive, West Conshohocken, PA 19428-2959, United States.

groupings. Based on the gasoline samples in the interlaboratory cooperative study, these procedures are applicable to concentrations of olefins to less than 25 mass %. However, some interfering coelution with the olefins above C7 is possible, particularly if blending components or their higher boiling cuts such as those derived from fluid catalytic cracking (FCC) are analyzed, and the total olefin content may not be accurate. Appendix X1 of this test methods for selected components, including olefins, and several group types for several interlaboratory cooperative study samples. Although benzene, toluene and several oxygenates are determined, when doubtful as to the analytical results of these components, confirmatory analysis can be obtained by using the specific test methods listed in the reference section.

1.1.4.1 Total olefins in the samples may be obtained or confirmed, or both, if necessary, by Test Method D 1319 (volume %) or other test methods, such as those based on multidimentional PONA type of instruments.

1.1.5 If water is or is suspected of being present, its concentration may be determined, if desired, by the use of Test Method D 1744 or equivalent. Other compounds containing oxygen, sulfur, nitrogen, and so forth may also be present, and may co-elute with the hydrocarbons. If determination of these specific compounds is required, it is recommended that test methods for these specific materials be used, such as Test Methods D 4815 and D 5599 for oxygenates, and Test Method D 5623 for sulfur compounds or equivalent.

1.2 Procedure C:

1.2.1 Test Procedure C provides for the determination of individual hydrocarbon components of spark-ignition engine fuels with boiling ranges up to 225°C. Other light liquid hydrocarbon mixtures typically encountered in petroleum refining operations, such as, blending stocks (naphthas, reformates, alkylates, and so forth) may also be analyzed; however, statistical data was obtained only with blended spark-ignition engine fuels. The tables related to Procedure C enumerate the components reported. Component concentrations are determined in the range of 0.10 to 15 mass %. The procedure may be applicable to higher and lower concentrations for the individual components; however, the user shall verify the accuracy if the procedures are used for components with concentrations outside the specified ranges.

1.2.2 This test method is applicable also to spark-ignition engine fuel blends containing oxygenated components. However, in this case, the oxygenate content shall be determined by Test Methods D 5599 or D 4815.

1.2.3 Benzene co-elutes with 1-methylcyclopentene. Benzene content shall be determined by Test Method D 3606 or D 5580.

1.2.4 Toluene co-elutes with 2,3,3-trimethylpentane. Toluene content shall be determined by Test Method D 3606 or D 5580.

1.2.5 Although a majority of the individual hydrocarbons present are determined, some co-elution of compounds is encountered. If this procedure is utilized to estimate bulk hydrocarbon group-type composition (PONA) the user of such data should be cautioned that some error will be encountered

due to co-elution and a lack of identification of all components present. Samples containing significant amounts of olefinic (for example, cracked naphthas) or naphthenic, or both (for example, virgin naphthas) constituents above *N*-octane may reflect significant errors in PONA type groupings. Based on the interlaboratory cooperative study, this procedure is applicable to concentrations of olefins to less than 20 mass %. However, some interfering coelution with the olefins above normal heptane is possible, particularly if blending components or their higher boiling cuts such as those derived from fluid catalytic cracking (FCC) are analyzed, and the total olefin content may not be accurate. Since many of the olefins in spark ignition fuels are at a concentration below 0.10 %, they are not reported by this test method and may bias the total olefin results low.

1.2.5.1 Total olefins in the samples may be obtained or confirmed, or both by Test Method D 1319 (volume %) or other test methods, such as those based on multidimentional PONA type of instruments.

1.2.6 If water is or is suspected of being present, its concentration may be determined, if desired, by the use of Test Method D 1744. Other compounds containing sulfur, nitrogen, and so forth may also be present, and may co-elute with the hydrocarbons. If determination of these specific compounds is required it is recommended that test methods for these specific materials be used, such as Test Method D 5623 for sulfur compounds.

1.3 The values stated in SI units are to be regarded as the standard. The values given in parentheses are provided for information only.

1.4 This standard does not purport to address all of the safety concerns, if any, associated with its use. It is the responsibility of the user of this standard to establish appropriate safety and health practices and determine the applicability of regulatory limitations prior to use.

#### 2. Referenced Documents

- 2.1 ASTM Standards:
- D 1319 Test Method for Hydrocarbon Types in Liquid Petroleum Products by Fluorescent Indicator Adsorption<sup>2</sup>
- D 1744 Test Method for Determination of Water in Liquid Petroleum Products by Karl Fisher Reagent<sup>3</sup>
- D 3606 Test Method for Determination of Benzene and Toluene in Finished Motor and Aviation Gasoline by Gas Chromatography<sup>4</sup>
- D 3700 Practice for Containing Hydrocarbon Fluid Samples Using a Floating Piston Cylinder<sup>4</sup>
- D 4057 Practice for Manual Sampling of Petroleum and Petroleum  $\mbox{Products}^4$
- D 4177 Practice for Automatic Sampling of Petroleum and Petroleum Products<sup>4</sup>
- D 4307 Practice for Preparation of Liquid Blends for Use as Analytical Standards<sup>4</sup>
- D 4420 Test Method for Aromatics in Finished Gasoline by Gas Chromatography<sup>4</sup>

<sup>&</sup>lt;sup>2</sup> Annual Book of ASTM Standards, Vol 05.01.

<sup>&</sup>lt;sup>3</sup> Discontinued; see 2000 Annual Book of ASTM Standards, Vol 05.01.

<sup>&</sup>lt;sup>4</sup> Annual Book of ASTM Standards, Vol 05.02.

- D 4626 Practice for Calculation of Gas Chromatographic Response Factors<sup>4</sup>
- D 4815 Test Method for Determination of MTBE, ETBE, TAME, DIPE, *tertiary*-Amyl Alcohol and  $C_1$  to  $C_4$  Alcohols in Gasoline by Gas Chromatography<sup>4</sup>
- D 5580 Test Method for Determination of Benzene, Toluene, Ethylbenzene, p/m-Xylene, o-Xylene,  $C_9$  and Heavier Aromatics and Total Aromatics in Finished Gasoline by Gas Chromatography<sup>5</sup>
- D 5599 Test Method for Determination of Oxygenates in Gasoline by Gas Chromatography and Oxygen Selective Flame Ionization Detection<sup>5</sup>
- D 5623 Test Method for Sulfur Compounds in Light Petroleum Liquids by Gas Chromatography and Sulfur Selective Detection<sup>5</sup>
- E 355 Practice for Gas Chromatography Terms and Relationships<sup>6</sup>
- E 594 Practice for Testing Flame Ionization Detectors Used in Gas or Supercritical Fluid Chromatography<sup>6</sup>

E 1510 Practice for Installing Fused Silica Open Tubular Capillary Columns in Gas Chromatographs<sup>6</sup>

2.2 Other Standard:

CAN/CGSB-3.0 No. 14-3-99 Test Method for Individual Hydrocarbon Component Analysis (IHA) in Spark Ignition Engine Fuels by Gas Chromatography<sup>7</sup>

#### 3. Terminology

3.1 *Definitions*:

3.1.1 This test method makes reference to many common gas chromatographic procedures, terms, and relationships. Detailed definitions can be found in Practice E 355.

#### 4. Summary of Test Method

4.1 Representative samples of the petroleum liquid are introduced into a gas chromatograph equipped with an open tubular (capillary) column coated with specified stationary phase(s). Helium carrier gas transports the vaporized sample through the column in which it is partitioned into individual components, which are sensed with a flame ionization detector as they elute from the end of the column. The detector signal is recorded digitally by way of an integrator or integrating computer. Each eluting component is identified by comparing its retention time to those established by analyzing reference standards or samples under identical conditions. The concentration of each component in mass % is determined by normalization of the peak areas after correction of selected components with detector response factors. In Procedures A and B, the unknown components are reported individually as well as a summary total.

#### 5. Significance and Use

5.1 Knowledge of the individual component composition (speciation) of gasoline fuels and blending stocks is useful for

refinery quality control and product specification. Process control and product specification compliance for many individual hydrocarbons may be determined through the use of this test method.

#### PROCEDURE A – DETAILED HYDROCARBON ANALYSIS

#### 6. Apparatus

6.1 Gas Chromatograph— Instrumentation capable of column oven temperature programming, from subambient (5°C) to at least 200°C, in 0.1°C/min or less rate increments, is required. Multi-step column oven temperature programming is required, consisting of an initial hold time, an initial temperature program followed by an isothermal temperature hold and another programmed temperature rise. A heated flash vaporizing injector designed to provide a linear sample split injection (that is, 200:1) is required for proper sample introduction. The associated carrier gas controls must be of sufficient precision to provide reproducible column flows and split ratios in order to maintain analytical integrity. A hydrogen flame ionization detector, with associated gas controls and electronics, designed for optimum response with open tubular columns, shall conform to the specifications as described in Practice E 594, as well as having an operating temperature range of up to at least 250°C.

6.2 Sample Introduction—Manual or automatic liquid sample injection to the splitting injector may be employed. Micro-syringes, auto-syringe samplers, or valves capable of 0.1 to 0.5  $\mu$ L injections are suitable. It should be noted that some syringes and improper injection techniques as well as inadequate splitter design could result in sample fractionation. This must be determined in accordance with Section 10.

6.3 *Electronic Integrator*—Any electronic integration device used for quantitating these analyses shall meet or exceed these minimum requirements:

6.3.1 Capacity to handle 400 or more peaks each analysis. 6.3.2 Normalized area percent calculation with response factors.

6.3.3 Noise and spike rejection.

6.3.4 Accurate area determination of fast (1 to 2 s) peaks (10 Hz or greater sampling rate).

6.3.5 Maintain peak detection sensitivity for narrow and broad peaks.

6.3.6 Positive and negative sloping baseline correction.

6.3.7 Perpendicular drop and tangent skimming as needed.6.3.8 Display of baseline used to ensure correct peak area

determination. 6.4 *Open Tubular Column*—The column used for this test method consists of a primary (100 m) analytical column and a precolumn. The ability to provide the required component separations is dependent on the precise control of the column selectivity, which is typically slightly more than that exhibited by current commercially available columns. Some older columns, and columns that have a sample residue from repeated use without conditioning, may exhibit the required selectivity. Until adequate columns are commercially available, the currently used dimethylpolysiloxane columns can be modified or *tuned* to meet the method column specifications. See Section

<sup>&</sup>lt;sup>5</sup> Annual Book of ASTM Standards, Vol 05.03.

<sup>&</sup>lt;sup>6</sup> Annual Book of ASTM Standards, Vol 14.02.

<sup>&</sup>lt;sup>7</sup> Available from Canadian General Standards Board (CGSB), Ottawa, Canada K1A 1G6, Methods of Testing Petroleum and Associated Products.

10 for a description of the column specifications and Annex A1 for a description of the column modification procedure.

6.4.1 The primary gas chromatographic column used for this test method will meet the following specifications.

Column Specifications: Material

Material	fus
Ed silica Length	
0 metres Internal diameter	10
5 millimetre Liquid phase	0.2
Methylpolysiloxane Film thickness	di
	0.5
0 micrometre Theoretical plates, n, pentane at 35°C 400 000 to 500 000	~
Retention Factor, k, pentane at 35°C	
5 to 0.50 Resolution, R, <i>t</i> -butanol and 2-methylbutene-2 at 35°C	0.4
	3.2
5 to 5.25 Peak Symmetry, <i>t</i> -butanol at 35°C 1.0 to < 5.0	>
1.0 10 < 0.0	

6.4.2 *Precolumn*—A variable length (1 to 4 metres) of 5 % phenyl methyl silicone fused silica open tubular column (0.25 mm inside diameter) is added to the front (injector) end of the 100 m column, as described in Annex A1.

#### 7. Reagents and Materials

7.1 *Carrier Gas*—Helium, 99.999 % pure. (Warning—Helium, air, nitrogen, compressed gas under high pressure.)

7.2 Oxidant—Air, 99.999 % pure. (Warning—see 7.1).

7.3 Detector Makeup Gas—Nitrogen, 99.999 % pure. (Warning—see 7.1).

7.4 *Fuel Gas*—Hydrogen, 99.999 % pure. (Warning— Hydrogen, flammable gas under high pressure.)

7.5 Reference Standards:

7.5.1 *Purity of Reagents*—Reagent grade chemicals shall be used in all tests. Unless otherwise indicated, it is intended that all reagents conform to the specifications of the Committee on Analytical Reagents of the American Chemical Society<sup>8</sup> where such specifications are available. Other grades may be used, provided it is first ascertained that the reagent is of sufficiently high purity to permit its use without lessening the accuracy of the determination.

7.5.2 *Methanol*—(Warning—These materials are flammable and may be harmful or fatal, if ingested or inhaled.)

7.5.3 *Ethanol*—Only absolute ethanol of 99.5 minimum % meets the requirements of this test method. (**Warning**—see 7.5.2).

7.5.4 Hydrocarbon and Other Component References-

Individual and mixed component reference materials are commercially available and may be used to establish qualitative and quantitative calibration. (**Warning**—see 7.5.2).

7.5.5 System and Column Evaluation Mixture—A quantitatively prepared mixture, complying with Practice D 4307, of individual hydrocarbons and oxygenates of interest is used for system and column evaluation. (**Warning**—7.5.2). Fig. 1 is a chromatogram of the recommended mixture in Table 1.

#### 8. Sampling

8.1 Hydrocarbon liquids with Reid vapor pressures of 110 kPa (16 psi) or less may be sampled either into a floating piston cylinder or into an open container (Test Methods D 4057 and D 4177). If the sample as received does not meet the upper boiling range requirements of 1.1.1, it may be necessary to extend the analysis time and raise the upper column temperature of this test method to ensure complete elution of higher boiling range sample material from the column.

8.1.1 *Piston Cylinder Sampling*—Refer to Practice D 3700 for instructions on transferring a representative sample of a hydrocarbon fluid from a source into a floating piston cylinder. Add inert gas to the ballast side of the floating piston cylinder to achieve a pressure of 350 kPa (45 psi) above the vapor pressure of the sample.

8.1.2 *Open Container Sampling*—Refer to Practice D 4057 for instructions on manual sampling from bulk storage into open containers. Stopper the container immediately after taking a sample.

8.2 Preserve the sample by cooling to approximately 4°C and maintaining that temperature prior to analysis.

8.3 Transfer an aliquot of the cooled sample to a pre-cooled septum vial and seal immediately.

8.4 Obtain the test specimen for analysis directly from the sealed septum vial, for either manual or automatic injection.

#### 9. Preparation of Apparatus

9.1 Install the 100m column and, if required, a precolumn in accordance with the manufacturer's or supplier's instructions and Annex A1. See Practice E 1510 for recommended installation procedures.

9.2 Determine the required length of the precolumn in accordance with Annex A1. Adjust the operating conditions of the gas chromatograph to those listed in Table 2 or as determined by Section 12 and Annex A1.

9.3 During setup and when not performing analyses it is advisable to turn off the cryogenic operation and set the column oven temperature at 35°C. Attach the column outlet to the flame ionization detector inlet and check for leaks throughout the system. If leaks are found, tighten or replace fittings before proceeding.

9.4 Confirm or adjust, or both, the column carrier gas flow rate by making injections of methane or natural gas. *The methane retention time shall be* 7.00  $\pm$  0.02 *min with the column oven temperature at* 35°C, which results in an average linear velocity of 24 cm/s, as determined using Eq 1. This will result in a methane retention time of 6.53 min at 5°C. Raising or lowering the carrier gas pressure to the injector makes flow rate adjustment. A starting point of 277 kPa (40 psig) helium

<sup>&</sup>lt;sup>8</sup> Reagent Chemicals, American Chemical Society Specifications, American Chemical Society, Washington, DC. For suggestions on the testing of reagents not listed by the American Chemical Society, see Analar Standards for Laboratory Chemicals, BDH Ltd., Poole, Dorset, U.K., and the United States Pharmacopeia and National Formulary, U.S. Pharmaceutical Convention, Inc. (USPC), Rockville, MD.

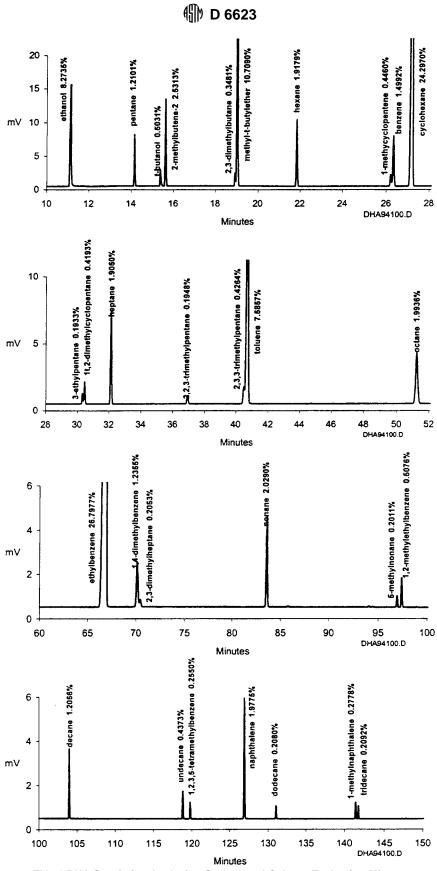


FIG. 1 DHA Speciation Analysis - System and Column Evaluation Mixture

TABLE 1 System and Column Evaluation Mixture (mass%)

,		•	,
Ethanol	8.00 %	<i>N</i> -octane	2.00 %
<i>N</i> -pentane	2.00 %	ethylbenzene	25.00 %
t-butanol	0.50 %	p-xylene	1.00 %
2-methylbutene-2	2.50 %	2,3-dimethylheptane	0.20 %
2,3-dimethylbutane	0.50 %	<i>N</i> -nonane	2.00 %
methyl-t-butyl ether	10.00 %	5-methylnonane	0.20 %
N-hexane	2.00 %	1-methyl-2-ethylbenzene	0.50 %
1-methylcyclopentene	0.50 %	<i>N</i> -decane	1.00 %
benzene	1.00 %	<i>N</i> -undecane	0.50 %
cyclohexane	28.90 %	1,2,3,5-tetramethylbenzene	0.25 %
3-ethylpentane	0.20 %	naphthalene	0.50 %
1,2t-dimethylcyclopentane	0.50 %	<i>N</i> -dodecane	0.25 %
N-heptane	2.00 %	1-methylnaphthalene	0.25 %
2,3,3-trimethylpentane	0.50 %	<i>N</i> -tridecane	0.25 %
toluene	7.00 %		

**TABLE 2 Gas Chromatograph Operating Conditions** 

Column	Temperature Program
Initial temperature	5°C
Initial time	10 min
First program rate	5.0°/min
First hold temperature	50°C
First hold time	to the elution of ethylbenzene ( $\sim$ 50 min.)
Second program rate	1.5°/min
Final temperature	200°C
Final hold time	5 min
	Injector
Temperature	250°C
Split ratio	150:1
Sample size	0.1-0.2 μL
	Detector
Туре	flame ionization
Temperature	250°C
<sup>A</sup> Fuel gas	hydrogen at 30 mL/min
Oxidant	air at 300 mL/min
Make-up gas, where required	nitrogen at 20 mL/min
	Carrier Gas
Туре	helium
Pressure	$\sim$ 277 kPa (40 psig)
Average linear velocity	24 cm/s at 35°C

<sup>A</sup> Use manufacturer's recommended detector gas flows or:

pressure is recommended, although columns requiring as high as 332 kPa (48 psig) helium have been encountered.

average linear gas velocity:  $u_{ave}$  (cm/s) = column length (cm)/ $t_{M(s)}$ (1)

9.5 After final adjustment of the carrier gas flow rate, note the carrier gas inlet pressure. Measure and, if necessary, readjust the injector split flow rate to give the specified or desired split ratio. Calculate the column outlet flow rate using 9.5.1 and the split ratio using 9.5.2.

9.5.1 Column Carrier Gas Flow Rate (at outlet):

#### where:

- = (head pressure (psig) + ambient pressure)/ambient Р pressure,
- = compressibility factor =  $3/2((P^2 1)/(P^3 1))$ , j
- *u*<sub>o</sub>
- =  $u_{ave}$  j = column outlet velocity, =  $pi(r)^2$  = column cross-sectional area (cm 2),  $A_{\rm c}$

where:

= column internal radius (cm), and r flow rate (cm<sup>3</sup>/min) =  $u_0 \times A_c \times 60$ .

9.5.2 Injection Split Ratio—(split flow rate + column flow rate)/column flow rate (Section 7).

9.5.3 *Example*—Using a 100 m  $\times$  0.25 mm capillary column:

where:		
<i>u</i> <sub>ave</sub>	= $100 \times 100/6.98 \times 60 = 23.88$ cm/s,	
Р	= 40 psig + 12.0/12.0 = 4.33,	
j	= 3/2((18.778-1)/(81.370-1)) = 0.33,	
u <sub>o</sub>	= 23.88/0.33 = 71.96 cm/s,	
$A_c$	$= pi(0.025/2)^2 = 4.9 \times 10^{-4} cm^2$ ,	
flow rate	= $71.96 \times 4.9 \times 10^{-4} \times 60 = 2.12 \text{ cm}^3/\text{min.}$ , and	ł
split ratio	= (192 + 2.12)/2.12 = 91.6:1.	

9.6 Make a blank analysis (no sample injection) run to ensure proper instrument operation and further condition the column and instrumentation. If stray peaks or a rising baseline signal is observed, the column oven shall be kept at the upper temperature until the baseline becomes steady and returns to within approximately 5 % of the starting temperature detector signal.

9.7 After any extended conditioning period, or if the instrument has been shut down, it is advisable to repeat 9.4, 9.5, and 9.6 to ensure proper carrier gas flows are being used and the column is clean.

#### **10. Split Injection Linearity**

10.1 Splitting injector linearity must be established to determine proper quantitative parameters and limits. The split ratio used is dependent upon the split linearity characteristics of the particular injector and the sample retention factor of the column. The retention factor of a particular column for a sample component is proportional to the amount of liquid phase (loading or film thickness) and the ratio of the column temperature to the component boiling point (vapor pressure). Overloading of the column may cause loss of resolution for some components and, since overloaded peaks are skewed, variance in retention times. This can lead to erroneous component identification. During column evaluations and split linearity studies, be aware of any peaks that may appear front skewed, indicating column overload. Note the component size and avoid conditions leading to this problem during actual analyses.

10.2 Set the injector temperature and split ratio to the values in Fig. 2 and for each set of conditions inject the listed quantities of the System and Column Evaluation Mixture (see 7.5.5), using the operating conditions listed in Table 2 or as determined in Section 12.

10.3 Compare the calculated concentrations to the known standard concentrations after calculating the corrected area normalization using the response factors from 13.2.

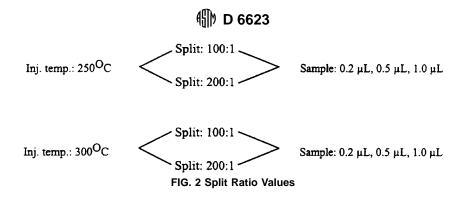
% relative error = 100

× (concentration determined – concentration known)/concentration known (2)

10.4 Report and use only those combinations of conditions from 10.2 that result in 3 % or less relative error. This is the splitter linearity range.

#### **11.** Column Evaluation

11.1 In order to establish that a column will perform as required, the following specifications shall be determined for



new column acceptability and are useful for periodic evaluation of column deterioration. These specification determinations can be made with or without a precolumn, since the precolumn will have little effect on their values. See Annex A1, Figure A1.1, for examples of these determinations. After performing the steps in Sections 9 and 10, analyze the column performance mixture (7.5.5) at  $35^{\circ}$ C isothermal, at least through heptane. The remainder of the analysis may be ignored, but the remaining components must be eluted from the column prior to performing another analysis. Setting the column temperature to 220°C for an additional 20 min will be sufficient.

11.2 Calculate the retention factor (k) for pentane at 35°C:

$$k = (t_R - t_M)/t_M \tag{3}$$

where:

 $t_M$  = gas holdup time (methane), and

 $t_R$  = retention time for pentane, min.

The retention factor must be between 0.45 and 0.50 for proper application of this test method.

11.3 Calculate the column efficiency using the pentane peak:

$$n = 5.545 \left( t_R / w_{\frac{1}{2}h}^1 \right)^2 \tag{4}$$

where:

n = column efficiency (theoretical plates),

 $t_R$  = retention time of pentane, and

 $W^{1/2h} =$  peak width at half height.

The column efficiency must be at least 400 000 plates for proper application of this test method.

11.4 The selectivity of apparently identical columns toward hydrocarbons may vary regarding oxygenated compounds, either due to extraneous materials in the liquid phase, or due to activity of the column wall surface. The addition of a precolumn has little, if any, affect on the selectivity toward oxygenates (see Annex A1, Fig. A1.4). The relative resolution of oxygenates is inherent to the quality of the primary 100 m column, and is specified by the resolution of t-butanol from 2-methylbutene-2 at 35°C. Calculate the resolution:

$$R = 2(t_{R2-M-Butene-2} - t_{R_{TBA}})/1.699(w_{\underline{2}h_{2-M-Butene-2}}^{1} + w_{\underline{2}h_{TBA}}^{1})$$
(5)

The resolution for this pair at  $35^{\circ}$ C must be between 3.25 and 5.25.

11.5 Extraneous column effects or instrumental effects, such as an active injector liner, may cause adsorption of oxygenated compounds commonly seen and referred to as *tailing*, and may increase their retention. If this effect is caused by instrumental activity the problem should be corrected. If the column is

inherently active, a new column should be obtained. A measure of the tailing can be made and specified by applying a *skewness* calculation, which determines a ratio of the distances from the peak apex perpendicular to the front and back of the peak at 5 % of the peak height. See Annex A1, Fig. A1.3 for an example of this calculation.

skewness = 
$$B/A$$
 (6)

This test shall be made using the *t*-butanol peak (0.5 %) in the analysis of the column performance mixture (7.5.5) at 35°C isothermal. The skewness ratio must be greater than 1.0 and not more than 5.0.

#### 12. Optimization of Instrument Operating Conditions

12.1 The column temperature programming profile is dependent upon the individual column characteristics. Table 2 lists the programming profile determined for a 100 m methyl silicone column with a precolumn as determined in Annex A1. The profile is determined by establishing satisfactory separations for the sets of sample components listed in 12.3. It is not practical to expect complete separation of all components, so the optimum for each column may contain some compromises, also dependent upon any particular other separations deemed important.

12.2 The use of retention indices to numerically express the relative location of components among themselves and to surrounding normal paraffins is a convenient convention. The indices are also useful in providing a system of component identification with complex analyses such as this. There are several schemes for calculating retention indices, the first of which is the Kovats method, developed to express the logarithmic relationship of retention times of a homologous series of compounds when chromatographed isothermally. While this test method is not an isothermal column temperature procedure, it does contain isothermal steps and the longer temperature program step is a slow rate. The use of the Kovats indices provides a closer relationship to previous work in this field than using the linear index format.

12.2.1 The formula for the calculation of Kovats retention indices is:

$$RI_i = 100 \times (n + (\log(t_i) - \log(t_n))/(\log(t_{n+1}) - \log(t_n)))$$
(7)

where:

RI = retention index,

n = carbon number of N -paraffin,

 $t_i$  = retention time of component,

 $t_n$  = retention time of preceding *N*-paraffin, and

 $t_{n+1}$  = retention time of next *N*-paraffin.

12.3 The following examples show the key or critical

separations required for this analysis. Typical retention indices are given, and a description of the effect of instrumental conditions on the separation is provided.

12.3.1 *i-butane/methanol and ethanol/3-methyl-butene-1*— The initial starting temperature of 5°C is dictated by these separations. A lower starting temperature is not necessary and a higher temperature would effect the next set. The retention indices should be about 380 for methanol and 456.5 for ethanol. See Fig. 3.

12.3.2 *i-propanol/2-methylbutene-1* and *t-butanol/2-methylbutene-2*—*i*-propanol will appear resolved between pentene-1 and 2-methyl-butene-1, *t*-butanol will appear resolved between c-pentene-2 and 2-methylbutene-2. See Fig. 4.

12.3.2.1 Higher temperatures will move the alcohols into the peaks ahead of them. At  $35^{\circ}$ C the alcohols will be located ahead of the pentene-1 and *c*-pentene-2, respectively.

12.3.3 2,3-dimethylbutane/methyl-t-butylether—This separation is critical and the 5°C hold for 10 min determines its success. The retention indices should be about 569.5, 571.5, and 574.0 for 2,3-dimethylbutane, MTBE, and 2-methylpentane, respectively. If the MTBE is too close to the 2,3-DMC<sub>4</sub>, use a 9 min initial hold. If too close to the 2-MC<sub>5</sub>, use an 11 min hold. See Fig. 5.

12.3.4 *1-methylcyclopentene/benzene*—This is a key separation that is used to specify the column selectivity. Changing column temperature produces only slight differences in this resolution. See Fig. 6.

12.3.4.1 The 50°C column temperature is held isothermal until the elution of ethylbenzene. This is variable due to slight differences in the column retention factor.

12.3.5 2,3,3-trimethylpentane/toluene—This is a key separation that is used to specify the column selectivity. Column temperature has very little effect on this resolution, which is controlled by the column selectivity for aromatics. See Fig. 7.

12.3.6 *p-xylene/2,3-dimethylheptane*—This is a key separation which limits the maximum length of the precolumn. If the column selectivity is too great the aromatics are retained and this separation is not achieved. If this resolution is excessive and the separation in 12.3.5 is insufficient, the precolumn should be lengthened slightly. Lowering the 50°C hold temperature to 48°C will increase this separation. See Fig. 8.

12.3.7 *I17* (*unknown*)/*1*,2-*methylethylbenzene*—The unknown isoparaffin (I17) appears to be a component of alkylate and must be resolved from the aromatic. If the resolution is incomplete, the final column temperature program rate of

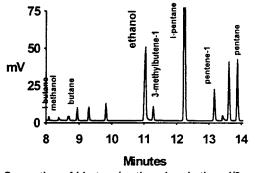
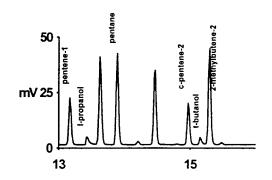


FIG. 3 Separation of i-butane/methanol and ethanol/3-methylbutene-1



Minutes FIG. 4 Separation of i-propanol/2-methylbutene-1 and t-butanol/ 2-methylbutene-2

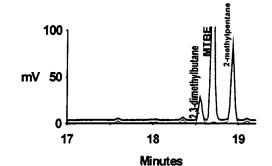


FIG. 5 Separation Between 2,3-dimethylbutane and methyl-tbutylether

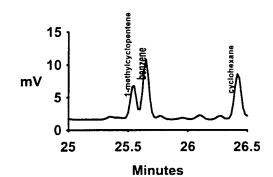


FIG. 6 Separation Between 1-methylcyclopentene and benzene

 $1.5^{\circ}$ /min. is adjusted to provide sufficient separation. Increase the rate in  $0.1^{\circ}$ /min. increments to increase the resolution. This rate is also dictated by the separation requirements in 12.3.8. The proper rate will provide for both separations. See Fig. 9.

12.3.8 *1-methylnaphthalene/tridecane*—The recommended final column temperature program rate of  $1.5^{\circ}$ /min. should also provide this separation. If the 1-MeNaph/*N*-C <sub>13</sub> resolution is incomplete, this rate may be adjusted to provide sufficient separation. Lower the rate in  $0.1^{\circ}$ /min. increments to increase the resolution. See Fig. 10.

#### 13. Calibration

13.1 *Qualitative*—Determine the retention times of components by analyzing known reference mixtures or samples under identical conditions. Calculate retention indices from these data using 12.2. Table A1.1 provides a listing of typical values for this test method.

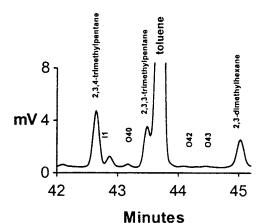


FIG. 7 Separation Between 2, 3, 3-trimethylpentane and toluene

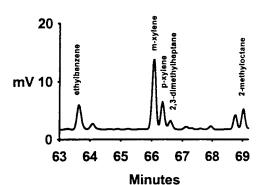
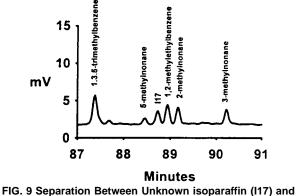


FIG. 8 Separation Between p-xylene and 2,3-dimethylheptane



1,2-methylethylbenzene

13.2 *Quantitative*, *Hydrocarbons*—Use theoretical response factors for correction of the detector response of hydrocarbons determined by this test method, unless response factors have been determined experimentally. The response of an FID to hydrocarbons is determined by the ratio of the molecular weight of the carbon in the analyte to the total molecular weight of the analyte. If experimentally determined response factors are to be used they must be determined using known purity individual standards and calculated using Practice D 4626. The response factors, as listed in Table 3, are relative to that calculated for heptane. Calculations are based on the following equation:

15

10

5

m٧

Carbon	Saturated	Unsaturated	Saturated	Unsaturated	
Number	Aromatics Paraffins	Paraffins	Naphthenes	Naphthenes	
1	1.1207	-	-	-	-
2	1.0503	-	-	-	-
3	1.0268	0.9799	-	-	-
4	1.0151	0.9799	-	-	-
5	1.0080	0.9799	0.9799	0.9517	-
6	1.0034	0.9799	0.9799	0.9564	0.9095
7	<u>1.0000</u>	0.9799	0.9799	0.9598	0.9195
8	0.9975	0.9799	0.9799	0.9623	0.9271
9	0.9955	0.9799	0.9799	0.9642	0.9329
10	0.9940	0.9799	0.9799	0.9658	0.9376
11	0.9927	0.9799	0.9799	0.9671	0.9415
12	0.9916	0.9799	0.9799	0.9681	0.9447
13	0.9907	0.9799	0.9799	0.9690	0.9474
14	0.9899	0.9799	0.9799	0.9698	0.9497
15	0.9893	0.9799	0.9799	0.9705	0.9517

methyinaphthalene

129 129

where:

 $F_i$ 

 $C_{aw}$ 

 $C_n$ 

- = relative response factor for a hydrocarbon type group of a particular carbon number,
  - atomic weight of carbon, 12.011,
- number of carbon molecules in the group, =
- $H_{aw}$ = atomic weight of hydrogen, 1.008,
  - = number of hydrogen molecules in the group,
- $H_n$ 0.83905 = the correction factor with heptane as unity (1.0000), and
- 0.7487 = used with methane as unity.

13.3 Quantitative, Oxygenates-Determine response factors for methanol, ethanol, and other oxygenated compounds experimentally. The principles in Practice D 4626 should be applied when determining these response factors. The response of the flame ionization detector for oxygenated compounds is not directly (theoretically) related to mass concentration. A study has indicated that the FID response is linear for the conditions of this test method (see Fig. 11). Each individual apparatus must be calibrated using gravimetrically prepared standards, covering the sample concentration ranges expected and the scope of this method. Standards used must comply with the requirements in Section 7. Fig. 11 and Fig. 12 presents calibration data for six oxygenates as determined in a preliminary cooperative study report for calibration of this test method. Precision data will be prepared when more data becomes available.

#### 14. Sample Analysis Procedure

14.1 Adjust the instrument operating variables to the values

$$F_i = ((((C_{aw} \times C_n) + (H_{aw} \times H_n))/C_n) \times 0.83905)/C_{aw}$$
(8)

# 働 D 6623

Oxygenates	Relative	Response	Factors
------------	----------	----------	---------

	Lab1	Lab 2	Lab 3	Lab4	Ave.	Std. Dev	%SD	Auto/Oil RRF
Methanol	3.0760	3.0477	2.9779	2.9230	3.0062	0.0691	2.30	3.0965
Ethanol	2,1888	2.0797	2.1755	2.0640	2.1270	0.0642	3.02	2.0953
t-Butanol	1.2975	1.3189	1.3312	1.2989	1.3116	0.0163	1.24	1.3368
MTBE	1.5279	1.5590	1.4860	1.5024	1.5188	0.0318	2.09	1.5016
ETBE	1.3848	1.3720	1.3804	1.3720	1.3773	0.0064	0.46	1.4032
TAME	1.3383	1.2993	1.3598	1.3340	1.3329	0.0250	1.88	1.3775

DHA Method Oxygenate Linearity Cooperative Study - peak area Laboratory 4

0-1				Laboratory	•		Aux DE	RRF
Spi MeOH	0.0100	1.0100	5.0500	10.0200	20.0100	29.8300	Ave. RF	ROPOT
MEUH	+				717.4781			
	0.4037	34.7643	174.8952	340.9069	717.1507	1046.1427 980.1586		
	0.3599	33.8017 34.2830	179.9043	353.4067	717.3144	1013.1498		
ave. RF	0.3818		0.0285	0.0289	0.0279	0.0294	0.0288	2.9
R.F	0.0202	0.0295	0.0205	0.0209	0.0278	0.0234	0.0200	2.3
EIOH	0.0100	1,0000	5.0000	10.1000	20.1500	30.1800		
	0.2883	50.5190	237,7223	495.9717	957.7868	1526.2755		
	0.4095	46.7438	242.3003	500.4514	1007.0434	1537.3776		
ave.	0.3489	48.6314	240.0113	498.2116	987.4161	1531.8265		
RF	0.0287	0.0206	0.0208	0.0203	0.0204	0.0197	0.0204	2.0
TBA	0.0099	0.9640	4.9692	9.9583	19.8768	29.7953		
	1.0363	77.5423	408.5969	757.2307	1546.4197	2241.0530		
	1.1869	72.7672	392.8649	775.5192	1550.7498	2346.4085		
ave	1.1116	75.1548	400.7309	766.3749	1548.5847	2293.7307		
RF	0.0089	0.0128	0.0124	0.0130	0.0128	0.0130	0.0128	1.2
MTBE	0.0100	0.9992	5.0362	9.9724	20.0248	30.0471		
	0.7645	66.0865	345,4606	713.3773	1332.2069	2041.1591		
	0.5890	65.8994	325.8215	679.7792	1348.4042	2052.4822		
~~	0.6767	65.9929	335.6411	696.5783	1340.3055	2046.8206		
RF	0.0148	0.0151	0.0150	0.0143	0.0149	0.0147	0.0148	1.5
N	0.0140	0.0131	0.0130	0.0140	0.0748	0.0147	0.0140}	1.0
ETBE	0.0099	0.9851	4.9255	9.8707	19.6724	29.5727		
	0.4527	69.3251	374.3939	732.8740	1537.9746	2144.9023		
	0.6242	72.7316	374.7065	695.3345	1462.4055	2173.4412		
ave.	0.5384	71.0283	374.5502	714.1042	1500.1901	2159.1718		
RF	0.0183	0.0139	0.0132	0.0138	0.0131	0.0137	0.0135	1.3
TAME	0.0100	0.9997	4.9788	9.8883	40.4500	29.7144		
				9,00031	19.1530	23,1144		
						2346 1907		
	0.3702	75.3456	363.7452	762.9970	1488.8526	2346.1907 2230.3657		
ave.	0.3702	75.3456 75.1503	363.7452 380.0280	762.9970 763.6254	1488.8626 1420.3514	2230.3657		
	0.3702	75.3456	363.7452	762.9970	1488.8526		0.0132	1.3
ave.	0.3702 0.0072 0.1887	75.3456 75.1503 75.2480	363.7452 380.0280 371.8866	762.9970 763.6254 763.3112	1488.8526 1420.3514 1454.6070	2230.3657 2288.2782	0.0132	1.3
ave. RF	0.3702 0.0072 0.1887 0.0530	75.3456 75.1503 75.2480 0.0133	363.7452 380.0280 371.8866 0.0134	762.9970 763.6254 763.3112 0.0130	1488.8528 1420.3514 1454.6070 0.0132	2230.3657 2258.2782 0.0130	0.0132	1.3
ave.	0.3702 0.0072 0.1887 0.0530 8.5050	75.3456 75.1503 75.2480 0.0133 8.4750	363.7452 380.0280 371.8866 0.0134 8.4400	762.9970 763.6254 763.3112 0.0130 8.4525	1488.8626 1420.3514 1454.6070 0.0132 8.4525	2230.3657 2288.2782 0.0130 8.6950	0.0132	1.3
ave. RF	0.3702 0.0072 0.1887 0.0530 8.5050 890.3457	75.3456 75.1503 75.2480 0.0133 8.4750 843.5383	363.7452 380.0280 371.8866 0.0134 8.4400 836.5459	762.9970 763.6254 763.3112 0.0130 8.4525 803.1739	1488.8526 1420.3514 1454.6070 0.0132 8.4525 843.6532	2230.3657 2258.2782 0.0130	0.0132	1.3
ave. RF	0.3702 0.0072 0.1887 0.0530 8.5050 890.3467 847.7681	75.3456 75.1503 75.2480 0.0133 8.4750 843.5383 854.2333	363.7452 380.0280 371.8866 0.0134 8.4400 836.5459 640.8679	762.9970 763.6254 763.3112 0.0130 8.4525 803.1739 834.8488	1488.8626 1420.3514 1454.6070 0.0132 8.4525 843.6532 841.6083	2230.3657 2288.2782 0.0130 8.6950 847.7344 802.3011	0.0132	1.3
ave RF C6	0.3702 0.0072 0.1887 0.0530 8.5050 890.3457	75.3456 75.1503 75.2480 0.0133 8.4750 843.5383	363.7452 380.0280 371.8866 0.0134 8.4400 836.5459	762.9970 763.6254 763.3112 0.0130 8.4525 803.1739	1488.8526 1420.3514 1454.6070 0.0132 8.4525 843.6532	2230.3657 2288.2782 0.0130 8.6950 847.7344	0.0132	
ave RF C6 ave RF	0.3702 0.0072 0.1887 0.0530 8.5050 880.3467 847.7681 849.0574 0.0098	75.3456 75.1503 75.2480 0.0133 84.4750 843.5383 854.2333 854.2333 848.8858 0.0100	363.7452 380.0280 371.8866 0.0134 836.5459 840.8679 838.7089 0.0101	762.9970 763.6254 763.3112 0.0130 8.4525 803.1739 834.6488 819.0113 0.0103	1488.8526 1420.3514 1454.6070 0.0132 8.4525 843.6532 841.6083 842.6307 0.0100	2230.3657 2288.2782 0.0130 8.6950 847.7344 802.3011 825.0177 0.0105		
ave RF C6 ave	0.3702 0.0072 0.1887 0.0530 8503467 847,7681 869.0574 0.0098 8,5050	75.3456 75 1503 75.2480 0.0133 8.4750 843.5383 854.2333 848.8858 0.0100 8.4750	363.7452 380.0280 371.8866 0.0134 8.4400 836.5459 840.8679 838.7069 0.0101 8.4400	762.9970 763.6254 763.3112 0.0130 8.4525 803.1739 834.8488 819.0113 0.0103 8.4525	1488.8526 1420.3514 1454.6070 0.0132 8.4525 843.6532 841.6083 842.6307 0.0100 8.4525	2230.3657 2288.2782 0.0130 8.6850 847.7344 802.3011 825.0177 0.0105 8.6950		
ave RF C6 ave RF	0.3702 0.0072 0.1887 0.0630 8503467 847,7681 869.0574 0.0098 8.5050 883.5123	75.3456 75 1503 75.2480 0.0133 8.4750 843.5383 854.2333 848.8858 0.0100 8.4750 847.7425	363.7452 380.0280 371.8866 0.0134 8.4400 836.5459 840.8679 838.7089 0.0101 8.4400 868.0540	762.9970 763.6254 763.3112 0.0130 8.4525 803.1739 834.8488 819.0113 0.0103 8.4525 834.6944	1488.8526 1420.3514 1454.6070 0.0132 8.4525 843.6532 841.6083 842.6307 0.0100 8.4525 880.9965	2230.3657 2288.2782 0.0130 8.6950 847.7344 802.3011 825.0177 0.0105 8.6950 869.6032		
ave RF C6 ave RF C7	0.3702 0.0072 0.1887 0.06301 85050 890.3467 847.7681 869.0574 0.0098 8.5050 883.5123 845.4708	75.3456 75 1503 75.2480 0.0133 84.750 843.5383 854.2333 848.8858 0.0100 847.7425 858.0901	363.7452 380.0280 371.8866 0.0134 8.4400 836.5459 640.8679 638.7069 0.0101 8.84400 868.0640 868.0640	762.9970 763.8254 763.3112 0.0130 8.4525 803.1739 834.8488 819.0113 0.0103 8.4525 834.6944 871.7571	1488.8528 1420.3514 1454.6070 0.0132 8.4525 843.6532 841.6083 842.6307 0.0100 8.4525 880.9965 882.1653	2230.3657 2268.2762 0.0130 8.6950 847.7344 802.3011 825.0177 0.0105 8.6950 969.6032 834.0419		
ave RF C6 ave RF C7 ave	0.3702 0.0072 0.1887 0.0630 8.5060 880.3467 847.7681 869.0574 0.0098 8.5050 883.5123 846.4708 849.9916	75.3456 75 1503 75.2480 0.0133 843.5383 854.2333 848.8856 0.0100 8.4750 847.7426 858.0901 852.9184	363.7452 380.0280 371.8866 0.0134 8.4400 836.5459 840.8679 838.7069 0.0101 8.4400 868.0640 862.0443 865.0541	762.9970 763.6254 763.3112 0.0130 8.4525 803.1739 834.8488 819.0113 0.0103 8.4525 834.6944 871.7571 853.2258	1488.8626 1420.3514 1454.6070 0.0132 8.4525 843.6532 841.6083 842.6307 0.0100 8.4525 880.9965 882.1653 881.5806	2230.3657 2288.2782 0.0130 8.6950 847.7344 802.3011 825.0177 0.0105 8.6950 836.6032 834.0419 851.8225	0.0101	1.0
ave RF C6 ave RF C7	0.3702 0.0072 0.1887 0.06301 85050 890.3467 847.7681 869.0574 0.0098 8.5050 883.5123 845.4708	75.3456 75 1503 75.2480 0.0133 84.750 843.5383 854.2333 848.8858 0.0100 847.7425 858.0901	363.7452 380.0280 371.8866 0.0134 8.4400 836.5459 640.8679 638.7069 0.0101 8.84400 868.0640 868.0640	762.9970 763.8254 763.3112 0.0130 8.4525 803.1739 834.8488 819.0113 0.0103 8.4525 834.6944 871.7571	1488.8528 1420.3514 1454.6070 0.0132 8.4525 843.6532 841.6083 842.6307 0.0100 8.4525 880.9965 882.1653	2230.3657 2268.2762 0.0130 8.6950 847.7344 802.3011 825.0177 0.0105 8.6950 969.6032 834.0419		1.0
ave RF C6 ave RF C7 ave	0.3702 0.0072 0.1887 0.0630 8.5060 880.3467 847.7681 869.0574 0.0098 8.5050 83.5123 846.4708 849.9916	75.3456 75.1503 75.2480 0.0133 8.4750 8.4750 8.43.3383 8.48.8856 0.0100 8.4750 8.4750 8.4750 8.4750 8.4750 8.4750 8.4750 8.4750	363.7452 380.0280 371.8866 0.0134 8.4400 836.5459 840.8679 838.7069 0.0101 8.4400 868.0640 862.0443 865.0541	762.9970 763.6254 763.3112 0.0130 8.4525 803.1739 834.8488 819.0113 0.0103 8.4525 834.6944 871.7571 853.2258	1488.8626 1420.3514 1454.6070 0.0132 8.4525 841.6063 842.6307 0.0100 8.4525 880.9653 881.5809 0.0096 8.4525	2230.3457 2288.2782 0.0130 447.7344 802.3011 825.0177 0.0105 8.6850 868.6032 834.0419 851.8225 0.0102 8.6850	0.0101	1.0
ave RF C6 ave RF C7 ave RF	0.3702 0.0072 0.1887 0.0530 880.3467 849.0574 0.0098 85050 869.9916 0.0098 869.9916 0.0098	75.3456 75.1503 75.2480 0.0133 8.4750 843.5383 854.2333 848.8858 0.0100 8.4750 847.7426 848.8858 0.0100 8.47750 847.7426 855.9164 0.0099 8.4750 84.750 84.750 84.750	363,7452 380,0280 371,8866 0,0134 8,8400 836,5456 840,8675 838,7066 0,0101 8,4400 858,0640 885,0640 855,0640855,0640 855,0640 855,0640855,0640 855,0640 855,0640855,0640 855,0640855,0640 855,0640855,0640 855,0640855,0640 855,0640855,0640 855,0640855,0640 855,0640855,0640 855,0640855,0640 855,0640855,0640 855,0640855,0640 855,0640855,0640 855,0640855,0640 855,0640855,0640 855,0640855,0640 855,0640855,064085	762,9970 763,6254 763,3112 0,0130 8,4525 803,1739 834,8488 819,0113 0,0103 8,4525 834,6944 871,7571 853,2258 0,0099 8,4525 834,6944	1488.8626 1420.3514 1454.6070 0.0132 843.6532 843.6532 842.6307 0.0100 8.4525 880.9965 882.1653 881.500 0.0006 8.4525 881.500	2230.3657 2288.2782 0.0130 8.6950 647.7344 602.3011 825.0177 0.0105 8.6950 999.8032 834.0419 851.625 0.0102 854.0419 853.8650 0.0102 854.0419 853.8650 0.0102 854.0419 853.8651	0.0101	1.0
ave RF C6 ave RF C7 ave RF	0.3702 0.0072 0.1887 0.0530 8503467 847,7681 849,054 849,054 849,054 845,050 883,5123 845,4708 883,9916 0.0098 845,4708 845,4708 845,550 845,7205 839,2188	75.3456 75.1503 75.2480 0.0133 8.4750 8.4750 8.43.3383 8.48.8856 0.0100 8.4750 8.4750 8.4750 8.4750 8.4750 8.4750 8.4750 8.4750	363,7452 380,0280 371,8866 0,0134 8,4400 836,5456 840,8879 638,7086 0,0101 8,4400 865,0640 862,0443 865,0541 0,0098 8,4400 862,0443 865,0541 0,0098	762,9970 763,6254 763,6254 763,3112 0,0130 8,4525 803,1739 834,648 819,0113 834,648 819,0103 834,644 871,7571 853,6844 871,7571 853,6844 8,4525 8,4525 8,4525 8,4525 8,4525 8,4525	1488.8626 1420.3514 1454.6070 0.0132 8.4525 843.6532 841.6063 842.6537 0.0100 8.4525 880.9665 882.1653 881.5806 0.0096 8.4525 880.2831	2230,3457 2288,2782 0.0130 8,6950 8,6950 8,47,7344 802,3011 825,0177 0.0105 8,6650 909,6032 834,0419 851,6225 0.0102 8,8650 673,8851 673,8851	0.0101	1.0
ave RF C6 ave RF C7 ave RF C8 ave	0.3702 0.0072 0.1867 0.0630 85050 847.7681 859.0574 0.0098 845.7681 845.7681 845.9050 845.4708 845.4708 845.4708 845.4708 845.4708 845.4708 845.4708 845.4708 845.4708 845.4708 845.4708 845.4407	75.3456 75.1503 75.2480 0.0133 8.4750 8.4750 8.43.3383 8.48.8856 0.0100 8.4750	363,7452 380,0280 371,8866 0,0134 8,8400 836,5459 640,8670 838,7089 0,0101 8,4400 885,0541 0,0098 865,0541 0,0098 8,4400 877,1085 8,4400 877,1085	762,9970 763,6254 763,3122 0,0130 8,4525 803,1739 834,6488 819,0113 8,4525 834,6488 871,7571 853,2258 0,0099 8,4525 834,8929 8,4525 838,8929 864,2601	1488.8626 1420.3514 1454.6070 0.0132 8.4525 841.6063 842.6307 0.0100 8.4525 880.9663 881.5809 0.0096 8.4525 881.5809 0.0096 8.4525 881.5809 0.0096	2230.3457 2288.2782 0.0130 8.6950 647.7344 802.3011 825.0177 0.0105 8696.6032 834.0419 851.8225 0.0102 8.6950 834.8419 854.5747	0.0101	1.00
ave RF C6 ave RF C7 ave RF C8	0.3702 0.0072 0.1887 0.0530 8503467 847,7681 849,054 849,054 849,054 845,050 883,5123 845,4708 883,9916 0.0098 845,4708 845,4708 845,550 845,7205 839,2188	75 3456 75 1503 75 1503 75 2480 0 0133 843 5383 844 35383 844 3858 0 0100 847 7426 856 0801 852 9184 0 0009 847 5591 845 6551 855 2006	363,7452 380,0280 371,8866 0,0134 8,4400 836,5456 840,8879 638,7086 0,0101 8,4400 865,0640 862,0443 865,0541 0,0098 8,4400 862,0443 865,0541 0,0098	762,9970 763,6254 763,6254 763,3112 0,0130 8,4525 803,1739 834,648 819,0113 834,648 819,0103 834,644 871,7571 853,6844 871,7571 853,6844 8,4525 8,4525 8,4525 8,4525 8,4525 8,4525	1488.8626 1420.3514 1454.6070 0.0132 8.4525 843.6532 841.6063 842.6537 0.0100 8.4525 880.9665 882.1653 881.5806 0.0096 8.4525 880.2831	2230,3457 2288,2782 0.0130 8,6950 8,6950 8,47,7344 802,3011 825,0177 0.0105 8,6650 909,6032 834,0419 851,6225 0.0102 8,8650 673,8851 673,8851	0.0101	1.0
ave RF C6 ave RF C7 Ave RF C8 ave RF	0.3702 0.0072 0.1887 0.0530 850.3467 840.3467 840.3467 840.574 0.0098 85050 833.5123 846.4708 869.9916 0.0098 8.5050 839.2188 864.4697 0.0098	75 3456 75 1503 75 1503 75 2480 0 0133 84750 843 5383 854 2333 848 8856 0 0100 847 7426 855 0001 847 7426 855 0001 847 7426 855 0009 847 559 846 6591 855 2006 855 2006	363,7452 390,0280 371,8866 0,0134 8,4400 835,5459 840,8879 838,7089 0,0101 8,4400 865,0640 865,0640 865,0641865,0641 865,0641 865,064186	762,9970 783,6254 763,6254 763,3112 0,0130 8,4525 803,1739 804,8489 819,0113 0,0103 8,4525 834,6844 871,7571 853,2556 0,0096 84,2501 864,2501 864,2501	1488.8626 1420.3514 1454.6070 0.0132 8.4525 841.8632 841.8633 842.837 842.837 881.580 9865.882.1853 881.9965 882.1853 881.9965 882.8718 890.2831 895.4804 882.8718 0.0095	2230.3657 2288.2782 0.0130 8.6950 847.7344 802.3011 825.0175 0.0105 8.66950 989.8032 834.0419 851.6225 0.0102 8.86551 8.68551 833.8851 854.5747 864.2299 0.0101	0.0101	1.00
ave RF C6 ave RF C7 ave RF C8 ave	0.3702 0.0072 0.1867 0.0630 80.3467 847.7681 869.0574 0.0098 845.5050 869.9916 0.0098 845.4708 845.4708 845.4708 845.4708 845.4708 845.4708 845.2188 859.2188 854.4697 0.0098	75.3456 75.1503 75.2480 0.0133 8.4750 8.4750 8.43.3383 848.8856 0.0100 8.4750 8	363,7452 360,0280 371,8666 0,0134 8,4400 836,5459 640,8670 838,7089 0,0101 8,4400 865,0541 0,00568 865,0541 0,00568 8,4400 87,7085 862,0443 865,0541 0,00568 8,4400 87,7085 8,4400 8,440	762,9970 763,6254 763,3112 8,4525 803,1739 8,4525 804,6488 819,0113 0,0103 8,4545 834,6488 819,0113 0,0103 8,4525 834,6944 853,2256 0,0099 8,4525 834,8929 84,200 8,4525 834,8929 84,200 8,4525 8,525 8,5	1488.8626 1420.3514 1454.6070 0.0132 8.4525 843.6532 841.6063 842.6307 0.0100 8.4525 880.9655 881.5806 0.00965 881.5806 0.00965 842.8718 805.4804	2230,3457 2288,2782 0.0130 8,6950 647,7344 602,3011 825,0177 0.0105 86,6950 696,6032 834,0419 851,8225 0.0102 8,6950 8,6950 8,6950 0.0101 8,6950	0.0101	1.0
ave RF C6 ave RF C7 Ave RF C8 ave RF	0.3702 0.0072 0.1867 0.06530 800.3467 847.7681 869.0574 0.0098 85.5050 863.5123 846.4708 869.9916 0.0098 85.9550 889.7205 859.2185 854.4697 0.0098	75.3456 75.1503 75.2480 0.0133 8.4750	363,7452 380,0280 371,8866 0,0134 8,4400 835,5459 640,8769 835,7069 835,7069 835,7069 865,0541 0,0098 865,0541 0,0098 8,4400 877,1086 882,045 8,4400 877,1086 882,045 8,4400 877,1086 882,045 8,4400 877,1086 882,045 8,4400 8,7452 8,4400 8,440	762,9970 763,6254 763,3112 0,0130 8,4525 803,1739 834,848 819,0113 0,0103 8,4525 834,6844 871,7571 853,2258 0,0099 8,4525 838,8929 884,5765 881,5755 881,57555 881,57555 881,57555 881,	1488.8626 1420.3514 1454.6070 0.0132 843.6532 843.6532 842.6307 0.0100 8.4525 880.9865 881.5809 0.00965 881.5809 0.00966 8.4525 880.2631 885.4804 881.5404 881.5404 881.5404 883.378	2230.3457 2288.2782 0.0130 8.6950 847.7344 802.3011 825.0177 0.0105 8.6950 854.0419 851.825 0.0102 854.0419 851.825 0.0102 854.5747 864.5747 864.2200 864.5747 865.5747 864.5747 864.5747 864.5747 864.5747 865.5747 864.5747 865.5747 864.5747 865.5757 865.5757 865.5757 865.5757 865.5757 865.5757 865.5757 865.5757 865.5757 865.5757 865.5757 865.5757 865.5757 865.5757 865.5757 865.5757 875.5757 875.5757 875.5757 875.5757 875.5757 875.5757 875.5757 875.5757 875.57577 875.57577 875.57577 875.575777 875.57577777 875.5757777777777	0.0101	1.0
ave RF C6 ave RF C7 Ave RF C8 ave RF	0.3702 0.0072 0.1867 0.0630 80.3467 847.7681 869.0574 0.0098 845.5050 869.9916 0.0098 845.4708 845.4708 845.4708 845.4708 845.4708 845.4708 845.2188 859.2188 854.4697 0.0098	75.3456 75.1503 75.2480 0.0133 8.4750 8.4750 8.43.3383 848.8856 0.0100 8.4750 8	363,7452 360,0280 371,8666 0,0134 8,4400 836,5459 640,8670 838,7089 0,0101 8,4400 865,0541 0,00568 865,0541 0,00568 8,4400 87,7085 862,0443 865,0541 0,00568 8,4400 87,7085 8,4400 8,440	762,9970 763,6254 763,3112 8,4525 803,1739 8,4525 804,6488 819,0113 0,0103 8,4545 834,6488 819,0113 0,0103 8,4525 834,6944 853,2256 0,0099 8,4525 834,8929 84,200 8,4525 834,8929 84,200 8,4525 8,525 8,5	1488.8626 1420.3514 1454.6070 0.0132 8.4525 843.6532 841.6063 842.6307 0.0100 8.4525 880.9655 881.5806 0.00965 881.5806 0.00965 842.8718 805.4804 842.8718 0.0095	2230,3457 2288,2782 0.0130 8,6950 647,7344 602,3011 825,0177 0.0105 86,6950 6032 834,0419 851,8225 0.0102 8,6950 8,6950 8,6950	0.0101	1.3 1.α 1.0

FIG. 11 Determination of Oxygenate Response - DHA Speciation Analysis

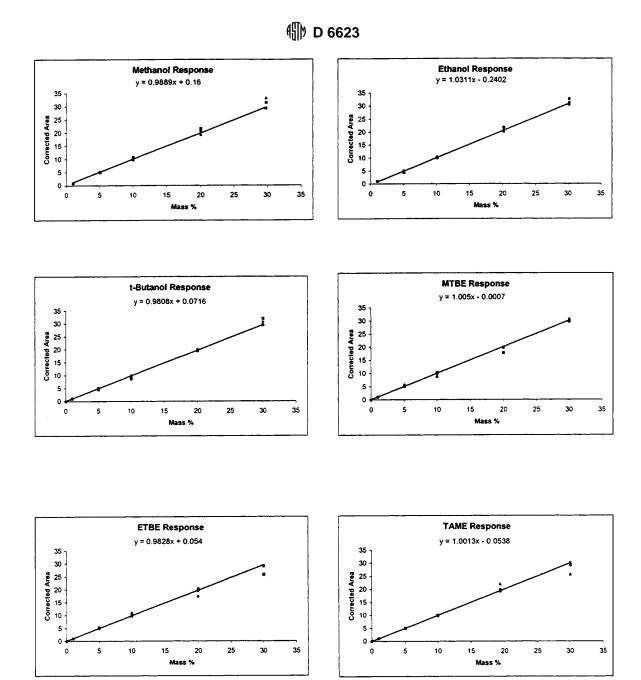


FIG. 12 Determination of Oxygenate Response for Procedure A — Speciation Analysis

specified in Table 2 or as determined in Section 12.

14.2 Set the recorder and/or integration device for accurate presentation and collection of the data.

14.3 Inject an appropriate size sample (as determined in Section 10) into the injection port and start the analysis. Obtain a chromatogram and a peak integration report.

#### 15. Calculation of Results

15.1 Identify each peak by matching retention indices (or retention times) with those for known reference standards or sample components. If a computing integrator is used, examine the chromatographic data for proper peak integration. Examine the report to ensure peaks are properly identified.

15.1.1 Proper component identification using retention indices requires the use of *windows* surrounding each retention index (RI) value in order to account for the analysis to analysis variations. The following windows have been found to provide satisfactory identification for this test method.

Indices	Window
100 - 300	± 15
300 - 400	± 2.6
400 - 500	± 1.5
500 - 885	± 0.6
885 - 900	± 0.5
> 900	± 0.6

15.2 Obtain the area for each peak. Multiply each peak area by its appropriate response factor, taken from Table 3 or determined separately with standards, to obtain corrected peak areas. Use a response factor of 1.000 for unknown peaks.

15.3 If required, determine the concentration of water in the sample using Test Method D 1744, or an equivalent method. The total concentration of any other materials not determined by this test method should also be obtained.

15.4 The corrected peak areas are normalized to 100 % or to 100 % minus the concentrations determined in 15.3. component % (m/m) = corrected peak area  $\times$  (100 - %

undetected)/total corrected peak area (100 - %)

#### 16. Expression of Results

16.1 Report the concentration of each component as mass percent, % (m/m), to the nearest 0.001 % (m/m).

16.2 These individual component data may be grouped by summing the concentration of compounds in each particular group type such as paraffin, isoparaffin, olefin, aromatic, naphthene, oxygenates, and unknowns. Commercially available software may be used to provide this function, as well as calculation of other properties of petroleum liquids. See the warning in 5.3.

#### 17. Precision and Bias <sup>9</sup>

17.1 *Repeatability*— The difference in two test results obtained by the same operator with the same apparatus in a given laboratory under constant operating conditions on test samples taken from the same laboratory sample should, in the long run, in the normal and correct operation of the test method not exceed the values given in Table 4 and Table 5 for the gasoline components.

17.2 *Reproducibility*— The difference between two single and independent measurements on test samples taken from the same bulk sample should, in the long run, in the normal and correct operation of the test method, not exceed the values given in Table 4 and Table 5 for the gasoline components.

17.3 *Bias*—No information can be presented on the bias of the procedure in Test Method D 6623 for measuring hydrocarbon concentrations because no material having an accepted reference value is available.

#### 18. Keywords

18.1 detailed hydrocarbon analysis; DHA; DHC; gas chromatography; hydrocarbons; IHA; open tubular column; oxygenates; PIANO; PONA

<sup>&</sup>lt;sup>9</sup> Supporting data describing the interlaboratory cooperative study to determine precision has been filed at ASTM headquarters and may be obtained by requesting research report RR:D02-1505.

### 🚯 D 6623

#### TABLE 4 Repeatability and Reproducibility of DHA Determinations

NOTE 1—The following is a partial list of precision data which has been prepared by statisticians of CS94 in accordance with research report RR:D02-1007, and represents their best estimate of the cooperative study data. The complete precision data set appears in Annex A1, Table A1.3. NOTE 2—For each analyte to qualify for a precision statement, it must be present in at least six samples, and detected by at least six labs, at least once.

The (repeatability standard deviation)/mean value for each analyte/sample combination must be less than or equal to 0.1 in accordance with LOQ requirements which, while not a standard, is what CS94 is recommending.

 $r_{min}$  – lower 95% confidence limit of  $r_{est}$ 

 $r_{est}$  – repeatability estimate in percent of concentration

 $r_{max}$  – upper 95% confidence limit of  $r_{est}$ 

R<sub>min</sub>, R<sub>est</sub>, R<sub>max</sub> - for reproducibility

 $C_{\text{min}}$  – lower concentration limit that  $r_{\text{est}},\,R_{\text{est}}$  is applicable

 $C_{max}$  – upper concentration limit that  $r_{est}$ ,  $R_{est}$  is applicable

Component	Ave. RI	r <sub>min</sub>	r <sub>est</sub>	r <sub>max</sub>	R <sub>min</sub>	R <sub>est</sub>	R <sub>max</sub>	C <sub>min</sub>	C <sub>max</sub>
n-butane	400.00	6.8	9.9	13.9	15.3	32.4	59.1	1.02	3.75
i-pentane	477.45	5.9	7.2	8.7	8.5	14.8	23.8	2.48	13.38
pentene-1	490.83	5.2	7.5	10.5	9.7	13.8	19	0.06	0.43
n-pentane	500.00	5.2	6.5	8.1	7.1	10.4	14.8	1.06	3.49
cyclopentane	566.84	3.8	4.9	6.2	7	10.1	14	0.07	0.59
2,3-dimethylbutane	569.24	2.9	3.2	3.5	5.1	8.5	13.1	0.7	1.91
n-hexane	600.00	2	2.4	2.9	3.6	5.1	6.9	0.33	2.52
methylcyclopentane	625.86	2.2	2.6	3.1	4.5	6.4	8.7	0.37	2.35
1-methylcyclopentene	648.71	1.9	2.7	3.7	7.9	8.7	9.6	0.17	0.82
benzene	649.92	2.6	3.6	4.8	5.5	9	13.7	0.17	1.58
cyclohexane	657.81	2.7	3.7	4.9	8.2	14.8	24.3	0.07	0.9
2-methylhexane	667.61	1.6	2.2	2.9	5.1	6.1	7.2	0.39	1.09
2,2,4-trimethylpentane	688.48	2.4	3.2	4.1	7.4	11.4	16.7	0.1	11.26
n-heptane	700.00	2.5	3.4	4.5	7.7	10.8	14.7	0.21	1.06
methylcyclohexane	717.89	2.8	3.4	4	4.1	5.9	8.2	0.11	1.2
2,3,4-trimethylpentane	746.83	2.3	3.8	6	5.8	7.8	10.3	0.08	4.26
toluene	751.77	1.9	2.7	3.8	10.8	13.5	16.5	1.99	10.34
2-methylheptane	764.14	3.5	4.9	6.6	4.8	6.1	7.5	0.15	0.63
n-octane	800.00	2.2	3.6	5.5	6.5	15.7	30.9	0.14	0.75
ethylbenzene	854.65	2.2	3.2	4.4	7.2	10.6	14.9	0.62	2.62
1,3-dimethylbenzene	864.22	2.6	3.3	4.2	9.7	12.5	15.7	1.55	6.66
3-methyloctane	880.24	5.1	8.5	13	8.7	15.5	24.9	0.07	0.29
n-nonane	900.20	3.9	6.4	9.8	8.6	10.3	12.2	0.06	0.34
n-propylbenzene	946.33	2.8	5	8.1	7.6	11.9	17.7	0.21	0.77
1,4-methylethylbenzene	956.22	3.5	5.3	7.7	5.1	7.7	11.1	0.32	1.19
1,3,5-trimethylbenzene	961.92	3.7	5.5	7.7	5.4	8.3	12.1	0.39	1.21
2-methylnonane	971.77	6.5	10.6	16.2	17.5	25.9	36.6	0.03	0.19
1,2,4-trimethylbenzene	983.40	4.2	5.7	7.5	7.8	10.6	13.9	1.19	4.32
n-decane	1000.20	7.5	9.2	11.1	12.1	17.9	25.3	0.03	0.25
1,2,3-trimethylbenzene	1006.88	3.8	5.8	8.5	7.2	8.5	10	0.28	0.96
n-undecane	1100.00	8.6	13.9	21	24.4	40	61.2	0.03	0.18
1,2,3,5-tetramethylbenzene	1108.79	6.4	7.8	9.3	10.2	13.9	18.3	0.21	0.51
naphthalene	1168.01	6.1	8.5	11.3	12.9	16.9	21.5	0.13	0.4
n-dodecane	1200.00	12.2	16.7	22.1	20.2	32.9	50	0.01	0.11
2-methylnaphthalene	1282.57	7.6	11.1	15.4	17.5	22.3	28	0.05	0.5

## (III) D 6623

#### TABLE 5 Repeatability and Reproducibility of DHA Determinations

NOTE 1-The following data has been prepared by statisticians of CS94 in accordance with RR:D02-1007, and represents their best estimate of the cooperative study data. Not all of the data qualified for this evaluation since:

(a) For each analyte to qualify for a precision statement, it must be present in at least six samples, and detected by at least six labs, at least once. (b) The (repeatability standard deviation)/mean value for each analyte/sample combination must be less than or equal to 0.1, in accordance with LOQ requirements which, while not a standard, is what CS94 is recommending.

- $r_{min}$  lower 95% confidence limit of  $r_{est}$
- $r_{est}$  repeatability estimate in percent of concentration
- $r_{max}$  upper 95% confidence limit of  $r_{est}$
- $R_{min}$ ,  $R_{est}$ ,  $R_{max}$  for reproducibility  $C_{min}$  lower concentration limit that  $r_{est}$ ,  $R_{est}$  is applicable  $C_{max}$  upper concentration limit that  $r_{est}$ ,  $R_{est}$  is applicable

Component	Ave. RI	r <sub>min</sub>	T <sub>est</sub>	r <sub>max</sub>	R <sub>min</sub>	R <sub>eat</sub>	R <sub>max</sub>	Cmin	Cmax
i-butane	366.15	5.6	10.1	16.4	22.8	46.1	81.5	0.06	0.38
butene-1	390.72	6.4	11.1	17.6	31.2	64.5	115.8	0.01	0.14
n-butane	400.00	6.8	9.9	13.9	15.3	32.4	59.1	1.02	3.75
2,2-dimethylpropane	415.10	3.3	8.8	18.6	32.1	50.1	73.7	0.01	0.02
i-pentane	477.45	5.9	7.2	8.7	8.5	14.8	23.8	2.48	13.38
pentene-1	490.83	5.2	7.5	10.5	9.7	13.8	19.0	0.06	0.43
2-methylbutene-1	496.66	4.9	6.9	9.4	8.3	12.9	19.0	0.14	0.86
n-pentane	500.00	5.2	6.5	8.1	7.1	10.4	14.8	1.06	3.49
t-pentene-2	510.56	4.5	6.5	9.0	7.2	10.3	14.4	0.28	1.16
c-pentene-2	519.53	4.7	6.3	8.1	7.6	13.2	20.9	0.16	0.63
2-methylbutene-2	524.92	4.3	6.0	8.1	7.8	11.4	15.9	0.50	1.85
1t,3-pentadiene	527.97	6.7	14.0	25.3	17.0	25.3	35.9	0.01	0.06
2,2-dimethylbutane	540.54	3.1	4.7	6.8	6.4	9.9	14.6	0.08	2.18
cyclopentene	557.21	4.0	5.8	8.1	7.6	10.5	13.9	0.07	0.27
4-methylpentene-1	562.02	2.7	4.2	6.1	8.9	11.3	14.0	0.02	0.09
3-methylpentene-1	562.81	3.5	5.0	6.9	6.1	8.8	12.0	0.03	0.12
cyclopentane	566.84	3.8	4.9	6.2	7.0	10.1	14.0	0.07	0.59
2,3-dimethylbutane	569.24	2.9	3.2	3.5	5.1	8.5	13.1	0.70	1.91
2-methylpentane	573.70	2.5	2.9	3.4	5.1	6.6	8.4	1.06	5.80
4-methyl-t-pentene-2	575.47	6.5	8.7	11.3	18.1	28.0	41.1	0.08	0.28
3-methylpentane	585.52	2.6	2.9	3.2	4.0	5.6	7.5	0.60	2.50
2-methylpentene-1	590.19	2.3	2.7	3.2	3.8	5.4	7.4	0.11	0.45
hexene-1	591.06	3.1	4.2	5.5	5.9	8.2	10.9	0.06	0.26
n-hexane	600.00	2.0	2.4	2.9	3.6	5.1	6.9	0.33	2.52
t-hexene-3	602.83	1.9	3.2	4.9	7.4	11.8	17.7	0.08	0.35
t-hexene-2	605.44	2.5	2.8	3.2	4.5	6.4	8.9	0.16	0.71
2-methylpentene-2	607.86	2.4	3.0	3.8	6.1	13.1	24.1	0.22	0.97
3-methyl-c-pentene-2	610.54	2.1	2.5	2.9	5.3	6.9	8.7	0.11	0.48
3-methylcyclopentene	611.61	3.0	4.6	6.8	10.1	12.8	15.9	0.02	0.10
c-hexene-2	614.67	2.6	3.3	4.1	4.8	5.4	6.1	0.09	0.40
3,3-dimethylpentene-1	620.91	1.9	2.5	3.1	4.3	5.7	7.5	0.17	0.75
2,2-dimethylpentane	624.17	3.3	4.3	5.5	4.4	8.2	13.7	0.01	0.09
methylcyclopentane	625.86	2.2	2.6	3.1	4.5	6.4	8.7	0.37	2.35

# 

 TABLE 5
 Continued

Component	Ave. RI	r <sub>oin</sub> (	T <sub>al</sub>	T <sub>max</sub>	R <sub>min</sub>	R <sub>at</sub>	Rmax	C <sub>min</sub>	C <sub>max</sub>
2,4-dimethylpentane	630.60	1.6	2.5	3.8	4.2	5.3	6.6		1.94
2,2,3-trimethylbutane	634.86	3.2	7.1	13.1	12.5	20.4	31.1	0.02	0.08
3,4-dimethylpentene-1	642.87	5.5	14.7	30.6	9.7	22.3	43.0	0.01	0.03
4,4-dimethyl-c-pentene-2	646.65	3.8	5.6	8.0	6.1	11.0	17.9	0.01	0.11
2,4-dimethylpentene-1	647.67	3.8	6.7	10.8	11.9	13.5	15.3	0.01	0.04
1-methylcyclopentene	648.71	1.9	2.7	3.7	7.9		9.6		0.82
benzene	649.92	2.6	3.6	4.8	5.5		13.7	0.17	1.58
5-methylhexene-1	655.56	5.3	7.5	10.1	18.0		47.6	0.01	0.22
cyclohexane	657.81	2.7	3.7	4.9	8.2		24.3	0.07	0.90
2-methyl-t-hexene-3	661.03	3.2	6.3	11.0	16.8	23.4	31.6	0.03	0.14
2-ethyl-3-methylbutene-1	662.60	4.1	8.9	16.5	89.5	117.0	149.7	0.03	0.04
4-methylhexene-1	663.81	2.5	4.5	7.2	11.7	14.7	149.1	0.02	0.04
4-methyl-t/c-hexene-2	666.23	2.1	3.2	4.7	5.4	7.3	9.5	0.02	0.09
2-methylhexane	667.61	1.6	2.2	2.9	5.1	6.1	7.2	0.39	1.09
2,3-dimethylpentane	668.84	1.6	2.2	3.2	5.4	6.4	7.2	0.39	
3-methylhexane	675.89	1.0	2.3	4.0	4.7	5.6			3.16
3,4-dimethyl-c-pentene-2	679.46	3.6	5.9	9.1			6.7	0.37	1.08
1c,3-dimethylcyclopentane	681.68	3.0	2.7		11.6	23.4	41.2	0.02	0.14
1t,3-dimethylcyclopentane	684.37	1.7		4.0	5.4	7.5	10.1	0.11	0.56
			2.8	4.4	5.4	7.7	10.5	0.08	0.48
3-ethylpentane 2,2,4-trimethylpentane	685.98	3.1	3.7	4.3	5.6	8.3	11.9	0.08	0.26
	688.48	2.4	3.2	4.1	7.4	11.4	16.7	0.10	11.26
3-methyl-c-hexene-3	694.82	3.2	6.5	11.6	7.3	12.9	20.8	0.03	0.17
t-heptene-3	698.39	2.6	3.2	3.8	5.0	8.1	12.3	0.11	0.67
n-heptane	700.00	2.5	3.4	4.5	7.7	10.8	14.7	0.21	1.06
3-methyl-c-hexene-2	702.30	1.5	2.5	4.0	4.6	7.2	10.6	0.13	0.75
3-methyl-t-hexene-3	702.99	2.2	4.1	6.7	8.1	10.1	12.3	0.05	0.26
t-heptene-2	704.58	2.6	4.2	6.4	5.9	7.1	8.4	0.06	0.34
3-ethylpentene-2	705.96	4.7	8.3	13.4	14.5	17.9	21.8	0.03	0.16
c-heptene-2	708.82	1.9	3.2	5.0	7.0	7.8	8.7	0.12	0.63
2,3-dimethylpentene-2	712.07	2.4	3.7	5.5	7.8	9.1	10.5	0.06	0.57
O29	715.67	6.8	11.5	18.0	15.7	22.6	31.3	0.01	0.08
1c,2-dimethylcyclopentane	717.13	2.4	3.7	5.3	9.5	11.6	13.9	0.05	0.20
methylcyclohexane	717.89	2.8	3.4	4.0	4.1	5.9	8.2	0.11	1.20
2,2-dimethylhexane	720.70	4.2	7.2	11.3	10.2	15.4	22.3	0.02	0.10
2,5-dimethylhexane	730.05	2.5	3.0	3.5	4.9	6.2	7.7	0.16	1.12
2,4-dimethylhexane	731.84	3.5	4.3	5.2	6.5	9.0	12.1	0.29	1.39
1c,2t,4-trimethylcyclopentane	737.11	3.0	4.2	5.6	6.9	7.9	9.0	0.03	0.17
2,3,4-trimethylpentane	746.83	2.3	3.8	6.0	5.8	7.8	10.3	0.08	4.26
11	747.91	2.2	6.2	13.4	10.1	21.1	38.1	0.09	0.59
toluene	751.77	1.9	2.7	3.8	10.8	13.5	16.5	1.99	10.34
2,3-dimethylhexane	757.87	2.2	3.7	5.7	5.0	6.9	9.2	0.22	1.23
1,1,2-trimethylcyclopentane	760.33	7.6	13.5	21.8	13.6	25.7	43.4	0.02	0.26
044	761.73	4.2	9.4	17.7	12.7	20.5	30.8	0.02	0.20
2-methylheptane	764.14	3.5	4.9	6.6	4.8	6.1	7.5	0.05	0.63
4-methylheptane	765.62	4.1	6.2	9.1	7.1	9.1	11.5	0.15	0.03
3-methyl-3-ethylpentane	766.62	5.4	7.1	9.3	11.0	15.8	21.8	0.05	
3-methylheptane	771.78	2.1	3.4	5.3	4.4				0.10
1c.2t.3-trimethylcyclopentane	772.98	3.4	4.4			5.1	5.9	0.13	0.71
3-ethylhexane	773.76	6.9		5.7	5.9	7.4	9.1	0.06	0.29
1t,4-dimethylcyclohexane			10.8	15.9	13.1	23.8	39.1	0.01	0.07
	774.89	9.8	18.0	29.8	22.2	49.5	93.1	0.01	0.11
2,2,5-trimethylhexane	782.93	3.1	4.3	5.7	5.7	8.0	10.8	0.14	2.21
3c-ethylmethylcyclopentane	784.35	5.7	12.1	22.1	9.7	22.2	42.5	0.05	0.21
3t-ethylmethylcyclopentane	786.55	7.4	9.7	12.4	8.4	22.1	46.0	0.02	0.11
2t-ethylmethylcyclopentane	787.86	8.9	11.4	14.2	12.6	26.7	48.7	0.02	0.12

# 

TABLE 5 Continued

Component	Ave. RI	r <sub>min</sub>	r <sub>est</sub>	r	R	R <sub>est</sub>	Rmax	C	Cmex
1t,2-dimethylcyclohexane	792.77	3.7	6.7	11.0	7.0	10.1	14.0	0.04	0.29
t-octene-4	794.21	12.7	14.5	16.6	16.7	21.9	28.1	0.02	0.18
1c,2c,3-trimethylcyclopentane	797.25	3.5	6.0	9.4	6.3	9.2	12.9	0.07	0.51
1t,3-dimethylcyclohexane	798.80	6.8	9.3	12.4	11.9	16.3	21.7	0.02	0.10
n-octane	800.00	2.2	3.6	5.5	6.5	15.7	30.9	0.14	0.75
octene-2	804.40	4.9	8.2	12.7	11.1	20.1	32.9	0.03	0.23
12	806.39	4.7	10.9	20.9	8.7	19.7	37.4	0.05	0.36
i-propylcyclopentane	808.06	4.1	10.7	22.0	8.4	19.8	38.4	0.03	0.18
2,3,4-trimethylhexane	818.10	2.5	5.0	8.9	5.1	7.2	9.8	0.05	0.37
N2	819.93	7.7	11.5	16.4	6.8	17.4	35.7	0.01	0.06
N3	822.29	8.0	13.3	20.7	11.3	23.2	41.5	0.01	0.09
2,3,5-trimethylhexane	827.51	3.9	5.4	7.1	7.5	31.4	82.4	0.07	0.12
1,1,4-trimethylcyclohexane	832.56	8.6	17.1	29.9	21.7	36.0	55.6	0.03	0.26
2,2,3-trimethylhexane	834.96	8.4	13.1	19.2	14.8	20.3	27.0	0.05	0.09
2,5-dimethylheptane	842.63	6.8	8.8	11.1	7.8	12.3	18.2	0.11	0.18
ethylbenzene	854.65	2.2	3.2	4.4	7.2	10.6	14.9	0.62	2.62
1,3-dimethylbenzene	864.22	2.6	3.3	4.2	9.7	10.0	14.5	1.55	6.66
1.4-dimethylbenzene	865.20	3.6	4.2	5.0	10.4	12.5	18.5	0.62	2.97
IS	870.95	6.6	11.5	18.3	13.8	28.4	50.9	0.02	0.13
4-methyloctane	873.81	4.4	7.6	12.0	5.9	11.2	18.9	0.02	0.15
2-methyloctane	874.76	4.6	8.2	13.3	6.0	10.4	16.6	0.03	0.20
3-ethylheptane	879.11	8.5	13.4	20.1	27.7	38.7	52.5	0.07	0.33
3-methyloctane	880.24	5.1	8.5	13.0	8.7	15.5	and the second se	0.02	
	880.24	2.1	3.2	4.7	8.8		24.9		0.29
1,2-dimethylbenzene			<u> </u>			11.5	14.8	0.83	3.85
16 17	885.34	10.2		26.4	23.3	44.5	75.8	0.02	0.06
	886.38	6.5	9.0	12.0	7.8	21.1	44.7	0.05	0.32
N22	895.99	7.9	16.5	29.6	16.7	29.4	47.2	0.03	0.22
N23/c-nonene-2	897.24	5.7	15.9	34.2	26.1	48.7	81.6	0.02	0.15
<u>110</u>	898.70	4.5	12.3	26.0	9.3	31.1	73.3	0.04	0.44
n-nonane	900.20	3.9	6.4	9.8	8.6	10.3	12.2	0.06	0.34
i-propylbenzene	912.28	3.2	5.0	7.3	8.3	15.1	24.9	0.04	0.33
N27	914.45	3.6	12.3	29.2	9.0	21.1	40.8	0.02	0.14
112	921.30	4.4	11.0	22.2	8.7	21.2	42.2	0.03	0.34
2,4-dimethyloctane	924.39	6.1	12.1	21.3	16.8	26.0	38.1	0.03	0.11
2,6-dimethyloctane	930.83	7.0	14.6	26.4	15.4	27.7	45.3	0.02	0.10
2,5-dimethyloctane	932.66	5.6	11.2	19.6	15.3	22.0	30.4	0.04	0.13
3,3-dimethyloctane	942.30	4.3	10.4	20.6	7.5	17.5	34.0	0.03	0.11
n-propylbenzene	946.33	2.8	5.0	8.1	7.6	11.9	17.7	0.21	0.77
3,6-dimethyloctane	948.31	7.6	14.9	25.7	18.1	38.9	71.4	0.01	0.04
1,3-methylethylbenzene	954.42	3.7	5.2	7.2	7.6	10.2	13.3	0.81	2.61
1,4-methylethylbenzene	956.22	3.5	5.3	7.7	5.1	7.7	11.1	0.32	1.19
1,3,5-trimethylbenzene	961.92	3.7	5.5	7.7	5.4	8.3	12.1	0.39	1.21
2-methylnonane	971.77	6.5	10.6	16.2	17.5	25.9	36.6	0.03	0.19
3-methylnonane	977.26	7.5	13.5	22.1	23.5	41.0	65.5	0.03	0.16
118	980.12	7.3	15.7	28.8	14.9	30.0	52.9	0.04	0.82
1,2,4-trimethylbenzene	983.40	4.2	5.7	7.5	7.8	10.6	13.9	1.19	4.32
121	987.40	6.9	18.6	39.3	16.9	49.6	109.2	0.03	0.27
124	994.53	6.9	12.2	19.6	18.9	31.1	47.7	0.04	0.36
n-decane	1000.20	7.5	9.2	11.1	12.1	17.9	25.3	0.03	0.25
N38	1003.39	9.7	19.8	35.2	25.8	47.6	79.3	0.01	0.12
1,2,3-trimethylbenzene	1006.88	3.8	5.8	8.5	7.2	8.5	10.0	0.28	0.96
2-3-dihvdroindene	1019.44	5.2	7.8	11.3	8.8	10.8	13.0	0.18	0.37
130	1024.82	7.5	13.9	23.3	20.4	61.8	138.4	0.01	0.15
1,2-methyl-i-propylbenzene	1027.73	17.3	19.5	22.0	66.4	99.4	141.9	0.02	0.08

### 働 D 6623

TABLE 5 Continued

Component	Ave. RI	I <sub>min</sub>	Г <sub>еяt</sub>	Tmax	R	R <sub>est</sub>	R <sub>max</sub>	C	C
?	1038.53	6.8	16.0	31.1	16.8	37.4	70.2	0.02	0.16
1,3-diethylbenzene	1039.97	5.0	7.3	10.1	9.9	13.7	18.5	0.08	0.22
1,3-methyl-n-propylbenzene	1042.60	4.0	6.4	9.5	6.7	13.5	23.6	0.30	0.68
1,4-methyl-n-propylbenzene	1046.40	4.6	8.7	14.7	7.8	12.7	19.4	0.16	0.32
1,3-dimethyl-5-ethylbenzene	1049.78	3.4	6.0	9.8	7.6	10.6	14.3	0.22	0.51
1,2-methyl-n-propylbenzene	1057.87	6.3	9.3	13.2	20.9	30.3	42.1	0.11	0.20
		4.5	11.4	23.2	14.4	36.1	73.1	0.06	0.56
138	1065.53	7.9	16.6	30.0	28.4	37.4	48.2	0.02	0.09
1,4,dimethyl-2-ethylbenzene	1068.05	4.1	6.7	10.3	15.3	27.8	45.7	0.15	0.38
1,2-dimethyl-4-ethylbenzene	1075.25	5.1	7.0	9.3	13.8	18.7	24.6	0.29	0.71
undecene-1	1090.45	8.2	17.8	32.9	20.5	35.4	56.1	0.01	0.09
1,2-dimethyl-3-ethylbenzene	1093.12	6.8	10.3	14.8	15.2	18.4	22.1	0.09	0.19
1,2-ethyl-i-propylbenzene	1097.22	14.3	31.3	58.2	51.7	74.6	103.4	0.02	0.06
n-undecane	1100.00	8.6	13.9	21.0	24.4	40.0	61.2	0.03	0.18
1,2,4,5-tetramethylbenzene	1104.83	6.1	8.3	11.1	12.5	16.0	20.1	0.15	0.36
1,2,3,5-tetramethylbenzene	1108.79	6.4	7.8	9.3	10.2	13.9	18.3	0.21	0.51
5-methylindan	1127.35	6.6	9.2	12.4	7.5	9.3	11.4	0.06	0.34
143	1131.42	9.1	15.0	23.0	18.8	30.8	47.1	0.02	0.35
4-methylindan	1133.70	8.0	13.8	21.9	15.3	20.9	27.6	0.02	0.10
1,2-ethyl-n-propylbenzene	1136.52	7.4	12.0	18.3	25.3	39.6	58.4	0.02	0.11
2-methylindan	1138.11	5.6	7.7	10.2	6.4	8.9	12.0	0.08	0.34
1,3-di-i-propylbenzene	1142.70	7.9	9.5	11.2	16.2	17.9	19.7	0.06	0.18
1,2-di-i-propylbenzene	1153.16	13.9	22.4	34.0	21.3	36.0	56.2	0.01	0.06
?	1157.64	12.8	20.7	31.4	24.5	44.1	71.9	0.02	0.06
1,4-di-i-propylbenzene	1159.52	11.1	18.6	28.8	18.6	35.6	60.8	0.01	0.09
naphthalene	1168.01	6.1	8.5	11.3	12.9	16.9	21.5	0.13	0.40
1,4-ethyl-t-butylbenzene	1173.72	9.8	12.0	14.5	18.0	28.1	41.3	0.04	0.30
148	1187.14	9.1	14.3	21.1	16.8	30.7	50.8	0.01	0.09
1,3-di-n-propylbenzene	1188.64	9.9	14.4	19.9	18.9	24.2	30.4	0.02	0.08
A5	1190.24	11.5	19.2	29.8	26.7	30.3	34.2	0.02	0.06
A6	1198.52	13.7	23.3	36.7	28.1	39.5	53.5	0.01	0.05
n-dodecane	1200.00	12.2	16.7	22.1	20.2	32.9	50.0	0.01	0.11
1,4-methyl-n-pentylbenzene	1241.71	8.2	14.1	22.3	16.5	31.2	52.7	0.01	0.14
1,2,3,4,5-pentamethylbenzene	1274.04	11.4	13.9	16.7	23.1	29.7	37.5	0.01	0.11
2-methylnaphthalene	1282.57	7.6	11.1	15.4	17.5	22.3	28.0	0.05	0.50
1-methylnaphthalene	1297.72	7.3	11.0	15.8	14.0	21.0	30.1	0.02	0.22

#### PROCEDURE B – INDIVIDUAL HYDROCARBON ANALYSIS

#### **19.** Apparatus

19.1 *Gas Chromatograph*— A gas chromatograph equipped with cryogenic column oven cooling and capable of producing repeatable oven ramps from 0°C to at least 300°C is required. The following features are useful during the sample analysis phase; electronic flow readout, electronic sample split-ratio readout, and electronic pneumatic control of flow. Though their use is not required, careful review of this test method will demonstrate the usefulness of a gas chromatograph equipped with these features. These features will replace the need to carry out the manual calculations that must be performed as listed in 21.1 and 21.2.

19.2 *Inlet*—A capillary split/splitless inlet system operated in the split mode is recommended. It must be operated in its linear range. Refer to 21.4 to determine the proper split ratio.

19.2.1 *Carrier Gas Pneumatic Control*—Constant carrier gas pressure control was used by all cooperative study participants. This may be either direct pressure to the inlet (injector)

or by using a total flow/back pressure system.

19.2.2 *Pneumatic Operation of the Chromatograph*—The use of constant pressure was the mode of operating the gas chromatography used by the participants in the interlaboratory cooperative study. Other carrier gas control methods such as constant flow (pressure programming) may be used, but this may change the chromatography elution pattern unless the temperature programming profile is also adjusted to compensate for the flow differences.

19.2.3 *Temperature Control*—The injector operated in the split mode must be heated by a separate heating zone and heated to temperatures of 200° to 275°C.

19.3 *Column*—A fused silica capillary column, 100 m in length by 0.25 mm inside diameter, coated with a 0.5  $\mu$ m film of bonded dimethylpolysiloxane. The column must meet the resolution requirements expressed in 21.3. Columns from two different commercial sources were used in the interlaboratory cooperative study.

19.4 *Data System*—A computer based chromatography data system capable of accurately and repeatedly measuring the

retention time and areas of eluting peaks. The system must be able to acquire data at a rate of at least 10 Hz. Although it is not mandatory, a data system which calculates column resolution (R) is extremely useful as it will replace the need to carry out the manual calculations which must be performed as listed in 21.3.

19.4.1 Electronic Integrators-Must be capable of storing up to 400 components in the peak table. Must be able to acquire the data at 10 Hz or faster speeds. They must be capable of integrating peaks having peak width at half height which are 1.0 s wide. The integrator must be capable of displaying the integration mode of partially resolved peaks. In addition, these integrators should be able to download a commonly readable format of data (that is, ASCII) to a computer in order to facilitate data processing.

19.5 Sample Introduction-Sample introduction by way of a valve, automatic injection device, robotic arm, or other automatic means is highly recommended. An automatic sample introduction device is essential to the reproducibility of the analysis. Manual injections are not recommended. All of the reproducibility data reported by this test method for the samples analyzed were gathered using automatic injection devices.

19.6 Flame Ionization Detector (FID)-The gas chromatograph possess a FID having a sensitivity of 0.005 coulombs/gr for N-butane. The linear dynamic range of the detector should be  $10^6$  or better. The detector is heated to  $300^{\circ}$ C.

#### 20. Reagents and Materials

20.1 Calibrating Standard Mixture-A spark ignition engine fuel standard of known composition and concentration by mass may be used. In order to corroborate the identification of the sample, a typical chromatogram (Fig. 13), was obtained from reference sample ARC96OX<sup>10</sup>

20.2 Gas Chromatograph Gases-All of the following gases shall have a purity of 99.999 % (V/V) or greater. (Warning-Gases are compressed. Some are flammable and all gases are under high pressure.

20.2.1 Helium-The test data was developed with helium as the carrier gas. It is possible that other carrier gases may be used for this test method. At this time, no data is available from this test method with other carrier gases.

20.2.2 Air, Hydrogen, and Make-up Gas (Helium or Nitrogen)—Shall have a purity of 99.999 % (V/V) or greater.

#### 21. Instrument Check Out Prior to Analysis

21.1 Setting, Linear Gas Velocity-If the gas chromatograph is equipped with an electronic flow readout device, set the flow to 1.8mL/min. This is achieved by setting the carrier gas flow rate by injection of methane or natural gas at 35°C. Ensure that the retention time is 7.00 min.  $\pm$  0.05. This corresponds to a linear velocity of 25 to 26 cm/s. This is equivalent to retention times of methane at 0°C ranging from 6.5 to 6.8 min.

21.1.1 If the gas chromatograph is not equipped with an electronic flow readout device, calculate the linear gas velocity in cm/s using Eq 9.

linear gas velocity = 
$$V = \frac{\text{column length (cm)}}{\text{Retention time of methane(s)}}$$
 (9)

The typical retention times for methane and linear gas velocity for helium are 6.5 to 6.8 and 24 to 26 cm/s respectively.

21.2 Setting the Split Ratio-If the gas chromatograph is equipped with an electronic split-ratio readout device, set the split ratio to a sample split of 200:1. If the gas chromatograph is not equipped with an electronic split-ratio readout device, one must first calculate column flow rate and then proceed to calculating split ratio using the equations below.

column flow rate = 
$$F = \frac{(60 \pi r^2) L (T_{ref}) 2(P_i - P_o)}{(T)3(P_{ref})(P_i^2 - P_o^2)\mu}$$
 (10)

where:

r

L

F = flow rate as calculated by using the equation,

= column radius (cm),

= column length, (cm),

 $\begin{array}{c} P_i \\ P_o \\ P_{ref} \\ T \end{array}$ = inlet pressure, = outlet pressure,

= reference pressure, 1 atmosphere,

= temperature of the column oven,

T<sub>ref</sub> = temperature at the column outlet, and

= linear velocity in cm/s.

split ratio = 
$$S = \frac{\text{split vent flow} + F}{F}$$
 (11)

The column flow rate is calculated by the use of Eq 10. Use the results obtained from Eq 11 to adjust the split flow until a split flow of approximately 200:1 is achieved.

21.3 Evaluation of Column Performance:

21.3.1 Prior to using the column described in Table 6, measure the resolution of the column under the conditions of Table 7. Check that the resolution for the following pairs of components is obtained as follows. Use the following equation to calculate the resolution of a pair of components.

$$R = \frac{\left(t_{R2} - t_{R1}\right)^2}{1.699 \left(W_{h1} + W_{h2}\right)}$$
(12)

where:

R = resolution, = retention time of the first member of the pair,  $t_{R2}$ 

= retention time of the second member of the pair,  $t_{R1}$ 

- = peak width at half height of the first member of the  $W_{hl}$ pair, and
- = peak width at half height of the second member of  $W_{h2}$ the pair.

Column resolution should be checked frequently by examining the resolution of these compounds. (See Table 8 for an example.)

21.3.2 Evaluation of the Baseline-Carry out a blank baseline utilizing no solvent injection, by setting the GC in accordance with conditions of Table 5.

21.3.3 Subtract the baseline from a sample chromatogram and verify that the residual signal at the beginning of the

<sup>10</sup> Reference spark ignition sample No. ARC 960X was obtained from the Alberta Research Council, Edmonton, Alberta, Canada. Other samples are available from suppliers.



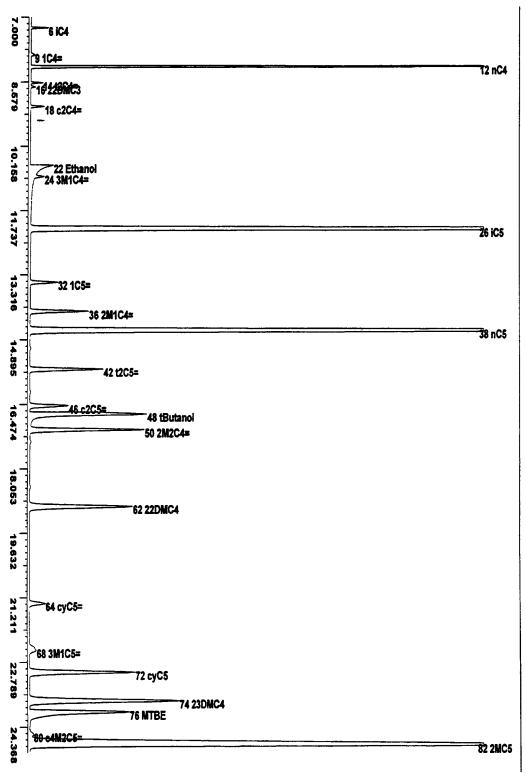
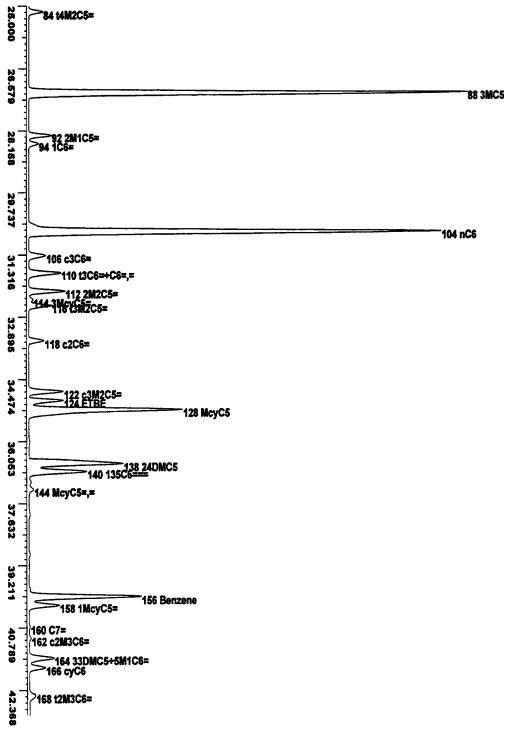


FIG. 13 Chromatogram for Reference Spiked Gasoline



御 D 6623

FIG. 13 Chromatogram for Reference Spiked Gasoline (continued)

4 D 6623




FIG. 13 Chromatogram for Reference Spiked Gasoline (continued)




FIG. 13 Chromatogram for Reference Spiked Gasoline (continued)

働 D 6623




FIG. 13 Chromatogram for Reference Spiked Gasoline (continued)

**任 D 6623** 





FIG. 13 Chromatogram for Reference Spiked Gasoline (continued)

∰ D 6623



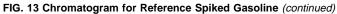


TABLE 6	Chromatographic Operating Conditions, Column	
Requi	rements, and Data Acquisition Requirements	

Chromatographic Conditions	Requirements	
Injector settings		
Injector temperature	250°C	
Split ratio	175:1 - 275:1	
Liner	deactivated glass	
Injection volume	0.2 - 0.5 µl	
Detector settings		
FID detector temperature <sup>A</sup>	300° - 350°C	
Gas flows		
Hydrogen <sup><i>B</i></sup>	30 - 40 mL/min	
Air	300 - 450 mL/min	
Nitrogen make up	30 mL/min	
Column oven settings		
Initial temperature	0°C	
Initial time	15 min	
First ramp rate	1°C/min	
Final temperature	50°C	
Final time	0 min.	
Second ramp rate	2°C/min	
Final temperature	130°C	
Final time	0 min	
Third ramp rate	4.0°C/min	
Final temperature	270°C	
Final time <sup>C</sup>	0 min	
Column requirements		
Length	100 m	
Inside diameter	0.25 mm	
Liquid phase	100 % dimethylpolysiloxane	
Film thickness	0.5 µ	
Pressure	40 - 50 psig	
Flow	1.7-2.0 mL/min	
Linear gas velocity	24.5 cm/s	
Data acquisition	10 -20 Hz	
Total analysis time	140-150 min	

<sup>A</sup> Set to 25 – 50°C above the highest column temperature.

<sup>B</sup> Values to be set as recommended by instrument manufacturer.

<sup>C</sup> Final temperature or time may be adjusted to ensure complete elution of the sample components.

Resolution, min	Concentration of each Compenent, W/W, %
1.0	0.5 - 0.5
0.4	2.0 - 2.0
1.0	0.5 - 0.5
	1.0 0.4

chromatogram does not differ from the end of the chromatogram by more than 2 %.

21.4 Evaluation of Splitter Linearity—Using the reference gasoline sample, inject this sample according to the schedule listed in Table 9. Select from the chromatogram about 10 to 15 components, which have concentrations in the range of .01 to 30-wt. %. Tabulate for each split ratio the concentrations of the 10 to 15 components. Verify that for each component selected, its concentration does not vary by more than 3 %.

#### 22. Procedure

22.1 Set the operating conditions of the gas chromatograph as shown in Table 5. These conditions will elute all components up to and including pentadecane (nC15).

#### TABLE 8 Operating Conditions

Temperatures	Method 1	Method 2
Column initial isotherme	35°C	10°C
Initial hold time	10 min.	15 min.
Rate 1	1.1°C/min.	1.3°C/min
Final temperature 1	114°C	70°C
Hold time 2	0 min.	0 min.
Rate 2	1.7°C/min.	1.7°C/min
Final temperature 2	250°C	250°C
Final hold time 2	5 min.	20 minutes
Injector	250°C	250°C
Détector	280°C	280°C
Carrier gas helium		
Pressure	207kPa (30psi)	190 kP(27 psi)
Flow rate (initial isotherme)	0.9 mL/min.	0.7 mL/min.
Average linear velocity	22 cm/s	21.5 cm/s
Injection		
Sample size	0.5µL	0.3µL
Splitter vent - flow out	250 mL/min.	200 mL/min.

TABLE 9 Schedule of Splitler Linearity Injections

Split Ratio	Injection Volume	Injection Temperature
100:1	0.1 µL	250°C
200:1	0.5 µL	250°C
300:1	1.0 µL	250°C

22.2 All of the parameters in Table 5 can be marginally changed to optimize for sample types and optimize for characteristics of each gas chromatographic system. The final boiling point of samples should not exceed nC15 and the column resolution (R) performance requirements listed in Table 6 should not be compromised.

22.3 Obtain a representative sample following the guidelines of Practice D 4057 and any other applicable guidelines. Take precautions to minimize the loss of light ends from volatile samples. The sample container may be cooled prior to transfer of sample into it. Cool the sample to less than 4°C, maintain at that approximate temperature until the autosampler is loaded and analysis begins.

22.4 Preparation/Storage:

22.4.1 *Samples Stored in Vials*—Cool the original sample to less than 4°C prior to taking a sample aliquot or prior to filling the sample vials. The sample aliquot container, or the vial, or both, can also be cooled prior to the transfer of the original sample. Syringes may also be cooled along with the sample for manual injections.

22.4.2 Samples Stored in Pressurized Containers—It is recommended that they be kept away from direct heat or light. No other sample preparations are necessary for samples stored in pressurized containers. Avoid storage at temperatures greater than 25°. Store pressure containers in accordance with manufacturer's instructions.

22.5 It is recommended that a quality assurance (QA) sample similar to the reference material gasoline sample be run at regular intervals (See Fig. 13). An interval of once a week or after every 15 samples is recommended. The quantitation results use statistical quality control charts can track benzene. Other components of interest in the reference sample can be tracked in a similar manner. By monitoring these components over an extended period of time, the performance of the column and the chromatographic system can be determined.

#### 23. Data Analysis

23.1 *Compound Identification*—Prepare a table listing all of the retention times of the components in the sample. Compare the retention time of each peak with that of the reference gasoline. Pay particular attention to the fact that columns can be overloaded, and peaks can shift in retention time. Observe the peak pattern so that proper identification is made by comparison with the reference material.

23.2 Consistency in peak identification can be achieved by using software (data handling software, spreadsheet software, and so forth). Alternatively, a retention index system can be used.

$$(R1)_{i} = n100 + 100 \left(\frac{\log(Ti) - \log(Tn)}{\log(TN) - \log(Tn)}\right)$$
(13)

where:

- $(R \ 1)_i$  = retention index of component I bracketed by the *N*-paraffin, *n* in its lower boundary and *N*-paraffin N in its upper boundary,
- *Ti* = adjusted retention time of component i, (Retention time of component *i* minus the retention time of methane),
- Tn = adjusted retention time of *N*-paraffin n, and
- TN = retention time of *N*-paraffin N.

23.3 Determine the hydrocarbon response factors by using the following equation.<sup>11</sup>

$$RRF_{CH4} = \frac{MW_i}{N_c} \times \frac{1}{MW_{CH4}}$$
(14)

where:

where.	
$RRF_{CH4}$	= relative response factor of each component
	with respect to methane $(RRF_{CH4} = 1.000)$ ,
$MW_i$	= the molecular weight of the component, i
$N_c$	= the number of carbon atoms in the molecule,
	and
$MW_{CH4}$	= the molecular weight of methane $(16.04276)$ .

23.4 Convert the acquired areas to corrected areas by multiplying each area by its corresponding relative response factor as indicated in the following equation.

$$A_{c_i} = (A)_I (RRF)_I \tag{15}$$

where:

 $(Ac)_{i}$  = the corrected area,

 $A_i$  = acquired area for an individual component, and

RRF = the relative response factor (weight basis).

The percent weight (% W) is calculated as follows:

% 
$$Wi = \frac{(Ac)_i}{\sum_{i=1}^{i=n} A_{c_i}} \times 100$$
 (16)

where:

$\% W_i$	= the % weight of the component $i$ in the
	mixture, and
$\sum_{i=n}^{i=n} \Lambda$	- the summation of all the corrected areas for

 $\sum_{i=1}^{l-n} A_{c_i} = \text{the summation of all the corrected areas for the components analyzed.}$ 

The subscript *i* indicates that the operations are carried out for each individual component in the matrix.

23.5 In the case of unidentified components, utilize a relative response factor of 0.800 (relative to methane).

#### 24. Oxygenates

24.1 A cooperative study for linearity was performed for methanol, ethanol, t-butanol, methyl-t-butyl ether (MTBE), ethyl-t-butyl ether (ETBE), and t-amyl methyl ether (TAME) in concentrations ranges from 1.0 up to 30 mass % (Annex A2 Oxygenate Linearity Study). The average relative response factors for the oxygenates were calculated from the study and are listed in Table 10. They have been incorporated into the IHA Method. The percent standard deviation of these relative response values was as high as 7 %. MTBE was the only oxygenate that was present in sufficient number of samples to meet the ASTM requirements for round robin testing in accordance with research report RR:D02-1007. Therefore the statistical data for MTBE should be taken from Table A2.2.

#### 25. Expression of Results

25.1 Report the concentration of each components as mass percent % (m/m) to the nearest 0.001 %.

25.2 The data for individual components may be grouped by summing the concentration of compounds in each particular group type such as paraffin, isoparaffin, olefin, aromatic, naphthene, oxygenates, and unknowns. Commercially available software may be used to provide this function, as well as calculation of other properties of petroleum liquids. See the warning in 5.2.

#### 26. Precision and Bias<sup>8</sup>

26.1 The repeatability and reproducibility precision estimates are quoted in Table A2.2.

26.2 *Precision Statement Outline*—analyte qualification process:

26.2.1 For each analyte to qualify for a precision statement, it must be present in at least six samples, and detected by at least six laboratories, at least once, in accordance with research report RR:D02-1007 requirement.

26.2.2 The (repeatability standard deviation)/mean value for each analyte/sample combination must be less than or equal to 0.1, in accordance with LOQ requirements which, while not a standard, is what CS94 is recommending. The summaries for the paraffins, isoparaffins,  $C_2$  benzene, and oxygenates follow the same procedure that was used for the analytes and are at the end of analyte Table A2.2.

26.3 *Bias*—The bias of this test method cannot be determined since an appropriate standard reference material is not available.

#### 27. Keywords

27.1 gas chromatograph; gasoline; individual hydrocarbon

TABLE 10 Response Factors of Oxygenated Compounds

Analytes	Relative Response Factors			
	RRF C7 = 1.000	RRF CH4 = 1.000		
Methanol	2.996	2.672		
Ethanol	2.087	1.862		
t-Butanol (TBA)	1.302	1.161		
Methyl-t-butyl ether (MTBE)	1.577	1.407		
Ethyl-t-butyl ether (ETBE)	1.407	1.255		
t-Amyl methyl ether (TAME)	1.356	1.210		

<sup>&</sup>lt;sup>11</sup> Sevcik, J., Detectors in Gas Chromatography, Elsevier, NY, 1976, p 94.

analysis; oxygenated fuels; spark-ignition engine fuels

#### PROCEDURE C – DETAIL HYDROCARBON CHARACTERIZATION (DHC)

#### 28. Apparatus

28.1 *Instrumentation*— A gas chromatograph capable of operating under the conditions outlined in Table 11, equipped with a split injector, a carrier gas pressure control and a flame ionization detector are required.

28.2 *Sample Introduction System*—Manual or automatic liquid syringe sample injection may be employed.

28.3 *Data Acquisition System*—Any data system can be used with a requirement:

28.3.1 Sampling rate of 10 hz or more with a storage of sampling data for later processing.

28.3.2 Capacity for at least 400 peaks/analysis.

28.3.3 *Identification of Individual Components from Retention Time*—Software can be used to automatically identify the peaks with the index system determined from Table A3.1, or A3.2.

28.4 *Sampling*—2 mL or more crimp top vials and aluminum caps with polytetrafluoroethylene (PTFE)-lined septa are used to transfer the sample.

28.5 *Capillary Column*— A 50 m fused silica capillary column with an internal diameter of 0.2 mm, containing a 0.5µm film thickness of bonded dimethylpolysiloxane phase is used. The features must be respected to reproduce the separation of the reference chromatogram. The column must meet the criteria of efficiency, resolution and polarity defined in Section 32.

#### 29. Reagents and Materials

29.1 *Carrier Gas and Make-up*—Helium, 99.99 mol % pure (Warning—Compressed gas under high pressure).

29.2 *Fuel Gas*—Hydrogen, hydrocarbon free, 99.99 mol % pure (**Warning**—Compressed gas under high pressure. Extremely flammable).

#### TABLE 11 Predominant Compounds and Identified Coeluting Compounds<sup>A</sup>

NOTE 1—The response factor of the predominant compound will be used for the analyte and this analyte will be used for the calculations.

Peak Number	Predominant Compound	Coeluting Compound(s)
164	3,3-dimethylpentane	5-methyl-1-hexene
186	2-methylhexane	C <sub>7</sub> -olefin
	-	
278	2,5-dimethylhexane	C <sub>8</sub> -olefin
286	3,3-dimethylhexane	C <sub>8</sub> -olefin
		P. C.
304	toluene	2,3,3-trimethylpentane <sup>B</sup>
004		O trialafia
324	1,1,2-trimethylcyclopentane	C <sub>7</sub> -triolefin
326	C <sub>8</sub> -diolefin	C <sub>8</sub> -paraffin
492	4-methyloctane	C <sub>a</sub> -olefin
432	- methylootane	
796	1,2,3,4-tetramethylbenzene	C <sub>11</sub> -aromatic
	.,_,,,,	- 11

<sup>A</sup> This is not an exhaustive list. Due to the possibility of coeluting peaks in other areas, the user is cautioned in the interpretation of the data.

<sup>B</sup> In most alkylated gasolines, a split may occur between toluene and 233 TMC<sub>5</sub>.

29.3 *Oxiding Gas*—Air, 99 mol % (**Warning**—Compressed gas under high pressure).

29.4 *N-Pentane*—99 + mol % pure (**Warning**—Extremely Flammable. Harmful if inhaled).

29.5 *N-Hexane*, 99 + % mol % pure (**Warning**—Extremely Flammable. Harmful if inhaled).

29.6 *N-Heptane*—99 + mol % pure (**Warning**—Extremely Flammable. Harmful if inhaled).

29.7 2-Methylheptane— 99+ mol % pure (Warning— Extremely Flammable. Harmful if inhaled).

29.8 *4-Methylheptane*— 99+ mol % pure (**Warning**— Extremely Flammable. Harmful if inhaled).

29.9 *N-Octane*—99 + mol % pure (**Warning**—Extremely Flammable. Harmful if inhaled).

29.10 *N-Dodecane*—99 + mol % pure (**Warning**— Extremely Flammable. Harmful if inhaled).

29.11 *Toluene*—99 + mol % pure (**Warning**—Extremely Flammable. Harmful if inhaled).

29.12 System Performance Mixture—Weigh an equal amount of N-pentane, N-heptane, N-octane, N-dodecane, 2-methylheptane, 4-methylheptane and toluene. Dilute this mixture in N-hexane to obtain a concentration of 2 mass % for each compound.

#### 30. Sampling

30.1 *Container Sampling*—Samples shall be taken as described in Practice D 4057 for instructions on manual sampling into open container.

30.2 The sample and a 2 mL vial must be cooled at 4°C. Part of sample is transferred to *the vial up to 80* % of its volume and aluminium cap with septum is crimped.

#### **31. Preparation of Apparatus**

31.1 *Installation*— Install and condition column in accordance with supplier's instruction.

31.2 *Operating Conditions*—Two sets of operating conditions are proposed in the Table 8, the first with an initial column temperature above the ambient temperature, the second with a subambient column temperature profile. Adjust the operating conditions of the gas chromatograph to conform to the first or second method.

31.3 *Carrier Gas Pressure*—Set a correct carrier gas pressure using the system performance mixture such that the retention time of *N*-Heptane, *N*-Octane and *N*-Dodecane are between the values given in Table 12.

#### 32. System Performance Evaluation

32.1 Evaluation of the column and linearity of the split injection are carried out with a system performance mixture defined in 29.12 and with the column temperature conditions defined as follows:

TABLE 12 Reference Retention Times of Normal Paraffins (min. and one tenth of a minute)

	Method 1	Method 1	Method 1	Method 2	Method 2	Method 2
N-Paraffins	Lower	Reference	Upper	Lower	Reference	Upper
IN-Falalillis	Time	Time	Time	Time	Time	Time
N-Heptane	18.5	19.4	20.3	39.5	40.7	42.0
<i>N</i> -Octane <i>N</i> -Dodecane	32.0	33.0	34.0	57.0	57.8	59.0
	92.8	94.0	95.2	106.4	107.6	108.8

initial temperature	35°C
hold time	50 min.
final temperature	220°C
hold time	20 min.
rate	3°C/min.

32.2 *Column Evaluation*— To perform the required separation, the column must meet three criteria of separation – efficiency, resolution, and polarity.

32.2.1 *Efficiency*— The number of theoretical plates is calculated with the normal octane peak using Eq.

$$n = 5.545 (Rt/W_{0.5})^2 \tag{17}$$

where:

n = number of theoretical plates,

Rt = retention time of normal octane, and

 $W_{0.5}$  = mid-height peak width of normal octane in the same unit as retention time.

The number of theoretical plates must be greater than 200 000.

32.2.2 *ResolutioN*— Resolution is determined between the peaks of 2-methylheptane and 4-methylheptane using Eq 18.

$$R = \frac{2(Rt_{(a)} - Rt_{(b)})}{1.699(W_{0.5(a)} + W_{0.5(b)})}$$
(18)

where:

 $Rt_{(a)}$  = retention time of 4-methylheptane,  $Rt_{(b)}$  = retention time of 2-methylheptane,  $W_{0.5(a)}$  = mid-height peak width of 4-methylheptane in the same unit as retention time, and  $W_{0.5(b)}$  = the mid-height peak width of 2-methylheptane

The resolution must be equal or greater than 1.20

32.2.3 *Polarity*—Polarity is defined by the Mc Reynolds constant of toluene, using Eq 19.

in the same unit as retention time.

$$Rn_{tol} = Ki_{ana} - Ki_{saualane} \tag{19}$$

where:

 $Ki_{squalane}$  = toluene Kovats index on Squalane at 35°C = 742.6, and

 $Ki_{ana}$  = toluene Kovats index on the analytical column at 35°C.

Toluene Kovats index is calculated using Eq 20.

$$Ki_{ana} = 700 + 100 \left( \frac{\log T'_{R(t)} - \log T'_{R(h)}}{\log T'_{R(o)} - \log T'_{R(h)}} \right)$$
(20)

where:

 $T'_{R(t)}$  = the adjusted retention time for toluene,  $T'_{R(h)}$  = the adjusted retention time for *N*-heptane, and  $T'_{R(o)}$  = the adjusted retention time for *N*-octane.

Adjusted retention time of a peak is determined by subtracting the retention time of an unretained compound (air or methane) from the retention time of the peak. The McReynolds constant must be less than 10.

32.2.4 *Base Line Stability*—Base line stability is calculated with the difference between area slices at the beginning and at the end of analysis, divided by the maximum area slice of *N*-octane obtained with the system performance mixture.

32.2.4.1 *Measurement of the Stability*—Carry out one temperature programming defined in 32.1 without injecting any

sample. Subtract the area slices at the start of the analysis with those corresponding to 120 min. (average of three slices).

32.2.4.2 *Stability Standardization*—Standardization is carried out using the system performance mixture defined in 29.12 with the column temperature conditions defined in 32.1. The value obtained in 32.2.4.1 is divided by the maximum area slice of *N*-octane and multiplied by 100. The value obtained must be less than 2 %. If this is not the case, check for possible leaks, or recondition the column according to the manufacturer's recommendations.

32.3 Evaluation of the Linearity of the Split Injector— Evaluation is carried out using the system performance mixture defined in 29.12 with the column temperature conditions defined in 32.1. The % (m/m) of each compound is determined from the corrected area % using the response factors for each compound given in Annex CA Table C1A or CA2. The relative % error is determined from the known mixture concentrations according to Eq 21.

Relative Error

The relative error must not exceed 3 %.

#### 33. Response Factor

33.1 Theoretical response factors are used for correction of the detector response of hydrocarbons. The response factor for each compound is relative to that of benzene taken equal to unity and are listed in Tables 11 and 12. For peaks corresponding to the co-elution of compounds with benzene, toluene and oxygenates, the response factor is the one of the co-eluted compound of % (m/m). Co-eluted compounds are footnoted in A3.1and A3.2.

#### 34. Procedure

34.1 *Preparation of Apparatus*—After optimization of the carrier gas pressure (Section 31.3) and evaluation of apparatus (Section 32), set the temperature program corresponding to the selected method (Table 8).

34.2 *Injection of Sample*—Inject with a 5 or 10  $\mu$ L syringe, manually or by autosampler, the size corresponding to the method (Table 8).

34.3 *Integration of Chromatogram*—Integration codes must be selected to obtain a horizontal baseline with a perpendicular drop to the baseline for partially resolved peaks. An example of correct baseline is given in Figs. A3.1 and A3.2.

34.4 *Identification*— Each peak is identified by matching the retention time with that of compounds listed in Table 11 or Table 12 and standard chromatogram given in Fig. A3.1 or A3.2. A specific software using the data of Table 11 or Table 12 can be employed. If an oxygenate has been determined by Test Methods D 4815 or D 5599 and is not in the table, it is necessary to prepare a mixture of a weighed amount of this oxygenate in a known spark-ignition engine fuel to know its retention time and to determine its response factor and then add it to the table.

#### **35.** Calculation of Results

35.1 Calculation of % (m/m) of Each Compound Without

*Co-elution and Not Corrected for Co-elutions*— % (m/m) of each component without co-elution and no corrected co-elutions is calculated according to the Eq 22.

$$C_{i'} = \frac{Ai Bi}{\sum_{i=0}^{i=n} (Ai Bi + A_{int} B_{int})} 100$$
(22)

where:

- $C_{i'}$  = % (m/m) of compound *i* without co-elution and no correction of co-elutions,
- Ai = peak area of compound *i* without co-elution (benzene, toluene, and oxygenates),
- $A_{int}$  = peak area of compounds co-eluting (benzene, toluene and oxygenates),
- $B_i$  = response factor for component *i* (given in Tables A3.1 or A3.2), and
- $B_{int}$  = response factor for components co-eluted with benzene, toluene, and oxygenates.

35.2 Calculation of Components Co-eluted with Benzene, Toluene, and Oxygenates—Benzene, toluene contents are determined by Test Methods D 3606 or D 4420 or Test Method D 5580 oxygenates contents are determined by Test Methods D 4815 or D 5599. The % (m/m) of components coeluted with benzene, toluene and oxygenates is calculated according the Eq 23.

$$C_{coeluted} = C_{int.} 0.01 \left[ 100 - \sum \left( C_{ext.} - C_{ext.} \times \frac{B_{int.}}{B_{ext.}} \right) \right] - C_{ext.} \times \frac{B_{int.}}{B_{ext.}}$$
(23)

where:

$C_{coeluted}$	= $\%$ (m/m) of component eluted with benzene,					
	toluene, or oxygenates,					
$C_{int}$	= $\%$ (m/m) calculated with the Eq 22 for the					

- $C_{ext}$  = % (m/m) of benzene, toluene, or oxygenates
- determined by other method, and
- $B_{ext}$  = response factor of benzene, toluene or oxygenates.

35.3 *Calculation of Other Components*—% (m/m) of other components is calculated using Eq 24.

$$C_i = C_{i'} \frac{100 - \sum C_{coeluted} - \sum C_{ext.}}{\sum C_{i'}}$$
(24)

#### 36. Report

36.1 Report the content of each component as % (m/m) to the nearest 0.01 %.

#### 37. Precision<sup>8</sup>

37.1 *Individual Components*—The precision of this test method was determined by a statistical analysis of interlaboratory test results. It applies only to a range of 0.1 to 15 % (m/m), for all components with a resolution greater than 1.0 and without co-elution with oxygenate components. When two components of the same hydrocarbon type have a resolution less than 1.0, the precision can be applied by adding the concentration of two components. The precision is the same for all:

37.1.1 Light components (saturates and olefins) with a carbon number of  $C_4$  and  $C_5$ 

37.1.2 Saturates and olefins with a range of carbon number of  $C_6$  to  $C_{12}$  aromatics.

37.1.3 This precision is as follows:

37.1.3.1 *Repeatability*— The difference between successive test results, obtained by the same operator with the same apparatus under constant operating conditions on identical test material, in the normal and correct operation of the test method, would exceed the value given in the Table 12 in only one case in twenty.

37.1.3.2 *Reproducibility*—The difference between two single and independent results, obtained by different operators in different laboratories on nominally identical test material, in the normal and correct operation of the test method, would exceed the values given in the Table 13 in only one case in twenty.

#### 38. Keywords

38.1 detailed hydrocarbon analysis; DHA; gas chromatography; gasoline; hydrocarbons; open tubular; oxygenates; spark ignition engine fuels

#### TABLE 13 Repeatability and Reproducibility for Individual Components

	Range of Carbon	Range % (m/m)	Repeatability X (% (m/m))	Reproducibility X (% (m/m))
Light components	C <sub>4</sub> - C <sub>5</sub>	0.1 - 14	0.04  imes X	0.16  imes X
Paraffins Naphthenes Olefins	C <sub>6</sub> - C <sub>12</sub> C <sub>6</sub> - C <sub>8</sub> C <sub>6</sub> - C <sub>8</sub>	0.1 - 11.5 0.1 - 3 0.1 - 1	0.01 + 0.03 × X	0.04 + 0.07 × X
Aromatics	C <sub>6</sub> - C <sub>12</sub>	0.1 - 14	$0.05 + 0.02 \times X$	0.1 + 0.06 $ imes$ X

#### ANNEXES

#### (Mandatory Information)

# A1. PROCEDURE FOR ADJUSTING THE SELECTIVITY OF A DHA DIMETHYLPOLYSILOXANE OPEN TUBULAR COLUMN

A1.1 The successful application of this test method is highly dependent upon the selectivity of the column used. New 100 m  $\times$  0.25 mm 0.5 µm 100 % dimethylpolysiloxane open tubular fused silica columns will likely not have sufficient selectivity for aromatics to function properly. Critical to the successful analysis of *reformulated* and oxygenated spark engine motor fuels is column inertness and component selectivity. Inertness of the primary 100 m column affects the retention and adsorption of the oxygenates such as alcohols and ethers, while selectivity for the aromatic compounds is controlled by the liquid phase. Until adequate commercial columns are available, it will be necessary to slightly increase the column selectivity, which is accomplished by the addition of a short precolumn containing a moderately selective liquid phase.

A1.2 Prior to making any precolumn additions to the 100 m 100 % dimethylpolysiloxane capillary column, determine that the main column meets the column specifications outlined in 6.4.1 and determined in Section 9. Section 9 describes the preliminary evaluation of the 100 m 100 % dimethylpolysiloxane capillary column, using a 35° isothermal analysis to determine the basic column characteristics of efficiency, retention factor, inertness, and selectivity. Figs. A1.1-A1.3 provide examples of the column quality specification determinations. These determinations may also be made with a precolumn attached, since the precolumn has little if any affect on the results. Fig. A1.4 illustrates that the addition of different lengths of precolumn has negligible influence on the retention characteristics of oxygenated compounds. Poor peak shape and resolution of these the result of an active injector liner or packing, or both, material in the injector liner. An increase in retention of the oxygenates is likely due to column activity. The relative position of the oxygenates to the hydrocarbons is dependent upon column temperature, thus a faulty column

oven temperature control could also result in shifted peaks.

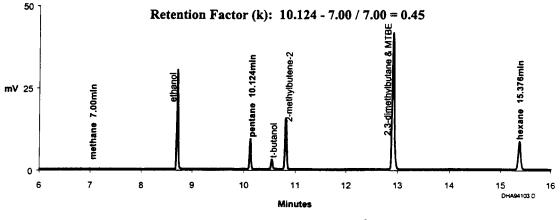
A1.3 When necessary, a precolumn is added to the primary 100 m column to adjust the column selectivity for aromatic compounds. Precolumns that have been used successfully are variable lengths of 0.25 mm internal diameter fused silica open tubular column containing a 1.0  $\mu$ m film thickness of 5 % phenyl dimethylpolysiloxane. The film thickness is likely not critical, only the total amount of phase. Lengths ranging from one to more than 3 m have been necessary to provide sufficient selectivity, depending on the initial selectivity of the methyl silicone column used. One meter of 1.0  $\mu$ m of 0.1 % phenyl methyl silicone liquid phase.

A1.4 Figs. A1.5-A1.8 illustrate the resolution of the methylcyclopentene-1 and benzene pair with a new column and 1, 2, and 3 m of precolumn. The key segment of the chromatogram is expanded to better illustrate the resolution of this component pair.

A1.5 The preliminary evaluation of the 100 m column will provide the user with information regarding the initial length of precolumn with which to start the tuning process. Dependent upon the methylcyclopentene-1 and benzene resolution, an initial precolumn of between 1 and 4 m is selected; which ever provides a resolution greater than 1.2.

A1.6 The final tuning will consist of reducing the precolumn length, probably in increments of 0.25 m, until the proper resolution is achieved between 2,3,3-trimethylpentane and toluene, and 1,4-dimethylbenzene and 2,3-dimethylheptane; using the actual analysis temperature conditions.

A1.7 Fig. A1.9 illustrates graphically the effect of different lengths of precolumn attached to the same 100 m column. The



Note 1—Efficiency (n):  $5.545 (10.124/0.032)^2 = 555 016$ FIG. A1.1 Column Retention Factor Calculation (9.1)

### 🕀 D 6623

```
Efficiency (n): 5.545 (10.124 / 0.032)<sup>2</sup> = 555,016
Resolution (R): 2(10.817 - 10.547) / 1.699(0.034+0.034) = 4.673
```

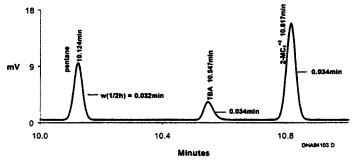


FIG. A1.2 Column Efficiency and Resolution Calculations (9.2 and 9.3)

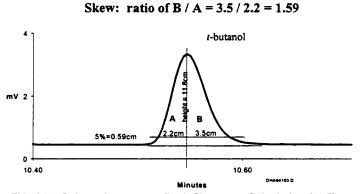


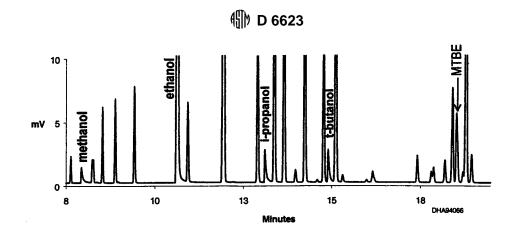
FIG. A1.3 Column Inertness – Peak Skewness Calculation (11.5)

key component separations are shown. These analyses were made using the conditions given in Table 3. In this case, the use of the 1.25 m precolumn provides the best compromise for the three key separations.

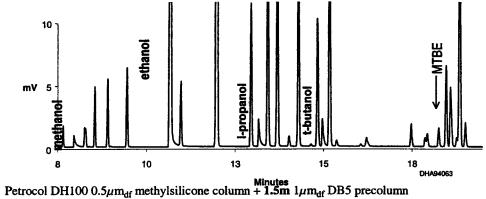
A1.8 Fig. A1.10 illustrates the use of different lengths of precolumn to achieve the specified selectivity for three different 100 m columns. The final precolumn length will provide adequate resolution of all three of the key separations.

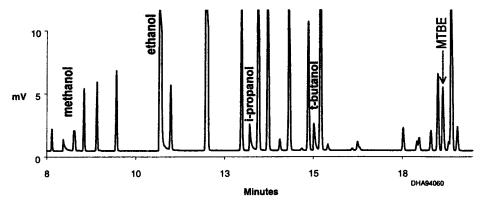
A1.9 Figs. A1.11-A1.17 illustrate typical chromatographic elution.

A1.10 Table A1.1 provides the data for the physical constants used in the cooperative study. Table A1.2 presents data on the analyses of various refinery samples.



Petrocol DH100  $0.5\mu m_{df}$  methylsilicone column + 1.25m  $1\mu m_{df}$  DB5 precolumn





Petrocol DH100 0.5 $\mu$ m<sub>df</sub> methylsilicone column + 2.0m 1 $\mu$ m<sub>df</sub> DB5 precolumn FIG. A1.4 Oxygenates Separations – Effect of Different Precolumn Lengths

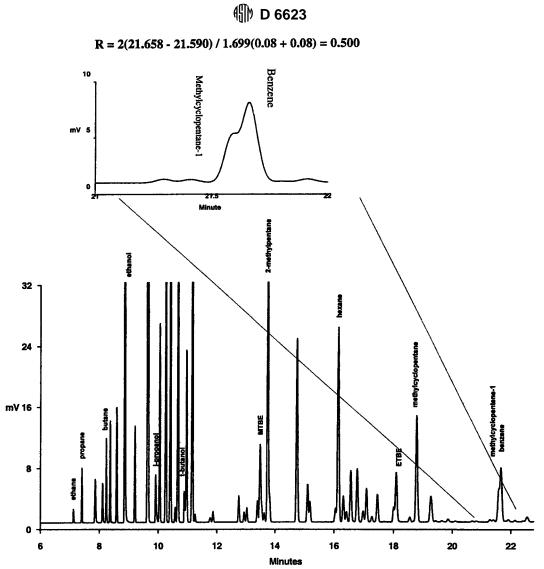
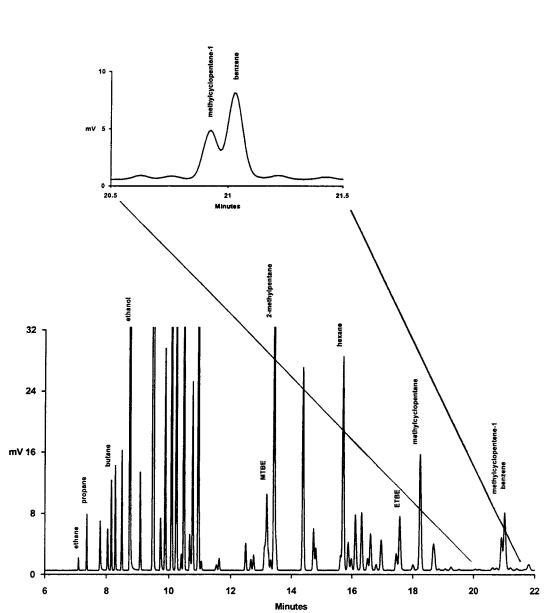
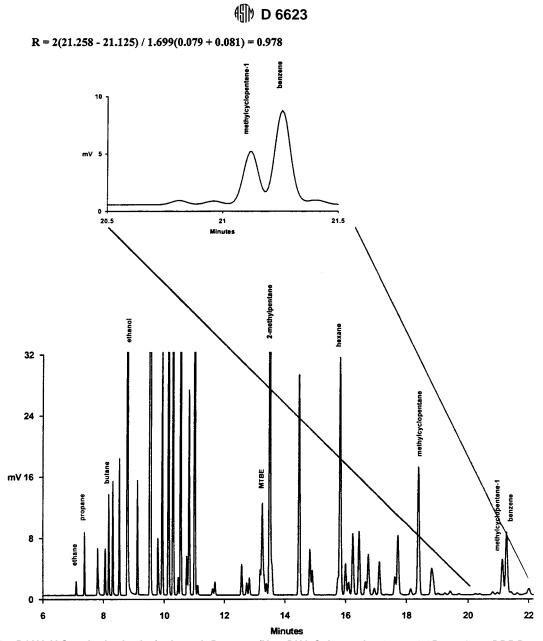


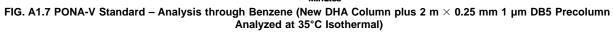
FIG. A1.5 PONA-V Standard – Analysis through Benzene (New DHA Column Analyzed at 35°C Isothermal)



 $\mathbf{R} = 2(21.025 - 20.925) / 1.699(0.076 + 0.081) = 0.750$ 

FIG. A1.6 PONA-V Standard – Analysis through Benzene (New DHA Column plus 1 m  $\times$  0.25 mm 1  $\mu m$  DB5 Precolumn Analyzed at 35°C Isothermal)





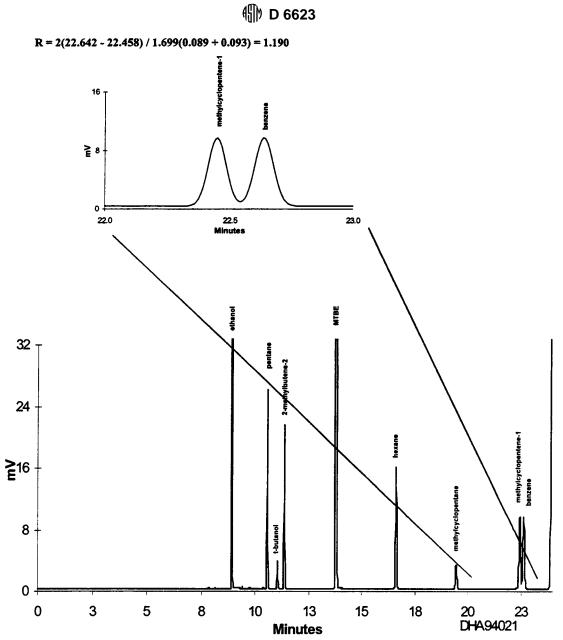


FIG. A1.8 DHA Calibration Standard – Analysis through Benzene (New DHA Column plus 3 m  $\times$  0.25 mm 1  $\mu$ m DB5 Precolumn Analyzed at 35°C Isothermal)

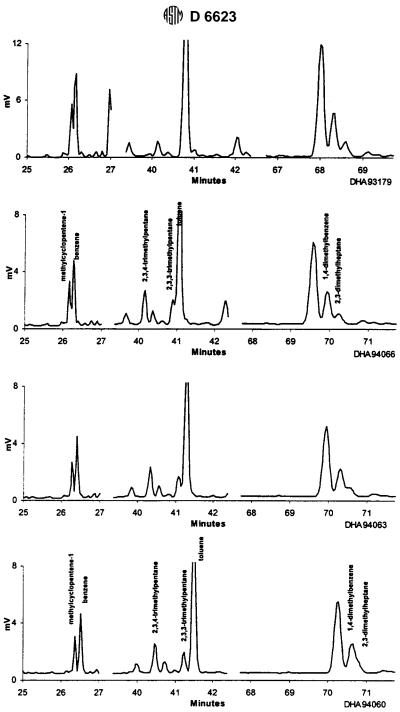
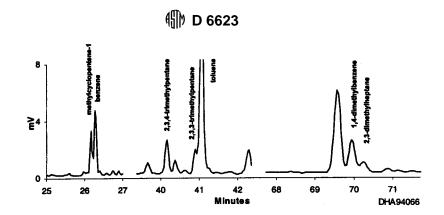
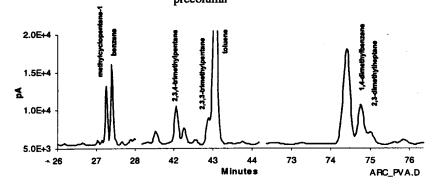


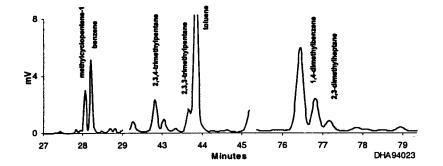
FIG. A1.9 Key Separations – Effect of Different Precolumn Lengths (Same Primary Column. Conditions according to Table 3 Top to Bottom - 1.00m, 1.25m, 1.50m, and 2.00m DB5 precolumn)



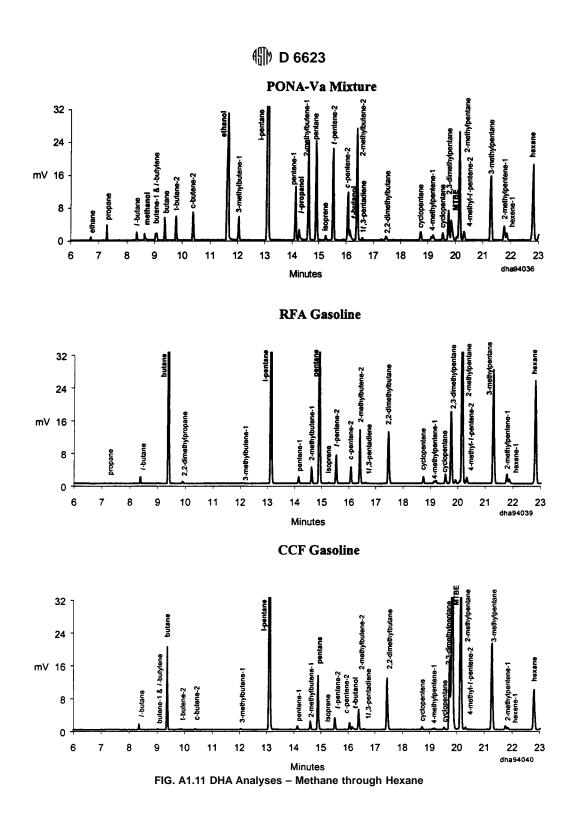
(Old) Petrocol DH100  $0.5\mu m_{df}$  methylsilicone column + 1.25m  $1\mu m_{df}$  DB5 precolumn

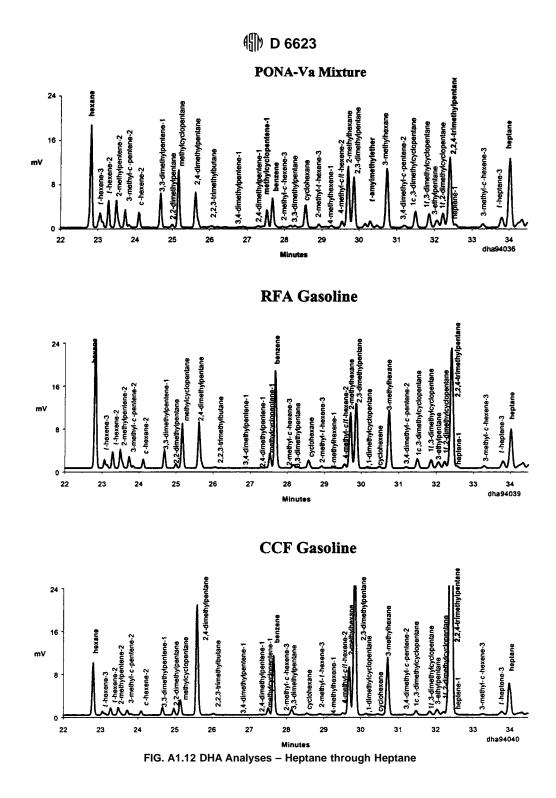


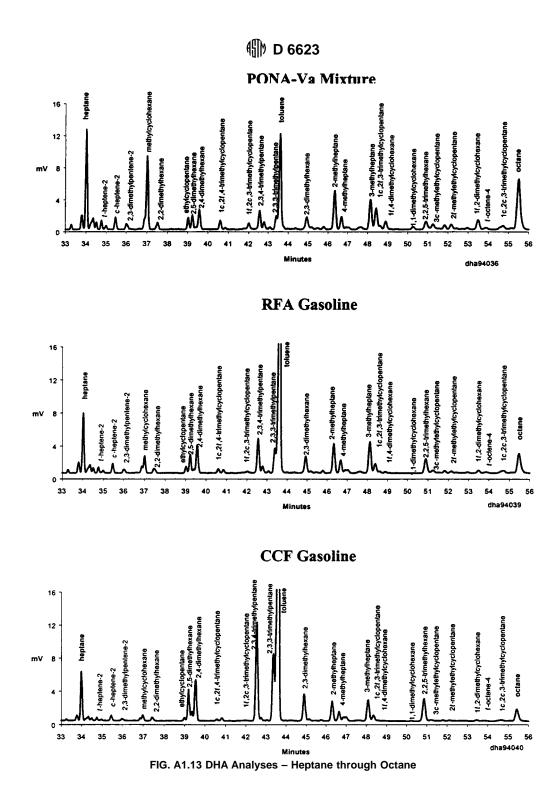
Petrocol DH100  $0.5\mu m_{df}$  methylsilicone column + 2.4m  $1\mu m_{df}$  DB5 precolumn

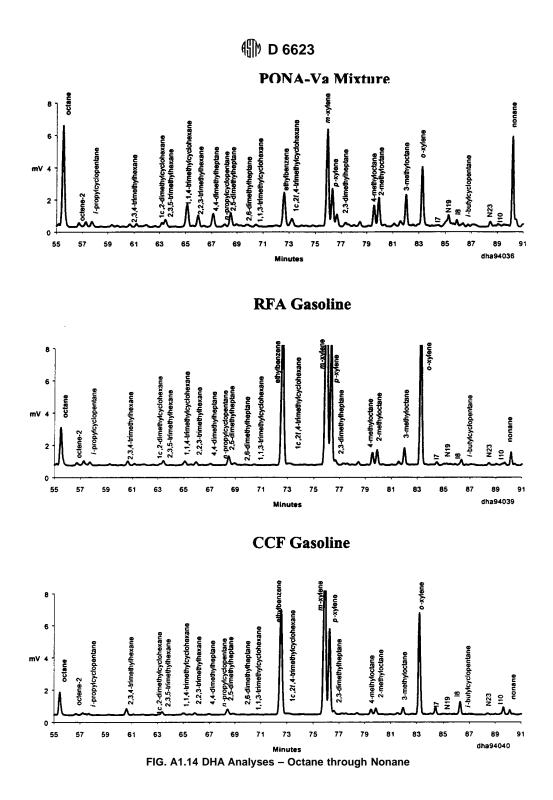


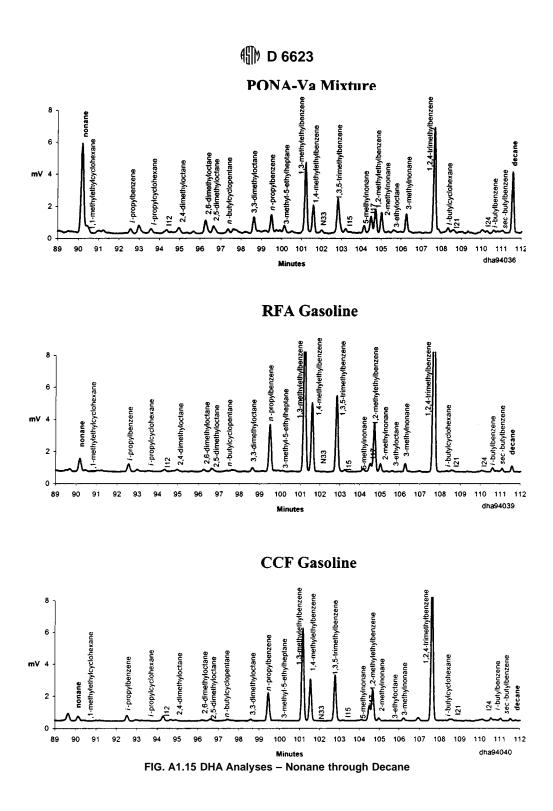
 $100m \ge 0.25mm$  HP  $0.5\mu m_{df}$  methylsilicone column + 3.0m  $1\mu m_{df}$  DB5 precolumn FIG. A1.10 Key Separations – Tuning of Different Columns (Conditions according to Table A3 Table ? - DHA Component Data)

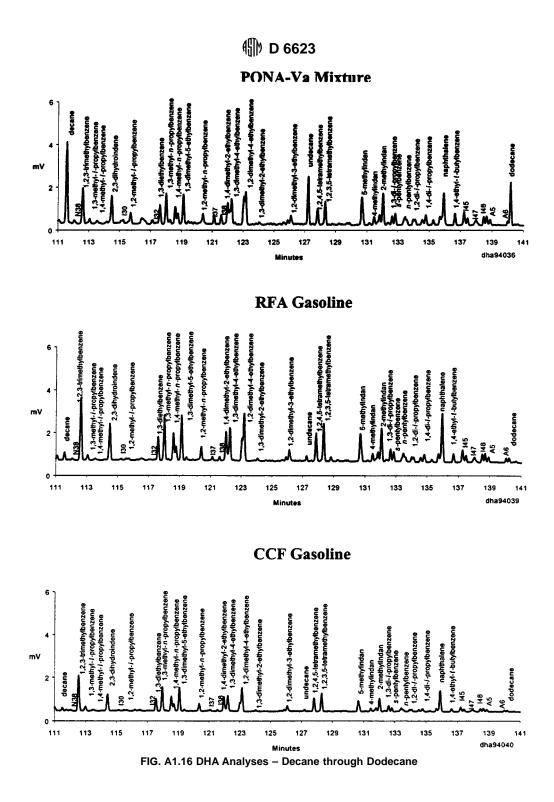


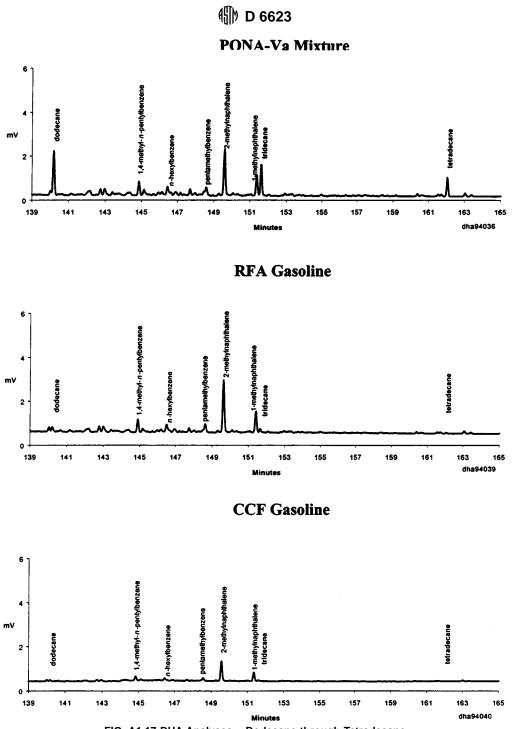














#### 🚯 D 6623

#### TABLE A1.1 DHA Component Data

NOTE 1—These data consist of the current physical constants used in the cooperative study. The average retention index are those accumulated in a ruggedness test of the "tuning" process. The RFA and CCF gasoline data are the averages determined in the cooperative study. RFA is an industry average regular gasoline and CCF is a California Certification Fuel (reformulated gasoline).

NOTE 2—Components known to co-elute are indicated with an asterisk preceding the name. Unknown components whose group type are known are named with a letter (that is, O for olefin and a consecutive number. If consecutive numbers are missing, they have been identified by name.

					RFA	Gasoline		CCF	<b>Gasoline</b>	
Component	Ave. RI	RRF	MW	Rel. Den.	Min.	INDEX	Mass%	Min.	INDEX	Mass%
methane	100.00	1.121	16.043	0.2600						
ethylene	178.10	0.980	28.054	0.3000						
ethane	200.00	1.050	30.070	0.3399					_	
propylene	284.00	0.980	42.081	0.5053				7.173	293.43	0.000
propane	300.00	1.027	44.097	0.5005	7.270	300.32	0.003	7.266	299.79	0.003
i-butane	366.15	1.015	58.124	0.5572	8.266	365.46	0.088	8.262	365.29	0.078
methanol	378.82	3.148	32.040	0.7914				8.506		0.021
butene-1	390.72	0.980	56.108	0.5951				8.893	390.31	0.019
isobutylene	391.51	0.980	56.108	0.5951						
1,3-butadiene	394.93	0.945	54.092	0.6211						
n-butane	400.00	1.015	58.124	0.5788	9.195	400.00	4.637	9.193	400.00	1.201
vinyl acetylene	409.00	1.100	54.090	0.6500						
t-butene-2	412.09	0.980	56.108	0.6042	9.441	411.72	0.002	9.567	412.10	0.013
2,2-dimethylpropane	415.10	1.008	72.151	0.5910	9.670	415.09	0.036	9.666	415.05	0.017
c-butene-2	427.74	0.980	56.108	0.6213	9.983	427.70	0.004	10.128	427.73	0.018
1,2-butadiene	450.00	0.945	54.092	0.6520						
ethanol	455.33	2.193	46.070	0.7890	11.063	452.52	0.006			
3-methylbutene-1	460.84	0.980	70.135	0.6272	11.670	460.81	0.010	11.665	460.76	0.020
01	469.00	0.980	70.135	0.6300	12.030	470.03	0.005			
02	474.00	0.980	70.135	0.6300						
i-pentane	477.45	1.008	72.151	0.6196	12.653	477.15	4.773	12.650	477.13	7.163
*acetone	477.55	1.850	58.080	0.7899				12.649		0.134
1,4-pentadiene	481.18	0.952	68.119	0.6607				13.464	482.77	0.005
?	483.00	· •			13.122	486.32	0.014	12.675	482.80	0.003
butyne-2	488.00	0.945	54.092	0.6910						
pentene-1	490.83	0.980	70.135	0.6405	13.616	490.86	0.152	13.613	490.85	0.091
i-propanol	493.38	1.400	60.110	0.8000						
2-methylbutene-1	496.66	0.980	70.135	0.6504	14.074	496.73	0.334	14.071	496.72	0.185
n-pentane	500.00	1.008	72.151	0.6262	14.341	500.00	3.627	14.339	500.00	1.094
isoprene	506.02	0.952	68.119	0.6809	14.666	506.00	0.013	14.664	505.98	0.009
?	508.00				14.644	508.07	0.003			
t-pentene-2	510.56	0.980	70.135	0.6482	14.917	510.41	0.653	14.916	510.41	0.285
3,3-dimethylbutene-1	516.79	0.980	70.135	0.6500	15.277	516.60	0.011	15.141	516.58	0.004
c-pentene-2	519.53	0.980	70.135	0.6556	15.439	519.25	0.378	15.438	519.28	0.160
t-butanol	521.64	1.154	74.120	0.7887				15.468	522.58	0.065
?	522.40							16.198	522.66	0.038
2-methylbutene-2	524.92	0.980	70.135	0.6623	15.765	524.49	1.100	15.763	524.51	0.461
1t,3-pentadiene	527.97	0.952	68.119	0.6760	15.960	527.59	0.022	15.956	527.56	0.015
3-methylbutadiene-1,2	535.00	0.952	68.120	0.6500						

TABLE A1.1 Continued

Component	Ave. RI	RRF	MW	Rel. Den.	RFA Min.	Gasoline INDEX	Mass%	CCF Min.	Gasoline INDEX	Mass%
cyclopentadiene	538.05	0.938	67.100	0.6500	16.478	537.58	0.004	16.475	537.57	0.003
2,2-dimethylbutane	540.54	1.004	86.178	0.6491	16.779	539.78	1.102	16.776	539.75	1.106
1c,3-pentadiene	541.90	0.952	68.119	0.6910						
?	543.00			ĺ	16.895	543.44	0.006			
05	547.70	0.980	70.135	0.6500						
06	549.70	0.980	70.135	0.6500						····
cyclopentene	557.21	0.952	68.119	0.7720	18.026	556.65	0.160	18.025	556.67	0.070
n-propanol	560.00	1.400	60.110	0.8035			-			
4-methylpentene-1	562.02	0.980	84.162	0.6673	18.411	561.26	0.050	18.402	561.42	0.021
3-methylpentene-1	562.81	0.980	84.162	0.6637	18.468	562.21	0.083	18.469	562.26	0.032
cyclopentane	566.84	0.980	70.135	0.7454	18.811	566.40	0.216	18.813	566.45	0.052
2,3-dimethylbutane	569.24	1.004	86.178	0.6616	19.003	568.67	1.723	19.001	568.69	1.655
methyl-t-butylether	570.65	1.417	88.150	0.7405				19.110	570.03	11.282
4-methyl-c-pentene-2	571.00	0.980	84.162	0.6741	19.154	570.47	0.113			
2,3-dimethylbutene-1	572.67	0.980	84.162	0.6830	19.306	572.01	0.048	19.520	572.52	0.028
2-methylpentane	573.70	1.004	86.178	0.6531	19.388	573.19	5.145	19.389	573.23	3.967
4-methyl-t-pentene-2	575.47	0.980	84.162	0.6736	19.542	574.94	0.167	19.546	575.03	0.083
08	578.00	0.980	84.162	0.6736	20.042		0.002	19.893		0.002
2-methyl-1,4-pentadiene	579.00	0.956	82.146	0.6940	20.078		0.002			
?	581.00							20.002		0.002
1,5-hexadiene	581.90	0.956	82.146	0.6923	20.123	581.47	0.002	20.210		0.011
2	583.90				20.250	583.99	0.002			
3-methylpentane	585.52	1.004	86.178	0.6643	20.477	585.25	2.589	20.476	585.25	2.189
2-methylpentene-1	590.19	0.980	84.162	0.6848	20.933	590.01	0.241	20.934	590.05	0.103
hexene-1	591.06	0.980	84.162	0.6780	21.021	590.91	0.127	21.021	590.94	0.059
011	592.00	0.980	84.162	0.6780						0.057
i-butanol	593.50	1.337	74.120	0.8030						
?	596.00				21.474	596.35	0.007			
lc/L4-hexadiene	597.14	0.956	84.146	0.7000	21.571	597.22	0.004			
2-ethylbutene-l	598.95	0.980	84.162	0.6944						
n-hexane	600.00	1.004	86.178	0.6594	21.937	600.00	2.598	21.935	600.00	1.057
diisopropylether	601.90	1.100	102.180	0.7241			2.570			1.007
t-hexene-3	602.83	0.980	84.162	0.6821	22.169	602.83	0.191	22.170	602.86	0.080
c-hexene-3	603.56	0.980	84.162	0.6847	22.258	603.60	0.063	22.234	603.65	0.028
t-hexene-2	605.44	0.980	84.162	0.6827	22.382	605.40	0.347	22.383	605.43	0.157
2-methylpentene-2	607.86	0.980	84.162	0.6912	22.583	607.77	0.462	22.584	607.80	0.193
4-methylcyclopentene	609.00			0.0712	21.685	608.90	0.113	22.589	608.65	0.047
3-methyl-c-pentene-2	610.54	0.980	84.162	0.6980	22.816	610.51	0.240	22.817	610.54	0.102
3-methylcyclopentene	611.61	0.980	82.146	0.7622	22.920	611.74	0.240	22.817	611.77	0.102
013	613.08	0.930	84.162	0.6920	22.720	011./4	0.055	22.721	011.77	0.023
c-hexene-2	614.67	0.980	84.162	0.6920	23.171	614.60	0.194	23.172	614.63	0.088
014	617.06	0.980	84.162	0.6920	23.007	617.10	0.194	23.172	617.08	0.088
ethyl-t-butylether	619.00	1.342	102.180	0.8920	25.007	017.10	0.004	23.000	017.08	0.002
3,3-dimethylpentene-1	620.91	0.980	98.189	0.7019	23.722	620.77	0.371	23.723	620.80	0.158
	620.91	0.980	84.162	0.7019	23.603	620.77	0.371	23.723		0.158
3-methyl-t-pentene-2 2-butanol	622.11	1.295	74.102	0.7023	25.005	022.17	0.000	23.480	622.19	0.003
z-outanoi	022.40	1.293	74.120	V.8U8U					i	

TABLE A1.1 Continued

Component	Ana DI	RRF	M	Bal Day 1		Gasoline INDEX			Gasoline	
Component	Ave. RI		MW	Rel. Den.	Min.		Mass%	Min.	INDEX	Mass%
2,2-dimethylpentane	624.17	1.000	100.205	0.6738	24.025	624.11	0.084	24.024	624.12	0.128
methylcyclopentane	625.86	0.980	84.162	0.7486	24.189	625.88	0.963	24.190	625.91	0.355
cyclic diolefin or triolefin	627.00	0.957	82.140	0.7092						
2,4-dimethylpentane	630.60	1.000	100.205	0.6727	24.622	630.47	1.036	24.623	630.48	2.437
2,3,3-trimethylbutene-1	631.00	0.980	98.189	0.7092						
cyclic diolefin or triolefin	632.90	0.957	82.140	0.7092	24.846	632.82	0.010	24.844	632.80	0.008
?	634.20				25.835	634.14	0.009			
2,2,3-trimethylbutane	634.86	1.000	100.205	0.6901	25.049	634.91	0.031	25.050	634.93	0.038
?	636.30				25.186	636.30	0.007	25.091	636.33	0.004
cyclic diolefin or triolefin	638.30	0.957	82.140	0.7092	25.380	638.26	0.008	25.378	638.27	0.005
017	641.97	0.980	84.160	0.7039	25.745	641.92	0.005	25.622	642.14	0.002
3,4-dimethylpentene-1	642.87	0.980	98.189	0.7022	25.846	642.92	0.014	25.845	642.92	0.008
4,4-dimethyl-c-pentene-2	646.65	0.980	98.189	0.7039	26.223	646.57	0.024	26.224	646.61	0.011
2,4-dimethylpentene-1	647.67	0.980	98.189	0.6988	26.332	647.63	0.021	26.334	647.65	0.011
diolefin	647.70	0.957	82.140	0.6988						
1-methylcyclopentene	648.71	0.957	82.146	0.7795	26.443	648.69	0.374	26.444	648.72	0.180
benzene	649.92	0.910	78.114	0.8789	26.580	649.98	1.969	26.579	649.99	1.242
3-ethylpentene-1	650.00	0.980	98.189	0.7005						
*n-butanol	650.02	1.295	74.120	0.8000						
3-methylhexene-1	650.95	0.980	98.189	0.6959	26.420	651.56	0.029	26.434	651.55	0.015
2-methyl-c-hexene-3	652.60	0.980	98.189	0.6980	27.081	652.56	0.018	27.059	652.59	0.009
3,3-dimethylpentane	654.43	1.000	100.205	0.6932	27.057	654.47	0.094	27.055	654.46	0.139
5-methylhexene-1	655.56	0.980	98.189	0.6965	27.198	655.83	0.031	26.985	656.10	0.016
?	656.93				28.233	656.74	0.014	27.752	656.78	0.007
cyclohexane	657.81	0.980	84.162	0.7785	27.440	657.97	0.225	27.445	658.05	0.050
2-methyl-t-hexene-3	661.03	0.980	98.189	0.6941	27.763	660.87	0.057	27.766	660.91	0.027
diolefin (hexadiene)	661.30	0.980	98.189	0.6941	27.946	661.74	0.007	27.794		0.003
2-ethyl-3-methylbutene-1	662.60	0.980	98.189	0.7135	27.941	662.47	0.018	27.944	662.51	0.009
4-methylhexene-1	663.81	0.980	98.189	0.7030	28.087	663.77	0.040	28.089	663.80	0.019
4-methyl-t/c-hexene-2	666.23	0.980	98.189	0.7040	28.357	666.13	0.107	28.361	666.18	0.051
2-methylhexane	667.61	1.000	100.205	0.6786	28.510	667.45	1.342	28.518	667.54	1.236
2,3-dimethylpentane	668.84	1.000	100.205	0.6951	28.663	668.79	1.635	28.673	668.88	4.375
5-methyl-t-hexene-2	669.80	0.980	98.189	0.6971						
1,1-dimethylcyclopentane	671.25	0.980	98.189	0.7545	28.958	671.32	0.045	28.961	671.35	0.042
t-amylmethylether	672.48	1.318	102.180	0.7517				28.973		0.002
cyclohexene	673.69	0.956	82.146	0.8110	29.254	673.82	0.058	29.255	673.84	0.032
3-methylhexane	675.89	1.000	100.205	0.6871	29.496	675.82	1.449	29.497	675.83	1.450
1,6-heptadiene	677.40	0.960	98.190	0.7500						···· · ···
3,4-dimethyl-c-pentene-2	679.46	0.980	98.189	0.7180	29.935	679.42	0.043	29.938	679.46	0.021
5-methyl-c-hexene-2	680.00	0.980	98.189	0.7060						
1c,3-dimethylcyclopentane	681.68	0.980	98.189	0.7448	30.225	681.78	0.261	30.228	681.82	0.114
1t,3-dimethylcyclopentane	684.37	0.980	98.189	0.7488	30.567	684.51	0.228	30.572	684.54	0.104
3-ethylpentane	685.98	1.000	100.205	0.6981	30.751	685.96	0.202	30.757	686.01	0.169
1t,2-dimethylcyclopentane	687.07	0.980	98.189	0.7514	30.911	687.21	0.185	30.921	687.30	0.085
2,2,4-trimethylpentane	688.48	0.998	114.232	0.6919	31.086	688.57	3.273	31.115	688.81	9.481
heptene-1	688.60	0.980	98.189	0.6970	21.000				000.01	2.401
2-ethylpentene-1	689.58	0.980	98.189	0.6970	31.231	689.58	0.059			

#### 

TABLE A1.1 Continued

					RFA	Gasoline		CCF	Gasoline	
Component	Ave. RI	RRF	MW	Rei. Den.	Min.	INDEX	Mass%	Min.	INDEX	Mass%
1,5-heptadiene	691.60	0.960	93.168	0.7500						
025	692.89	0.980	98.189	0.6900	31.502	692.93	0.007	31.422	692.95	0.004
3-methyl-c-hexene-3	694.82	0.980	98.189	0.7181	31.912	694.87	0.070	31.913	694.88	0.034
?	696.80							31.826	696.87	0.004
t-heptene-3	698.39	0.980	98.189	0.7026	32.392	698.43	0.250	32.393	698.44	0.126
n-heptane	700.00	1.000	100.205	0.6837	32.605	700.00	1.164	32.604	700.00	0.996
c-heptene-3	701.00	0.980	98.189	0.7028						
2-methyl-2-hexene	701.30	0.980	98.189	0.7126						***
3-methyl-c-hexene-2	702.30	0.980	98.189	0.7126	32.916	702.07	0.283	32.917	702.08	0.139
3-methyl-t-hexene-3	702.99	0.980	98.189	0.6941	33.064	703.05	0.103	33.065	703.06	0.049
t-heptene-2	704.58	0.980	98.189	0.7057	33.306	704.63	0.124	33.307	704.64	0.063
3-ethylpentene-2	705.96	0.980	98.189	0.7249	33.526	706.06	0.065	33.527	706.07	0.030
c-heptene-2	708.82	0.980	98.189	0.7116	33.974	708.92	0.221	33.990	709.04	0.129
3-methyl-t-hexene-2	709.50	0.980	98.189	0.7188						
O28	710.53	0.980	98.189	0.7188						
2,3-dimethylpentene-2	712.07	0.980	98.189	0.7322	34.488	712.18	0.123	34.488	712.17	0.059
3-ethylcyclopentene	713.22	0.980	96.173	0.7830	34.789	713.45	0.010	34.562	713.41	0.004
029	715.67	0.980	98.189	0.7190	35.083	715.85	0.018	35.084	715.86	0.009
1c,2-dimethylcyclopentane	717.13	0.980	98.189	0.7322	35.329	717.35	0.138	35.331	717.36	0.060
methylcyclohexane	717.89	0.980	98.189	0.7694	35.451	718.09	0.380	35.452	718.09	0.139
O30	719.00	0.980	98.189	0.7322	35.359	720.75	0.079			· · ·
2,2-dimethylhexane	720.70	0.998	114.232	0.6953	35.884	720.70	0.117	35.854	720.51	0.099
*1,1,3-trimethylcyclopentane	720.72	0.980	112.216	0.7482						
032	721.00	0.980	98.189	0.7322						
O33	722.00	0.980	112.216	0.7322						
034	723.00	0.980	112.216	0.7322						
O35	724.35	0.980	98.189	0.7322	36.531	724.50	0.013	36.398	724.50	0.005
O36	726.26	0.980	98.189	0.7322	36.872	726.47	0.010	36.652	725.97	0.010
?	727.00							36.637	726.09	0.003
ethylcyclopentane	728.90	0.980	98.189	0.7664	37.342	729.16	0.146	37.381	729.09	0.072
2,5-dimethylhexane	730.05	0.998	114.232	0.6935	37.522	730.17	0.422	37.523	730.17	0.693
2,2,3-trimethylpentane	730.90	0.998	114.232	0.7160	37.775	730.96	0.064	37.682	731.06	0.188
2,4-dimethylhexane	731.84	0.998	114.232	0.7003	37.846	731.99	0.697	37.848	731.98	1.056
?	733.53				38.081	733.63	0.011	37.823		0.007
037	735.18	0.980	98.189	0.7322	38.047	735.41	0.004	38.027	735.34	0.003
1c,2t,4-trimethylcyclopentane	737.11	0.980	112.216	0.7634	38.824	737.36	0.102	38.825	737.35	0.040
3,3-dimethylhexane	738.39	0.998	114.232	0.7100	39.052	738.59	0.077	39.053	738.59	0.07
038	740.43	0.980	98.189	0.7322	39.432	740.61	0.005	38.887	740.62	0.004
?	742.18				39.825	742.27	0.007	39.387	742.53	0.00
?	743.20				40.364	743.28	0.024	40.227	743.50	0.01
?	743.80				39.701	744.00	0.033	39.868	743.90	0.014
It,2c,3-trimethylcyclopentane	744.21	0.980	112.216	0.7704	40.162	744.46	0.077	40.163	744.44	0.03
039	745.34	0.980	98.189	0.7322				40.019	744.72	0.00
2,3,4-trimethylpentane	746.83	0.998	114.232	0.7190	40.667	747.06	0.862	40.678	747.11	2.585
11	747.91	0.998	114.232	0.7190	40.874	748.12	0.195	40.876	748.11	0.093
040	749.37	0.998	98.189	0.7190	41.157	749.56	0.058	41.160	749.54	0.032
V7V	/47.3/	0.900	70.109	0.7322	41.157	149.00	0.036	41.100	149.34	0.03

TABLE A1.1 Continued

						Gasoline			Gasoline	
Component	Ave. RI	RRF	MW	Rei. Den.	Min.	INDEX	Mass%	Min.	INDEX	Mass%
2,3,3-trimethylpentane	750.84	0.998	114.232	0.7262	41.539	751.10	0.525	41.470	751.10	1.716
toluene	751.77	0.920	92.143	0.8670	41.666	752.08	6.421	41.688	752.18	8.999
041	752.20	0.980	112.220	0.7322						
O42	753.63	0.980	112.220	0.7322	42.037	753.73	0.030	42.362	753.75	0.014
?	754.63				42.054	754.65	0.009	42.183	754.77	0.020
O43	755.33	0.980	112.220	0.7322	42.351	755.48	0.049	42.334	755.36	0.031
2,3-dimethylhexane	757.87	0.998	114.232	0.7121	42.890	758.08	0.508	42.898	758.11	0.812
2-methyl-3-ethylpentane	759.04	0.998	114.232	0.7121	43.139	759.28	0.060	43.149	759.31	0.062
1,1,2-trimethylcyclopentane	760.33	0.980	112.216	0.7725	43.380	760.44	0.045	43.379	760.42	0.025
O44	761.73	0.980	112.220	0.7322	43.709	761.99	0.076	43.712	761.97	0.041
O45	762.20	0.980	112.220	0.7322						
O46	763.00	0.980	112.220	0.7322						
2-methylheptane	764.14	0.998	114.232	0.6979	44.199	764.29	0.831	44.198	764.26	0.571
*2-ethylhexene-1	764.20	0.980	112.220	0.7650						
4-methylheptane	765.62	0.998	114.232	0.7046	44.521	765.78	0.362	44.521	765.75	0.266
3-methyl-3-ethylpentane	766.62	0.998	114.232	0.7121	44.753	766.83	0.084	44.750	766.80	0.104
3,4-dimethylhexane	767.18	0.998	114.232	0.7192	44.865	767.35	0.086	44.867	767.33	0.114
1c,2c,4-trimethylcyclopentane	768.95	0.980	112.216	0.7620	45.430	769.91	0.090	45.427	769.88	0.041
1c,3-dimethylcyclohexane	769.80	0.980	112.216	0.7625						
3-methylheptane	771.78	0.998	114.232	0.7058	45.880	771.92	0.911	45.877	771.88	0.651
1c,2t,3-trimethylcyclopentane	772.98	0.980	112.216	0.7704	46.135	773.05	0.291	46.127	772.98	0.185
3-ethylhexane	773.76	0.998	114.232	0.7136	46.360	774.03	0.055	46.362	774.01	0.022
1t,4-dimethylcyclohexane	774.89	0.980	112.216	0.7625	46.689	775.16	0.059	46.621	775.15	0.024
?	775.65				46.439	775.62	0.009			
1,3-octadiene	777.16	0.962	110.200	0.7650	47.117	777.33	0.011	46.298	777.29	0.006
O48	778.50	0.980	112.220	0.7322	46.756	779.08	0.004	46.542	779.02	0.003
1,1-dimethylcyclohexane	780.48	0.980	112.216	0.7809	47.922	780.76	0.009	47.413	780.75	0.005
2,2,5-trimethylhexane	782.93	0.996	128.259	0.7072	48.473	783.08	0.470	48.473	783.04	0.740
3c-ethylmethylcyclopentane	784.35	0.980	112.216	0.7670	48.831	784.57	0.130	48.833	784.53	0.060
2,6-dimethylheptene-1	785.55	0.980	126.240	0.7196	49.152	785.64	0.018	49.046	785.66	0.010
3t-ethylmethylcyclopentane	786.55	0.980	112.216	0.7670	49.366	786.75	0.081	49.369	786.74	0.036
2t-ethylmethylcyclopentane	787.86	0.980	112.216	0.7690	49.679	788.03	0.071	49.682	788.00	0.036
*octene-1	787.87	0.980	112.220	0.7650						
1,1-methylethylcyclopentane	788.78	0.980	112.216	0.7809	49.894	788.90	0.028	49.896	788.89	0.013
?	789.88				49.436	789.88	0.013	50.166	789.96	0.013
2.2.4-trimethylhexane	790.75	0.996	128.259	0.7392	50.384	790.88	0.046	50.386	790.86	0.020
1t,2-dimethylcyclohexane	792.77	0.980	112.216	0.7760	50.911	792.96	0.096	50.915	792.94	0.045
t-octene-4	794.21	0.980	112.216	0.7185	51.252	794.31	0.052	51.259	794.31	0.029
3,5,5-trimethylhexene-1	795.00	0.980	126.240	0.7196	50.669		0.002			
t-octene-3	796.00	0.980	112.216	0.7196		_				
1c,2c,3-trimethylcyclopentane	797.25	0.980	112.216	0.7792	52.033	797.34	0.151	52.042	797.34	0.080
1t,3-dimethylcyclohexane	798.80	0.980	112.216	0.7760	52.443	798.90	0.033	52.450	798.89	0.017
n-octane	800.00	0.998	114.232	0.7025	52.733	800.00	0.811	52.740	800.00	0.502
1c,4-dimethylcyclohexane	801.05	0.980	112.216	0.7828			0.011	02.740		0.502
3,3-dimethylheptene-1	802.50	0.980	126.240	0.7328						
octene-2	804.40	0.980	112.216	0.7196	53.872	804.52	0.065	53.885	804.54	0.035
Q50	805.50	0.980	112.216	0.7190	55.012	007.02	0.000	55.005		0.000

#### 

TABLE A1.1 Continued

					RFA	Gasoline		CCF	' Gasoline	
Component	Ave. RI	RRF	MW	Rel. Den.	Min.	INDEX	Mass%	Min.	INDEX	Mass%
12	806.39	0.996	128.259	0.7300	54.389	806.51	0.112	54.406	806.56	0.052
?	807.00							54.600	807.29	0.020
i-propylcyclopentane	808.06	0.980	112.216	0.7765	54.822	808.20	0.074	54.840	808.23	0.035
2,4,4-trimethylhexane	808.50	0.996	128.259	0.7392						
O52	810.62	0.980	126.240	0.7196	55.508	810.81	0.011	55.545	810.84	0.006
O53	813.47	0.980	126.240	0.7196	56.268	813.67	0.035	56.295	813.72	0.016
N1	815.02	0.980	112.216	0.7800	56.655	815.09	0.012	55.395	814.95	0.007
?	815.60				55.673		0.006			
2,2,3,4-tetramethylpentane	816.45	0.996	128.259	0.7389	57.221	816.59	0.009	56.554	816.50	0.005
2,3,4-trimethylhexane	818.10	0.996	128.259	0.7392	57.536	818.33	0.081	57.567	818.38	0.127
N2	819.93	0.980	112.216	0.7800	58.170	820.20	0.034	58.093	820.25	0.014
?	820.85				58.049	821.28	0.014	57.612	821.13	0.007
?	821.10				59.376	820.70	0.014	59.939	821.10	0.009
N3	822.29	0.980	112.216	0.7800	58.668	822.41	0.039	58.725	822.55	0.022
2,3,3-trimethylhexene-1	824.74	0.980	126.240	0.6826	59.404	824.98	0.017	59.582	825.08	0.010
?	825.00									
1c,2-dimethylcyclohexane	826.48	0.980	112.216	0.7962	59.179	826.84	0.023			
2,3,5-trimethylhexane	827.51	0.996	128.259	0.7219	60.088	827.38	0.122	60.141	827.50	0.084
?	828.95				60.649	828.50	0.006			
?	829.20							59.422		0.002
2,2-dimethylheptane	829.76	0.996	128.259	0.7105	59.233	829.20	0.012	59.294	829.15	0.005
?	831.80							60.231		0.004
1,1,4-trimethylcyclohexane	832.56	0.980	126.243	0.7722	61.689	832.81	0.104	61.744	832.94	0.049
N4	834.07	0.980	112.216	0.7800	62.028	833.97	0.021	62.098	834.13	0.014
?	834.40				60.862		0.013	60.851		0.008
2,2,3-trimethylhexane	834.96	0.996	128.259	0.7153	62.399	835.22	0.074	62.472	835.37	0.043
2,4-dimethylheptane	836.47	0.996	128.259	0.7153	62.878	836.79	0.011	61.246	836.60	0.005
4,4-dimethylheptane	838.68	0.996	128.259	0.7153	63.454	838.68	0.048	63.530	838.83	0.024
ethylcyclohexane	840.20	0.980	112.216	0.7839	62.675		0.004	62.624		0.003
n-propylcyclopentane	841.38	0.980	112.216	0.7763	64.307	842.00	0.008	62.897	841.45	0.004
*1c,3c,5-trimethylcyclohexane	841.40	0.980	126.243	0.7697						
2,5-dimethylheptane	842.63	0.996	128.259	0.7167	64.762	842.88	0.208	64.855	843.09	0.132
3,3-dimethylheptane	843.96	0.996	128.259	0.7256	65.189	844.25	0.059	65.283	844.44	0.032
3,5-dimethylheptane	845.02	0.996	128.259	0.7225	65.042	844.55	0.015	64.178		0.002
?	845.60							64.526		0.002
2,6-dimethylheptane	846.47	0.996	128.259	0.7089	65.987	846.73	0.023	64.434	846.51	0.007
?	847.00							64.667		0.002
1,1,3-trimethylcyclohexane	848.43	0.980	126.243	0.7870	66.612	848.67	0.024	66.718	848.90	0.011
2,4-dimethylheptene-1	849.43	0.980	126.240	0.6826	66.462	848.89	0.006	65.309	849.56	0.005
N7	850.89	0.980	112.216	0.7800	66.993	850.52	0.008	65.931	851.33	0.005
N8	852.36	0.980	112.216	0.7800	68.017	852.57	0.017	67.247	852.64	0.010
N10	853.04	0.980	126.240	0.7800						
ethylbenzene	854.65	0.927	106.168	0.8670	68.687	854.92	3.131	68.809	855.18	2.395
N11	854.70	0.980	126.240	0.7800	67.693		0.015			
1c,2t,4t-trimethylcyclohexane	856.34	0.980	126.243	0.7800	69.261	856.61	0.060	69.377	857.03	0.037
13	858.51	0.996	128.259	0.7300	70.138	858.77	0.016	68.290	858.74	0.011
?	859.00							68.711		0.002
2-methyloctene-1	859.80	0.980	126.240	0.6826	70.172	859.99	0.021	70.169	859.87	0.015

TABLE A1.1 Continued

<b>C</b>	Asia DX	DDF		D-) D	•	Gasoline		•	Gasoline	
Component	Ave. RI	RRF	MW	Rel. Den.	Min.	INDEA	Mass%	Min.	INDEX	Mass%
?	860.50	0.996	129 260	0 7200	70.240	960 79	0.011	69.131	861.10	0.002
14	860.89	0.990	128.259	0.7300	70.240	860.78	0.011	69.125	861.19	0.008
?	861.40	0.000		0 (00)	69.536	0/0.00	0.005	69.853	0/0.44	0.002
2-methyloctene-2	862.14	0.980	126.240	0.6826	71.310	862.00	0.014	69.565	862.44	0.009
N12	863.00	0.980	126.243	0.7800	72.374	863.22	0.017	70.111		0.005
N13	863.77	0.980	126.243	0.7800						
1,3-dimethylbenzene	864.22	0.927	106.168	0.8642	72.171	864.48	5.181	72.190	864.82	3.649
1,4-dimethylbenzene	865.20	0.927	106.168	0.8610	72.389	865.45	2.299	72.556	865.82	1.698
2,3-dimethylheptane	866.02	0.996	128.259	0.7260	71.154	866.59	0.111	72.052	866.55	0.088
3,4-dimethylheptane	867.94	0.996	128.259	0.7314	73.307	868.00	0.040	73.490	868.38	0.025
?	868.00							72.160		0.002
3,4-dimethylheptane	868.78	0.996	128.259	0.7314	73.584	868.75	0.041	73.782	869.18	0.023
N14	869.70	0.980	126.243	0.7800	74.035	869.96	0.018	72.336	870.12	0.009
15	870.95	0.996	128.259	0.7300	74.478	871.15	0.073	74.658	871.53	0.036
4-ethylheptane	872.73	0.996	128.259	0.7202	75.147	872.96	0.016	75.560	873.30	0.010
4-methyloctane	873.81	0.996	128.259	0.7202	75.557	874.05	0.237	75.727	874.35	0.104
2-methyloctane	874.76	0.996	128.259	0.7134	75.918	874.99	0.298	76.089	875.30	0.128
?	875.00							75.116		0.002
N15	876.00	0.980	126.243	0.7800	76.402	876.26	0.023	74.595	876.35	0.010
1c,2t,3-trimethylcyclohexane	877.98	0.980	126.243	0.7580	76.601	878.00	0.016	76.726	878.30	0.007
?	878.00				77.313	878.27	0.040	75.982		0.005
3-ethylheptane	879.11	0.996	128.259	0.7265	77.373	879.55	0.075	77.742	879.58	0.031
3-methyloctane	880.24	0.996	128.259	0.7205	78.034	880.47	0.336	78.185	880.70	0.144
?	881.04				80.286	881.32	0.016	76.824	881.25	0.004
1c,2t,4c-trimethylcyclohexane	881.67	0.980	126.243	0.7722	78.628	881.99	0.019	78.869	882.43	0.020
1,1,2-trimethylcyclohexane	882.78	0.980	126.243	0.8000	78.917	882.72	0.015			
1,2-dimethylbenzene	883.47	0.927	106.168	0.8802	79.328	883.76	2.652	79.453	883.89	1.784
?	884.87				77.949	884.74	0.015	77.734	884.66	0.004
16	885.34	0.996	128.259	0.7300	80.135	885.49	0.022	80.257	885.89	0.023
?	885.88				79.109		0.008			
17	886.38	0.996	128.259	0.7300	80.474	886.61	0.062	80.608	886.75	0.139
N18	887.87	0.980	126.243	0.7800	81.060	888.07	0.038	81.621	888.18	0.017
N19	888.36	0.980	126.243	0.7800	81.279	888.60	0.030	81.398	888.69	0.011
nonene-l	889.00	0.980	126.240	0.7684						
?	889.40				81.509	889.16	0.040	80.759	889.21	0.016
18	889.78	0.996	128.259	0.7300	81.888	890.09	0.024	81.476	889.94	0.011
N20	890.51	0.980	126.243	0.7800	85.070	890.70	0.111	86.286	890.45	0.010
19	891.29	0.996	128.259	0.7300	82.375	891.28	0.102	82.454	891.24	0.235
i-butylcyclopentane	892.11	0.980	126.243	0.7809	82.743	892.17	0.017	82.390	892.18	0.008
N21	892.96	0.980	126.243	0.7800	83.054	892.92	0.030	82.938	892.86	0.015
?	893.20				83.607	893.23	0.030	83.590	893.22	0.009
?	894.00				80.659	893.15	0.033	81.076	893.14	0.015
t-7-methyloctene-3	895.10	0.980	126.241	0.6826						
N22	895.99	0.980	126.243	0.7800	84.408	896.11	0.057	84.519	896.14	0.029
?	896.76		. 23.273		84.742	896.88	0.037	84.855	896.93	0.025
N23/c-nonene-2	897.24	0.980	126.243	0.7800	84.967	897.41	0.014	85.075	890.93	0.007
	897.24	0.980		0.6826	04.307	077.41	0.033	05.075	027.44	0.018
t-nonene-3	697.94	0.980	126.241	0.0820						

TABLE A1.1 Continued

					RFA	Gasoline		CCF	<b>Gasoline</b>	
Component	Ave. RI	RRF	MW	Rel. Den.	Min.	INDEX	Mass%	Min.	INDEX	Mass%
?	898.44	-			84.255	898.49	0.034			
110	898.70	0.996	128.259	0.7300	85.566	898.78	0.051	85.709	898.90	0.147
?	899.19				87.478	898.94	0.046			
n-nonane	900.20	0.996	128.259	0.7176	86.082	900.00	0.214	86.186	900.01	0.086
1,1-methylethylcyclohexane	901.39	0.980	126.243	0.8062	86.378	901.62	0.035	86.476	901.59	0.016
3,7-dimethyloctene-1	903.40	0.980	140.270	0.7013						
?	904.38				86.929	904.59	0.023	87.029	904.57	0.012
N25	905.50	0.980	126.243	0.7900	87.138	905.71	0.026	87.239	905.70	0.010
t-2,2,5,5-tetramethylhexene-3	906.68	0.980	140.270	0.7013	87.352	906.86	0.012	85.841	906.79	0.006
i-propylbenzene	912.28	0.933	120.195	0.8618	88.419	912.54	0.112	88.510	912.51	0.082
N26	913.43	0.980	126.243	0.7900		1				
N27	914.45	0.980	126.243	0.7900	88.839	914.76	0.045	88.957	914.88	0.029
c-nonene-3	915.00	0.980	126.240	0.6826	88.198		0.004			
111	916.40	0.994	142.286	0.7300				89.216	916.24	0.010
i-propylcyclohexane	917.51	0.980	126.243	0.8022	89.365	917.50	0.020	88.849	917.53	0.009
?	918.60				90.523	918.03	0.006			
112	921.30	0.994	142.286	0.7300	90.138	921.53	0.042	90.227	921.50	0.082
2,2-dimethyloctane	922.59	0.994	142.286	0.7245	89.707		0.018	90.591	923.41	0.025
2,4-dimethyloctane	924.39	0.994	142.286	0.7264	90.743	924.65	0.061	90.829	924.62	0.026
N28	926.32	0.980	126.243	0.7900	89.078	926.37	0.005	90.227		0.003
N29	927.99	0.980	126.243	0.7900	91.453	928.31	0.008	88.997	928.03	0.005
2,6-dimethyloctane	930.83	0.994	142.286	0.7276	91.999	931.09	0.038	92.075	931.02	0.018
2,5-dimethyloctane	932.66	0.994	142.286	0.7302	92.361	932.90	0.065	92.438	932.86	0.034
?	934.00							92.042		0.002
?	934.50				92.053		0.004			
n-butylcyclopentane	936.13	0.980	126.243	0.7846	93.070	936.48	0.022			
113	937.41	0.994	142.286	0.7300	93.309	937.65	0.033	93.261	937.01	0.045
?	937.60							92.567		0.002
N30	938.04	0.980	140.270	0.8000	92.877	938.25	0.025	93.516	938.28	0.011
114	940.39	0.994	142.286	0.7300	93.378	940.53	0.009	91.869	940.47	0.005
?	941.00				93.027		0.005			,
3,3-dimethyloctane	942.30	0.994	142.286	0.7390	94.291	942.54	0.064	94.358	942.50	0.028
N31	943.42	0.980	140.270	0.8000	92.409	943.48	0.006	92.497	943.66	0.004
?	944.55		ĺ	_	98.078	945.10	0.018	97.967	945.45	0.006
?	944.95				92.576	944.76	0.019	92.740	944.90	0.009
n-propylbenzene	946.33	0.933	120.195	0.8620	95.116	946.61	0.627	95.182	946.55	0.401
?	947.54				93.127	947.53	0.020	93.521	947.53	0.008
3,6-dimethyloctane	948.31	0.994	142.286	0.7363	95.496	948.44	0.023	95.564	948.39	0.011
3-methyl-5-ethylheptane	949.41	0.994	142.286	0.7264	95.692	949.41	0.022	95.536	949.35	0.010
?	950.00				95.233		0.002	95.262		0.002
N32	951.22	0.980	140.270	0.8000	96.296	951.32	0.018	95.351		0.002
?	951.50				95.460		0.004	95.442		0.002
?	953.00		- 1		95.589		0.003	95.580		0.002
1,3-methylethylbenzene	954.42	0.933	120.195	0.8645	96.789	954.72	2.027	96.840	954.63	1.276
1,4-methylethylbenzene	956.22	0.933	120.195	0.8612	97.157	956.49	0.878	97.212	956.42	0.571
?	957.40	t			94.626	957.43	0.011	96.594		0.005
N33	958.16	0.980	140.270	0.8000						
?	958.90				95.762	958.89	0.008	96.900	-	0.003

TABLE A1.1 Continued

0					•	Gasoline			Gasoline	
Component	Ave. RI	RRF	MW	Rel. Den.	Min.	INDEX	Mass%	Min.	INDEX	Mass%
?	960.80				96.911		0.006			
1,3,5-trimethylbenzene	961.92	0.933	120.195	0.8652	98.348	962.16	0.996	98.400	962.09	0.638
2,3-dimethyloctane	961.99	0.994	142.286	0.7379						
115	963.67	0.994	142.286	0.7400	98.713	963.86	0.043	98.765	963.81	0.019
N34	964.76	0.980	140.270	0.8000						
?	965.40				98.438		0.003			
116	966.53	0.994	142.286	0.7400	97.299	966.78	0.011	97.660	966.93	0.007
?	967.10				103.953	967.90	0.018	98.644		0.004
5-methylnonane	967.89	0.994	142.286	0.7326	99.600	968.02	0.051	99.652	967.98	0.023
117	969.41	0.994	142.286	0.7400	99.944	969.61	0.116	100.383	969.77	0.216
1,2-methylethylbenzene	970.33	0.933	120.195	0.8807	100.146	970.57	0.605	100.194	970.52	0.447
2-methylnonane	971.77	0.994	142.286	0.7264	100.431	971.87	0.115	100.479	971.83	0.048
?	973.00				100.210	973.37	0.017	99.457	973.29	0.011
3-ethyloctane	974.47	0.994	142.286	0.7399	101.009	974.55	0.022	100.826	974.53	0.010
?	975.05	1			1			100.504		0.003
N35	975.89	0.980	140.270	0.8000	101.669	976.12	0.018	99.640	976.08	0.006
3-methylnonane	977.26	0.994	142.286	0.7334	101.629	977.38	0.119	101.675	977.35	0.046
?	978.30				101.271	978.34	0.011	100.504	978.16	0.007
N36	979.33	0.980	140.270	0.8000	100.066	979.21	0.008	99.919	979.30	0.005
3-ethyl-2-methylheptene-2	979.35	0.980	140.270	0.7013						
118	980.12	0.994	142.286	0.7400	102.306	980.46	0.029	102.362	980.49	0.065
119	981.56	0.994	142.286	0.7400	101.282	981.67	0.007	99.704	981.50	0.007
1,2,4-trimethylbenzene	983.40	0.933	120.195	0.8758	103.003	983.63	2.813	103.032	983.55	1.829
*t-butylbenzene	983.42	0.933	120.200	0.8665						····
120	985.82	0.994	142.286	0.7400	103.376	985.29	0.014	102.881	985.32	0.011
i-burylcyclohexane	986.27	0.980	140.270	0.7960	103.606	986.32	0.023	103.402	986.29	0.010
121	987.40	0.994	142.286	0.7400	103.819	987.26	0.044	103.845	987.19	0.025
?	987.60				· · · · ·			104.866	987.79	0.026
122	988.00	0.994	142.286	0.7400	105.334	988.43	0.018	102.938	987.84	0.019
?	988.60				102.239	988.63	0.009	102.157	988.55	0.005
123	989.12	0.994	142.286	0.7400	103.648	989.04	0.011	103.593		0.002
N37	990.53	0.980	140.270	0.8000	104.581	990.68	0.015	104.365	990.61	0.006
?	991.24				104.174	991.37	0.010	103.370	991.29	0.005
decene-1	992.81	0.980	140.270	0.7408	103.762	992.78	0.009	103.952	992.90	0.004
lt-methyl-2-n-propylcyclohexane	993.55	0.980	140.270	0.8000						
2,3-dimethyloctene-2	993.56	0.980	140.270	0.7400						
124	993.70	0.994	142.286	0.7400	105.255	993.65	0.053	105.375	993.99	0.041
?	994.20							107.662	994.18	0.029
i-butylbenzene	995.95	0.938	134.222	0.8532	105.781	995.97	0.063	105.813	995.95	0.046
125	996.84	0.994	142.286	0.7400	105.356	996.81	0.021	105.398	996.72	0.024
sec-butylbenzene	997.79	0.938	134.222	0.8620	106.237	997.97	0.054	106.270	997.95	0.040
?	998.70	0.200		0.0020	105.784		0.005	105.732		0.040
?	999.30							105.862		0.002
n-decane	1000.20	0.994	142.286	0.7300	106.708	999.99	0.080	105.802	999.97	0.004
126	1000.20	0.994	142.286	0.7300	106.952	1001.70	0.080	106.737		
	1001.71	0.993		0.7400			0.011	106.990	1001.72	0.016
N38	1003.39	0.980	140.260	0.8000	107.189 107.705	1003.32	0.028	107.218	1003.28	0.017

TABLE A1.1 Continued

					RFA	Gasoline		CCI	<sup>7</sup> Gasoline	
Component	Ave. RI	RRF	MW	Rel. Den.	Min.	INDEX	Mass%	Min.	INDEX	Mass%
1,3-methyl-i-propylbenzene	1009.84	0.938	134.222	0.8610	108.117	1009.73	0.058	108.144	1009.70	0.048
N39	1011.33	0.980	154.290	0.8000						
1,4-methyl-i-propylbenzene	1013.24	0.938	134.222	0.8573	108.602	1013.08	0.034	108.638	1013.12	0.025
127	1014.33	0.993	156.313	0.7400	106.759	1014.42	0.005	105.253	1014.26	0.002
128	1015.86	0.993	156.313	0.7400	112.126	1016.63	0.012	113.222	1016.31	0.010
129	1017.87	0.993	156.313	0.7400	107.874	1017.86	0.012	106.471	1017.20	0.009
2-3-dihydroindene	1019.44	0.918	118.179	0.9640	109.504	1019.21	0.341	109.532	1019.21	0.163
?	1022.40				109.027		0.006	109.056		0.002
sec-butylcyclohexane	1023.07	0.980	140.270	0.8140	107.271	1022.40	0.008	108.837	1022.14	0.007
130	1024.82	0.993	156.313	0.7400	110.213	1023.97	0.028	110.225	1023.86	0.013
?	1026.50				108.990	1026.17	0.022	107.795	1026.59	0.011
1,2-methyl-i-propylbenzene	1027.73	0.938	134.222	0.8766	110.677	1027.07	0.031	110.675	1026.86	0.017
?	1028.40				110.218		0.002			
3-ethylnonane	1029.40	0.993	156.313	0.7440	110.240		0.003	110.276		0.002
?	1031.13				111.214	1030.68	0.011	111.238	1030.69	0.015
N40	1032.29	0.980	154.290	0.8000						
131	1033.20	0.993	156.313	0.7400	111.495	1032.55	0.048	111.515	1032.54	0.020
132	1036.92	0.993	154.290	0.8000	112.055	1036.34	0.021	111.809	1036.22	0.008
?	1038.53				112.295	1037.88	0.012	112.295	1037.71	0.008
1,3-diethylbenzene	1039.97	0.938	134.222	0.8639	112.538	1039.49	0.205	112.563	1039.49	0.112
1,3-methyl-n-propylbenzene	1042.60	0.938	134.222	0.8609	112.944	1042.17	0.400	112.967	1042.18	0.232
133	1044.35	0.993	156.313	0.7400	112.500	1044.04	0.020	112.163	1043.97	0.008
1,4-diethylbenzene	1045.25	0.938	134.222	0.8620						
1,4-methyl-n-propylbenzene	1046.40	0.938	134.222	0.8584	113.528	1046.00	0.237	113.550	1046.00	0.135
n-butylbenzene	1047.48	0.938	134.222	0.8610	113.688	1047.04	0.121	113.710	1047.05	0.063
1,3-dimethyl-5-ethylbenzene	1049.78	0.938	134.222	0.8800	114.044	1049.36	0.392	114.064	1049.35	0.218
1,2-diethylbenzene	1051.72	0.938	134.222	0.8799	114.349	1051.35	0.043	114.372	1051.36	0.024
134	1051.80	0.993	156.313	0.7400				113.736		0.003
t-decahydronaphthalene	1053.12	0.980	154.290	0.8000	110.769	1052.71	0.004	110.626	1052.67	0.002
N41	1054.60	0.980	154.290	0.8000	114.769	1054.07	0.017	111.829	1054.53	0.008
?	1055.80							114.310	- 1	0.007
?	1056.50	-			115.938	1056.62	0.013	114.197	1056.55	0.007
1,2-methyl-n-propylbenzene	1057.87	0.938	134.222	0.8736	115.304	1057.54	0.150	115.324	1057.56	0.078
135	1058.87	0.993	156.313	0.7400	114.740		0.004	114.800		0.003
?	1059.00				114.838		0.002			
?	1059.50				114.918		0.003			
136	1060.15	0.993	156.313	0.7400	115.058		0.008	115.622	1061.18	0.013
137	1062.62	0.993	156.313	0.7400	116.030	1062.17	0.045	116.044	1062.16	0.020
?	1063.96				113.810	1063.86	0.006	115.398	- t	0.005
138	1065.53	0.993	156.313	0.7400	116.492	1065.12	0.038	116.508	1065.12	0.015
1,4,dimethyl-2-ethylbenzene	1068.05	0.938	134.222	0.8772	116.905	1067.76	0.264	116.920	1067.77	0.140
A3	1068.90	0.938	134.222	0.8594						
1,3-dimethyl-4-ethylbenzene	1069.53	0.938	134.222	0.8594	117.158	1069.36	0.307	117.173	1069.38	0.158
139	1071.12	0.993	156.313	0.7400	114.335	1071.04	0.015	114.937	1071.08	0.005
?	1072.49				113.681	1072.50	0.003	116.744		0.006
?	1073.00				116.736		0.005			<u></u>
140	1074.39	0.993	156.313	0.7400	117.933	1074.24	0.178	118.598	1073.91	0.068

TABLE A1.1 Continued

					RFA	Gasoline		CCF	Gasoline	
Component	Ave. RI	RRF	MW	Rel. Den.	Min.	INDEX	Mass%	Min.	INDEX	Mass%
1,2-dimethyl-4-ethylbenzene	1075.25	0.938	134.222	0.8745	118.068	1075.08	0.426	118.079	1075.09	0.250
?	1076.00				117.400		0.002			
?	1077.00				1	·····		117.638		0.003
?	1078.00				115.592	1078.25	0.007	114.048	1078.31	0.005
[4]	1079.65	0.993	156.313	0.7400	118.759	1079.41	0.012	117.600	1079.52	0.006
1,3-dimethyl-2-ethylbenzene	1080.68	0.938	134.222	0.8904	118.945	1080.60	0.031	118.958	1080.62	0.017
142	1081.60	0.993	156.313	0.7400	114.969	1081.44	0.003	114.988	1081.58	0.003
?	1083.35				f			118.280		0.002
?	1083.60							118.402		0.003
143	1084.18	0.993	156.313	0.7400	119.495	1084.00	0.016	118.753	1084.00	0.008
?	1085.30			- I	118.946	1085.34	0.009	116.463	1085.44	0.004
?	1086.54				119.122	1086.45	0.009	118.927	İ	0.006
?	1087.50							117.379	1088.22	0.004
?	1088.80				120.278	1088.86	0.011	117.484	1088.96	0.004
undecene-1	1090.45	0.980	154.300	0.7503	120.533	1090.42	0.022	120.544	1090.44	0.012
1,4-methyl-t-butylbenzene	1092.00	0.942	148.240	0.8500	120.778	1091.92	0.038	120.788	1091.96	0.018
1,2-dimethyl-3-ethylbenzene	1093.12	0.938	134.222	0.8921	120.985	1093.18	0.113	120.993	1093.22	0.058
?	1094.89				117.966	1094.87	0.008	117.921	1094.88	0.004
?	1095.78				118.105	1095.78	0.013	118.273	1095.78	0.007
1,2-ethyl-i-propylbenzene	1097.22	0.942	148.240	0.8900	121.661	1097.33	0.011	119.139	1097.36	0.005
?	1098.54				118.119	1098.85	0.009	119.095	1098.88	0.003
?	1099.00				120.899		0.005	125.366	1099.10	0.004
n-undecane	1100.00	0.993	156.313	0.7440	122.105	1100.03	0.053	122.106	1100.03	0.020
1,4-ethyl-i-propylbenzene	1102.50	0.942	148.240	0.8900	122.417	1102.56	0.012	121.163	1102.56	0.006
1,2,4,5-tetramethylbenzene	1104.83	0.938	134.222	0.8875	122.718	1104.99	0.234	122.720	1105.00	0.116
1,2-methyl-n-butylbenzene	1107.30	0.942	148.240	0.8900	1					
1,2,3,5-tetramethylbenzene	1108.79	0.938	134.222	0.8903	123.207	1108.93	0.319	123.208	1108.94	0.158
?	1110.82		t		119.539	1110.82	0.006	122.376		0.005
?	1112.39		1		122.367	- T	0.002			
?	1113.53				123.033	1112.50	0.047	123.661	1112.56	0.007
?	1115.92				126.210	1113.03	0.045	122.689		0.003
?	1117.49				124.100	1116.08	0.023	123.509	1115.99	0.008
?	1119.00				120.791	1117.53	0.007	124.824	1116.58	0.011
?	1119.50							123.251		0.001
?	1120.13				124.606	1120.12	0.017	124.435	1120.07	0.006
?	1121.30				124.756	1121.30	0.015	123.419	1121.29	0.005
1,2-methyl-t-butylbenzene	1122.80	0.942	148.240	0.8900						
?	1124.62				123.227	1124.59	0.006	124.027		0.006
?	1126.18				127.869	1126.31	0.007			· · · · ·
5-methylindan	1127.35	0.938	132.200	0.8900	125.539	1127.50	0.300	125.538	1127.50	0.122
?	1127.30			t	124.651		0.002			
143	1131.42	0.992	170.340	0.7530	126.032	1131.37	0.020	125.747	1131.30	0.008
4-methylindan	1133.70	0.938	132.200	0.8900	126.337	1133.74	0.072	126.333	1133.72	0.031
?	1134.90				134.919	1134.95	0.032	135.048	1134.95	0.013
1,2-ethyl-n-propylbenzene	1136.52	0.942	148.240	0.8900	126.698	1136.56	0.105	126.692	1136.53	0.043
2-methylindan	1138.11	0.938	132.200	0.9034	126.908	1138.22	0.289	126.903	1138.20	0.121
1,3-methyl-n-butylbenzene	1140.67	0.942	148.240	0.8900	127.238	1140.79	0.029	127.233	1140.74	0.012

TABLE A1.1 Continued

					RFA	Gasoline		CCE	Gasoline	
Component	Ave. RI	RRF	MW	Rel. Den.	Min.	INDEX	Mass%	Min.	INDEX	Mass%
1,3-di-i-propylbenzene	1142.70	0.945	162.272	0.8900	127.496	1142.79	0.103	127.490	1142.77	0.050
s-pentylbenzene	1144.27	0.942	148.240	0.8900	127.697	1144.35	0.084	127.692	1144.33	0.033
?	1146.90				129.097	1146.97	0.008	126.758		0.004
n-pentylbenzene	1149.04	0.942	148.240	0.8900	128.303	1149.00	0.123	128.297	1148.99	0.053
?	1149.83	-			127.775	1149.87	0.039	129.737	1149.75	0.015
1t-M-2-(4-MP)cyclopentane	1151.80	0.980	168.320	0.8000						
1,2-di-i-propylbenzene	1153.16	0.945	162.272	0.8900	128.847	1153.19	0.045	128.839	1153.17	0.019
?	1154.09				128.970	1154.13	0.046	128.961	1154.11	0.019
?	1155.98				127.861		0.005	127.862		0.004
?	1157.64				129.427	1157.63	0.051	128.886	1157.45	0.021
?	1158.00							130.655	1158.06	0.023
1,4-di-i-propylbenzene	1159.52	0.945	162.272	0.8900	129.675	1159.53	0.079	129.666	1159.51	0.033
tetrahydronaphthalene	1163.30	0.924	132.206	0.9695	130.166	1163.27	0.034	130.156	1163.24	0.013
?	1165.13				128.975		0.004	128.924		0.002
?	1166.34				129.516	1166.43	0.076	130.568	1166.34	0.030
naphthalene	1168.01	0.896	128.174	1.0253	130.803	1168.08	0.438	130.792	1168.05	0.190
?	1168.50				129.780		0.004	129.802		0.006
1-t-butyl-3,5-dimethylbenzene	1169.25	0.945	162.272	0.8900	140.612	1169.00	0.013			
1,4-ethyl-t-butylbenzene	1173.72	0.945	162.272	0.8900	131.554	1173.75	0.083	131.544	1173.73	0.030
145	1177.88	0.942	170.300	0.7530	132.112	1177.91	0.124	132.101	1177.89	0.047
146	1179.46	0.942	170.300	0.7530	132.325	1179.51	0.062	132.313	1179.48	0.022
?	1181.20				131.043		0.003	131.107		0.003
147	1183.44	0.942	170.300	0.7530	132.864	1183.52	0.083	132.850	1183.47	0.032
148	1187.14	0.942	170.300	0.7530	133.358	1187.20	0.071	133.347	1187.17	0.027
1,3-di-n-propylbenzene	1188.64	0.945	162.272	0.8900	133.560	1188.67	0.077	133.547	1188.66	0.032
AS	1190.24	0.945	162.272	0.8900	133.778	1190.29	0.052	133.765	1190.26	0.023
?	1191.00				132.431		0.009	132.415		0.005
dodecene-1	1192.19	0.980	168.330	0.7584	129.949	1192.19	0.012	132.673		0.005
?	1193.83				130.211	1193.93	0.012	130.350	1193.95	0.004
?	1194.60				132.870	1194.59	0.011			
?	1196.00				129.167	1196.71	0.006	133.044		0.003
A6	1198.52	0.945	162.272	0.8900	134.904	1198.56	0.040	134.888	1198.53	0.016
n-dodecane	1200.00	0.992	170.340	0.7530	135.106	1200.07	0.046	135.089	1200.03	0.016
?	1202.51				135.377	1202.51	0.013	135.454	1202.41	0.007
?	1204.12				132.955	1204.05	0.025	132.926	1204.09	0.009
?	1205.70				132.109	1205.60	0.002	134.038		0.004
?	1208.41				136.041	1205.00	0.029	136.025	1208.45	0.010
1,3,5-triethylbenzene	1211.79	0.945	162.272	0.8897	136.427	1211.94	0.015	135.785	1200.45	0.005
?	1212.90			0.0077	132.913	1211.34	0.015	132.196	1211.70	0.003
?	1212.30				135.006	1213.74	0.013	132.190	1213.37	0.007
<u>`</u>	1215.50				147.556	1215.90	0.017	141.394	1214.01	0.000
?	1215.50				137.053	1213.90	0.028	137.053	1217.63	0.014
?	1210.27				135.296	1217.00	0.039	157.055	.2.11.05	0.020
?	1220.12				133.673	1220.92	0.030	135.640		0.005
?	1220.12				135.780	1220.92	0.007	133.640	1220.92	0.003
?	1220.90				135.780	1220.94	0.009	131.028	1220.92	0.002
?					137.009		0.057	130.980		
· · · · · · · · · · · · · · · · · · ·	1223.70				144.393	1223.59	0.051	144.409	1223.50	0.020

🚯 D 6623	4ST)>	D	6623
----------	-------	---	------

TABLE A1.1 Continued

					RFA	Gasoline		CCF	Gasoline	
Component	Ave. RI	RRF	MW	Rel. Den.	Min.	INDEX	Mass%	Min.	INDEX	Mass%
?	1225.08				137.897	1225.05	0.061	137.878	1224.99	0.023
?	1228.60				138.310	1228.69	0.031	138.291	1228.66	0.011
?	1230.00				136.676		0.020	136.675		0.008
1,2,4-triethylbenzene	1230.83	0.945	162.272	0.8897	138.551	1230.60	0.019	137.335	1230.73	0.008
?	1232.23				139.172	1232.17	0.027	136.248	1232.12	0.009
?	1235.00				149.881	1235.00	0.008	137.282		0.013
?	1236.42				140.655	1236.40	0.030	141.732	1236.33	0.013
?	1237.42	=			136.485	1237.39	0.038	136.151	1237.46	0.014
?	1238.00				150.631	1238.00	0.009	137.580		0.002
1,4-methyl-n-pentylbenzene	1241.71	0.945	162.272	0.8897	139.782	1241.65	0.111	139.761	1241.62	0.041
?	1242.50				151.463	1243.85	0.047			
?	1244.15				140.120	1244.60	0.040	140.045	1244.10	0.018
?	1245.00				142.998	1246.66	0.013	136.979	1245.15	0.005
?	1246.48				140.387	1246.86	0.016	140.890	1246.61	0.006
?	1248.73				140.651	1249.22	0.015	139.999	1248.99	0.006
?	1251.16				140.918	1251.54	0.033	140.895	1251.51	0.012
n-hexylbenzene	1252.85	0.945	162.272	0.8897	141.130	1253.37	0.048	141.107	1253.34	0.019
?	1254.25				137.178	1254.09	0.006	139,194		0.003
?	1255.61				138.479	1255.85	0.108	136.643	1255.74	0.042
?	1257.39				144.513	1257.88	0.040	146.044	1257.31	0.030
?	1259.54				138.912	1259.82	0.053	138.882	1259.85	0.020
?	1262.15				142.153	1262.20	0.020	142.129	1262.17	0.007
?	1262.55				139.337	1263.68	0.017	137.487	1263.60	0.006
?	1264.03				144.425	1265.33	0.014	149.847	1265.65	0.008
?	1265.92				142.689	1266.78	0.043	142.663	1266.76	0.016
?	1266.71				155.002	1268.55	0.025	154.983	1268.25	0.010
?	1269.02				139.934	1269.13	0.031	139.907	1269.18	0.011
149	1270.79	0.991	184.370	0.7560	143.152	1270.72	0.016	138.284	1270.93	0.005
?	1271.58				140.243	1271.91	0.011	138.379	1271.81	0.004
?	1273.13				143.553	1273.26	0.020	143.558	1273.31	0.009
1,2,3,4,5-pentamethylbenzene	1274.04	0.942	148.240	1.0000	143.534	1273.98	0.094	143.510	1273.98	0.035
?	1276.70							141.702		0.004
?	1277.23				143.318	1277.27	0.007			0.001
2	1279.96				144.231	1279.89	0.023	144.205	1279.88	0.008
2-methylnaphthalene	1282.57	0.903	143.170	1.0200	144,522	1282.34	0.431	144.494	1282.33	0.171
2 ·······	1286.59				144.932	1285.80	0.034	142.460	1285.86	0.014
?	1287.50				157.493	1285.55	0.036	152.473	1286.23	0.013
?	1287.50				145.273	1288.67	0.030	144.965	1288.52	0.013
tridecene-1	1290.10	0.980	182.350	0.7658			0.052	143.309		0.002
?	1292.41				150.934	1292.15	0.015	143.429		0.002
· ?	1293.81				145.906	1293.96	0.015	144.668	1293.93	0.002
?	1295.08				142.847	1295.30	0.020	142.817	1295.36	0.007
1-methylnaphthalene	1295.08	0.903	143.170	1.0200	146.330	1293.31	0.019	142.817	1293.30	0.008
n-tridecane	1300.00	0.903	143.170	0.7564	146.635	1297.30	0.175	146.604	1297.49	0.074
C14+	1300.00	0.771	104.570	0.7504	1-0.055	1500.11	0.040	1-0.004	1300.09	0.013
	1300.30						0.301			0.127

#### 🕀 D 6623

#### TABLE A1.2 Analyses of Naphtha, Reformate, Alkylate, and other Refinery Streams

NOTE 1—These data consist of analyses of various refinery samples and the purpose for this table is to illustrate that the DHA test method is equally applicable to other refinery samples as well as to the analysis of spark-ignition engine gasolines. The table presents the retention times and retention indices of the components covering a range of different concentrations as well as the actual analyses.

1	Coop.	i File	: DHA940	98.D	l File	: DHA940	99.D	1 File	: DHA941	01.D	l File	: DHA941	05.D	File	: DHA941	08.0
	Study	San	nple: PON	A-Va	Sampl	e: HFLA (	-Matrix		ple: Platfo			e: #1 Ref				lolene Std
		NJ I	Reference		Auto/O	C-Matrix		Auto/Oil		Reformate	ASTM #	Reference	e Sample		0.02 Refer	
Component	Ave. Ri	Min.	INDEX	Mass%	Min.	INDEX	Mass%	Min.	INDEX	Mass%	Min.	INDEX	Mass%	Min.	INDEX	Mass%
methane	100.00						ļ	ļ	ļ	ļ		· · · ·				L
ethylene	178.10		201.5	0.033			<u> </u>		1							
ethane	200.00		201.5	0.033				<u> </u>								
propylene	300.00		300.0	0.166			<u> </u>			<u> </u>						
i-butane	366.15	8.13	366.0	0.099				8.15	366.1	0.036				8.15	366.0	0.350
methanol	378.82	8.42														0.000
butene-1	390.72	8.74	390.6				1			1				8.75	390.6	0.007
isobutylene	391.51	8.76	391.5	0.090						1						
1,3-butadiene	394.93	8.87	395.1	0.005												
n-butane	400.00	9.02	400.0	0.315	9.02	400.0	0.155	9.04	400.0	0.596				9.04	400.0	1.844
vinyl acetylene	409.00															
t-butene-2	412.09	9.38	412.0	0.353				9.40	412.0	0.003				9.40	412.1	0.005
2.2-dimethylpropane	415.10	9.46	414.6	0.005										9.49	414.7	0.024
c-butene-2	427.74	9.92	427.5	0.438				9.94	427.6	0.004				9.95	427.6	0.012
1,2-butadiene	450.00	11.13	454.8													
ethanol 3 methythytene 1	455.33	11.13	454.8	6.914 0.418			<b> </b>	11.46	460.6	0.005				11.47	460.6	0.021
3-methylbutene-1	469.00	11.43	400.5	0.418				11.40	400.0	0.005		·		11.4/	400.6	0.021
02	474.00									<u> </u>						
i-pentane	477.45	12.43	477.2	9.757	12.43	477.2	11.716	12.45	477.1	3.248	12.45	477.1	0.158	12.46	477.1	5,163
*acetone	477.55			0.707												
1,4-pentadiene	481.18	12.70	481.1	0.004					• •							
butyne-2	488.00															
pentene-1	490.83	13.40	490.8	0.951				13.43	490.9	0.007		-		13.44	490.9	0.041
i-propanol	493.38	13.58	493.1	0.310												
2-methylbutene-1	496.66	13.87	496.7	1.811				13.90	496.8	0.029				13.91	496.8	0.099
n-pentane	500.00	14.14	500.0	1.850	14.14	500.0	0.599	14,17	500.0	2.693	14.17	500.0	0.428	14.18	500.0	2.875
isoprene	506.02	14.47	506.0	0.072			L									
t-pentene-2	510 56	14 74	510.7	1.641				14.77	510.9	0.022				14.78	510.8	0.090
3,3-dimethylbutene-1	516.79	15.09	516.8	0.016				10.00								
c-pentene-2	519.53	15.27	519.7	0.888				15.30	519.9	0.012				15.31	519.8	0.055
t-butanol 2-methylbutene-2	521.64 524.92	15.37 15.61	521.4 525.2	0.250	15.61	525.3	0.005	15.64	525.3	0.060				15.65	525.2	0.165
1t,3-pentadiene	527.97	15.81	528.3	0.042	19.01	323.3	0.005	13.04	323.3	0.000	•			13.03	323.2	0.165
3-methylbutadiene-1,2	535.00	13.81	320.3	0.042												
cyclopentadiene	538.05	16.48	538.3	0.015												
2.2-dimethylbutane	540.54	16.64	540,7	0.087	16.64	540.6	0.005	16.67	540.6	0.185	16.67	540.6	0.067	16.68	540.6	0.330
1c,3-pentadiene	541.90	-														
O5	547.70															
O6	549 70															
cyclopentene	557.21	17.91	557.5	0.157										17.94	557.5	0.020
n-propanol	560 00															
4-methylpentene-1	562.02	18.31	562.5	0.062									T	18.35	562.5	0.011
3-methylpentene-1	562.81	18.37	563.2	0.097							40.00			18.41	563.2	0.013
cyclopentane	566.84 569.24	18.70 18.91	567.1 569.6	0.140	18.70 18.90	567.1	0.007	18.72 18.93	567.1 569.6	0.094	18.72	567.0 569.6	0.190	18.73	567.1	0.232
2,3-dimethylbutane methyl-t-butylether	569.24	18.91	569.6 570.8	0.611	18.90	569.5	2.001	18.93	509.5	0.346	18.94	209.6	0.228	18.95	569.6	1.522
4-methyl-c-pentene-2	571.00	19.01	5/0.8	0.131				19.09	571.4	0.008				19.10	571.4	0.018
2,3-dimethylbutene-1	572 67	19.21	573.1	0.061						0.000				19.25	573.0	0.009
2-methylpentane	573.70	19.30	574.1	2.213	19.29	573.9	0.754	19.32	574.1	1.878	19.33	574.0	1.857	19.34	574.0	2.536
4-methyl-t-pentene-2	575 47	19.46	575.9	0.175				19.49	575.9	0.012				19.50	575.9	0.027
O8	578.00															
2-methyl-1,4-pentadiene	579.00														1	
1,5-hexadiene	581 90															
3-methylpentane	585 52	20.38	585.7	1.450	20.37	585.6	0.356	20.40	585.7	1.441	20.41	585.7	1.332	20.42	585.7	1.831
2-methylpentene-1	590 19	20.83	590.4	0.288		]		20.86	590.4	0.015				20.88	590.4	0.041
hexene-1	591 06	20.92	591.2	0.157				20.95	591.3	0.005				20.97	591.2	0 020
011	592 00															
i-butanol	593.50															
1c/t,4-hexadiene	597 14									<b> </b>						
2-ethylbutene-1 n-hexane	598.95 600.00	21.83	600.0	1.754				21.85	600.0	1.735	21.86	600.0	3.609	24 87		
	601.90	21.03	000.0	1.794	<u> </u>			21.65	600.0	1.735	∠1.00	000.0	3.009	21.87	600.0	2.573
disopropylether	001.90															

TABLE A1.2 Continued

		P	ONA-V	'a		Alkylat	e	R	eformat	e	Nap	htha		Indo	olene	
Component	Ave. Ri	Min.	INDEX	_	Min.		Mass%			Mass%	Min.	INDEX	Mass%	Min.	INDEX	Mass%
t-hexene-3	602.83	22.06	602.9			ļ		22.09				ļ		22.11	603.0	0.035
c-hexene-3	603.56		603.6					22.15								
t-hexene-2	605.44		605.5					22.30						22.32	605.5	0.049
2-methylpentene-2	607.86	22.47	608.0	0.547		ļ		22.50	608.0	0.028				22.52	608.0	0.073
4-methylcyclopentene	640.64		640.6	0.000			Ļ							-		
3-methyl-c-pentene-2	610.54	22.68	610.6					22.71	610.7	0.018				22.73	610.6	0.041
3-methylcyclopentene	611.61	22.76	611.5									[		22.81	611.5	0.007
013	613.08	22.90	613.2					22 07	-	0.008				22.00	-	0.000
c-hexene-2	614.67 617.06	23.04	614.8 617.1	0.250				23.07	614.8	0.006				23.08	614.8	0.028
O14	619.00	23.23	01/.1	0.005												
ethyl-t-butylether	620.91	23.58	621.1	0.602				23.60	621.1	0.026				23.63	621.1	0.053
3.3-dimethylpentene-1	622.11	23.56	622.4					23.00	021.1	0.020				23.03	021.1	0.055
3-methyl-t-pentene-2 2-butanol	622.40	23.70	Q42.4	0.009												
4,4-dimethyl-t-pentene-2	623.10															{
2.2-dimethylpentane	624.17	23.86	624.3	0.053	23.86	624.0	0.006	23.88	624.2	0.118	23.89	624.2	0.104	23.91	624.2	0.174
methylcyclopentane	625.86	23.99	625.7	1.057	23.00	04.4.0	0.000	24.02	625.7	0.310	24.03	625.7	2.226	24.04	625.7	0.982
cyclic diolefin or triolefin	627.00	20.00	GE.J. /	1.007				24.VZ	02.0.1	0.310		020.1	2.220	24.04	06.7	0.902
2,4-dimethylpentane	630.60	24.45	630.8	0.768	24.47	630.8	8.169	24.47	630.7	0.243	24.48	630.7	0.192	24.50	630.7	1.039
2,3,3-trimethylbutene-1	631.00			0.700	<u></u> /			<b>A4</b> . <b>4</b> 1			0		9.192	U		
cyclic diolefin or triolefin	632.90	24.67	633.1	0.013												
2,2,3-trimethylbutane	634.86	24.83	634.9	0.013	24.83	634.7	0.057	24.86	634.9	0.010	24.87	634.8	0.027	24.88	634.8	0.091
	636.38	25.00	636.6	0.010	00		5.007	0		5.010			vz/			0.001
cyclic diolefin or triolefin	638.30	25.16	638.4	0.011												+
O17	641.97	25.52	642.0	0.006												
3,4-dimethylpentene-1	642.87	25.60	642.9	0.000												
4,4-dimethyl-c-pentene-2	646.65	25.99	646.8	0.029				26.00	646.6	0.005				26.04	646.8	0.006
2,4-dimethylpentene-1	647.67	26.06	647.6	0.021				20.00		0.000					0.0	
diolefin	647.70															
1-methylcyclopentene	648.71	26.18	648.7	0.328										26.24	648.7	0.042
benzene	649.92	26.29	649.8	0.541				26.32	649.8	1.786	26.33	649.7	0.445	26.35	649.8	1.506
3-ethylpentene-1	650.00	20.20	0.0.0	0.041					040.0		20.00	0.1	0.440		0-3.0	1.000
*n-butanol	650.02															
3-methylhexene-1	650.95	26.42	651.0	0.038								-				
2-methyl-c-hexene-3	652.60	26.60	652.8	0.020				26.61	652.7	0.003						
3,3-dimethylpentane	654.43	26.77	654.4	0.049	26.77	654.2	0.009	26.80	654.5	0.109	26.81	654.4	0.073	26.82	654.4	0.161
5-methylhexene-1	655.56	26.91	655.8	0.038				26.95	656.0	0.007			0.070	26.97	655.8	0.007
cyclohexane	657.81	27.10	657.6	0.513				27.13	657.7	0.040	27.14	657.5	1.886	27.16	657.6	0.717
2-methyl-t-hexene-3	661.03	27.49	661.2	0.078				27.51	661.2	0.006				27.54	661.2	0.011
diolefin (hexadiene)	661.30									0.000				27.04	001.2	0.011
2-ethyl-3-methylbutene-1	662.60	27.65	662.7	0.014												
4-methylhexene-1	663.81	27.77	663.9	0.049										27.84	663.9	0.008
4-methyl-t/c-hexene-2	666.23	28.05	666.4	0.138				28.08	666.4	0.012				28.09	666.2	0.020
2-methylhexane	667.61	28.19	667.7	1.337	28.23	667.8	0.310	28.22	667.7	1.382	28.23	667.6	1.464	28.25	667.7	1.452
2.3-dimethylpentane	668.84	28.32	668.8	1.179	28.37	669.0	13.267	28.35	668.8	0.484	28.37	668.8	0.539	28.38	668.8	1.229
5-methyl-t-hexene-2	669.80															
1,1-dimethylcyclopentane	671.25	28.58	671.1	0.085				28.61	671.1	0.048	28.62	671.0	0.508	28.64	671.1	0.130
t-amylmethylether	672.48	28.71	672.3	0.200												
cyclohexene	673.69	28.85	673.5	0.050	1							i		28.91	673.4	0.009
3-methylhexane	675.89	29.13	675.9	1.351	29.13	675.7	0.310	29.17	676.0	1.743	29.17	675.8	1.775	29.20	675.9	1.771
1.6-heptadiene	677.40															
3.4-dimethyl-c-pentene-2	679.46	29.55	679.5	0.049				29.59	679.6	0.005				29.61	679.5	0.012
5-methyl-c-hexene-2	680.00															$\neg$
1c.3-dimethylcyclopentane	681.68	29.79	681.5	0.376				29.83	681.6	0.076	29.84	681.4	1.014	29.86	681.6	0.279
1t,3-dimethylcyclopentane	684.37	30.12	684.2	0.331				30.15	684.3	0.081	30.16	684.1	0.950	30.18	684.2	0.255
3-ethylpentane	685.98	30.34	686.0	0.189	30.36	686.0	0.009	30.34	685.8	0.175	30.36	685.7	0.169	30.38	685.9	0.183
1t,2-dimethylcyclopentane	687.07	30.44	686.9	0.359	1			30.48	686.9	0.097	30.49	686.8	1.785	30.51	686.9	0.446
2,2,4-trimethylpentane	688.48	30.63	688.4	1.852	30.75	689.1	30.506				30.66	688.2	0.006	30.71	688.6	5.212
heptene-1	688.60		1							1	1					
2-ethylpentene-1	689.58	30.78	689.6	0.071												
1,5-heptadiene	691.60	30.97	691.2	0.002	F				1					31.05	691.3	0.003
O25	692.89							ĺ	1		1					
3-methyl-c-hexene-3	694.82	31.45	694.9	0.087				31.48	694.9	0.009				31.51	694.9	0 013
t-heptene-3	698.39	31.90	698.4	0.289	1			31.94	698.5	0.017				31.97	698.5	0 035
n-heptane	700.00	32.11	700.0	1.810				32.14	700.0	1.304	32.17	700.0	4.808	32.18	700.0	1.914
c-heptene-3	701.00															
2-methyl-2-hexene	701.30															
3-methyl-c-hexene-2	702.30	32.41	702.1	0.355				32.45	702.2	0.032				32.48	702.1	0.043
3-methyl-t-hexene-3	702.99	32.55	703.1	0.130				32.59	703.1	0.012				32.62	703.1	0.016
t-heptene-2	704.58	32.78	704.7	0.170				32.82	704.7	0.009				32.85	704.7	0.017
3-ethylpentene-2	705.96	32.99	706.1	0.074			1	33.03	706.1	0.005				33.06	706.1	0.010
c-heptene-2	708.82	33.40	708.8	0.252	i			33.44	708.9	0.020				33.48	708.9	0.041
3-methyl-t-hexene-2	709.50															<u> </u>
														i		

TABLE	A1.2	Continued
-------	------	-----------

		P	ONA-V	a	1	Alkylate	;	Re	formati	e	Nap	htha		Indo	olene	
Component	Ave. RI	Min.	INDEX	Mass%	Min.	INDEX	Mass%	Min.	INDEX	Mass%	Min.	INDEX	Mass%	Min.	INDEX	Mass%
O28	710.53											L			-	
2.3-dimethylpentene-2	712.07	33.90	712.1	0,160				33.98	712.5	0.014				33.97	712.1	0.014
3-ethylcyclopentene 029	715.67	34.43	715.5	0.015					-							
1c,2-dimethylcyclopentane	717.13	34.75						34.68	717.0	0.028						
methylcyclohexane	717.89				34.74	717.4	0.005	34.78	717.6	0.094	34.82	717.6	5.093	34.82	717.6	1.113
030	719.00														I.	
2,2-dimethylhexane	720.70	35.21	720.5	0.174	35.19	720.1	0.008	35.23	720.4	0.126	35.27	720.4	0.748	35.28	720.5	0.199
1,1,3-tnmethylcyclopentane	720.72															
032	721.00															
033 034	722.00															
035	724.35	35.82	724.3	0.019												
036	726.26	36.14	726.2	0.014												
ethylcyclopentane	728.90	36.56	728.7	0.254				36.59	728.7	0.066	36.61	728.6	0.373	36.64	728.7	0.112
2.5-dimethylhexane	730.05	36.78	730.0	0.386	36.80	729.9	2.941	36.82	730.1	0.211	36.84	729.9		36.87	730.1	1.326
2,2,3-tnmethylpentane	730.90															
2.4-dimethylhexane	731.84	37.08	731.8	0.480	37.10	731.7	3.098	37.12	731.9	0.387	37.14	731.7	0.295	37.17	731.9	0.849
	733.53	37.37	733.5	0.015												
037	735 18															
1c.2t.4-tnmethylcyclopentane	737.11	37.97	737.0	0.208				38.01	737.0	0.052	38.03	736.8	0.703	38.06	737.0	
3.3-dimethylhexane	738.39	38.20	738.3	0.045			<u> </u>	36.24	738.3	0.084	38.26	738.1	0.098	38.29	738.3	0.088
038	740.43	38.60	740.5	0.008						·						
	742.18	38.91 39.07	742.2	0.015												j
11.2c.3-tnmethylcyclopentane	743.20	39.07	743.1	0.019				39.28	744.1	0.035	39.30	743.9	0.871	39.33	744.1	0.156
039	745.34	38.24	744.0	0.180				38.20	/ 444. 1	0.035	- 39.30	743.3	0.071	39.33	/ 444, 1	0.130
2,3.4-tnmethylpentane	746.83	39.73	746.7	0.497	39.79	746.8	8.132	39.77	746.8	0.016	39.79	746.6	0.052	39.84	746.8	2.781
1	747.91	39.95	747.9	0.198				40.01	748.0	0.009	40.02	747.8	0.004			
040	749.37	40.21	749.3	0.060												
2.3,3-tnmethylpentane	750.84	40.47	750.6	0.302	40.52	750.7	6.021							40.58	750.8	2.818
oluene	751.77	40.64	751.5	2.306				40.78	752.1	12.895	40.70	751.4	1.930	40.77	751.8	7.664
041	752.20															
042	753.63	41.03	753.6	0.031												l
043	755.33	41.35	755.3	0.060												
2.3-dimethylhexane	757.87	41.86	757.8	0.417	41.86	757.6	2.284	41.92	758.0	0.263	41.94	757.8	0.472	41.96	757.9	0.856
2-methyl-3-ethylpentane	759.04	42.08	759.0	0.065	42.09	758.8	0.099	42.14	759.1	0.045	42.15	758.8	0.136	42.19	759.1	0.062
1.1.2-tnmethylcyclopentane	760.33	42.36	760.4	0.055												
044	761.73	42.59	761.5	0.074												
D45	762.20															
2-methylheptane	764.14	43.12	764.1	1.092	43.10	763.8	0.075	43.17	764.2	0.636	43.20	764.0	2.228	43.22	764.1	0.785
2-ethylhexene-1	764.20			1.032							40.20	104.0			/ 04.1	0.700
-methylheptane	765.62	43.42	765.6	0.359	43.41	765.3	0.022	43.47	765.7	0.433	43.50	765.5	0.524	43.52	765.6	0.305
-methyl-3-ethylpentane	766.62	43.64	766.7	0.056	43.60	766.2	0.229	43.67	766.6	0.070	43.69	766.4	0.064	43.71	766.6	0.100
-dimethylhexane	767.18	43.71	767.0	0.061	43.72	766.8	0.267	43.78	767.2	0.073	43.80	766.9	0.096	43.83	767.1	0.107
c.2c.4-tnmethylcyclopentane	768.95				1			44.23	769.3	0.024	44.27	769.2	0.100	44.28	769.3	0.028
c.3-dimethylcyclohexane	769.80	44.27	769.7	0.128												
-methylheptane	771.78	44.71	771.7	0.873	44.70	771.5	0.064	44.76	771.8	1.057	44.79	771.6	1.166	44.81	771.8	0.718
c.2t.3-tnmethylcyclopentane	772 98	44.92	772.7	0.734	44.92	772.5	0.009	44.98	772.9	0.299	45.00	772.6	1.845	45.02	772.8	0.412
-ethylhexane	773.76										45.17	773.4	0.192			
t.4-dimethylcyclohexane	774.89	45.33	774.6	0.241				45.39	774.7	0.013	45.41	774.5	0.662	45.44	774.7	0.107
.3-octadiene	777 16	45.89	777.2	0.016												
	778.50	16.55	700 0	0.000							46.16	777.9	0.002	40.00	700.0	0.045
.1-dimethylcyclohexane	780.48	46.55	780.2	0.099	47.19	782.8	3.951	47.22	783.0	0.010	46.62 47.25	780.0	0.291	46.67	780.3	0.047
c-ethylmethylcyclopentane	784.35	47.10	784.1	0.199	47.19	752.5	3.901	47.50	783.0	0.010	47.52	784.0	0.030	47.56	784.2	0.054
6-dimethylheptene-1	785.55	47.64	785.0	0.034				47.30	, 04.2	0.03/	47.52	704.0	- 0.210	47.30	104.2	0.000
it-ethylmethylcyclopentane	786.55	47.95	786.4	0.154				48.01	786.4	0.034	48.03	786.2	0.192	48.07	786.4	0.049
t-ethylmethylcyclopentane	787.86	48.26	787.7	0.172				48.32	787.8	0.037	48.34	787.5	0.484	48.38	787.7	0.094
octene-1	787 87															
.1-methylethylcyclopentane	788.78	48.54	788.9	0.039	48.70	789.3	0.050	48.79	789.8	0.012	48.82	789.5	0.065	48.83	789.7	0.026
	789.88	48.73	789.7	0.023												
2.4-trimethylhexane	790.75	49.00	790.8	0.053												
t.2-dimethylcyclohexane	792.77	49.41	792.6	0.314			I	49.47	792.7	0.021	49.49	792.4	0.902	49 52	792.6	0.141
-octene-4	794.21	49.83	794.3	0.075						I						
5,5,5-trimethylhexene-1	795.00															
-octene-3	796.00						]							]	]	
c.2c.3-trimethylcyclopentane	797.25	50.57	797.3	0.200				50.61	797.3	0.018				50.68	797.3	0.014
t,3-dimethylcyclohexane	798 80	50.91	798.7	0.051							50.94	798.3	0.031	50.97	798.5	0.006
-octane	800.00	51.23	800.0	1.978				51.27	800.0	0.837	51.36	800.0	5.227	51.34	800.0	1 159
c.4-dimethylcyclohexane	801.05															

TABLE A	1.2 Cc	ontinued
---------	--------	----------

		P	ONA-V	a		Alkylat	ie	R	eforma	te	Na	phtha		Inc	lolene	
Component	Ave. Ri	Min.	INDEX	Mass%	Min.	INDEX	Mass%	Min.	INDEX	Mass%	Min.	INDEX	Mass%	Min.	INDEX	Mass%
octene-2	804.40	52.33	804.5	0.082												
050	805.50		-	0.100	60.00		0.110							60.00	-	
i-propylcyclopentane	806.39	52.79 53.21	806.3 808.0	0.109	52.92	806.6	0.119	53.28	808.1	0.019	53.36	808.0	0.125	53.06 53.25	the second s	0.041
2,4,4-trimethylhexane	808.50		000.0	0.120				00.20		0.010			_0.725			0.010
052	810.62	53.85	810.5	0.013												
	812.50										54.39	812.1	0.013			
053	813.47 815.02	54.60 54.93	813.4 814.6	0.044							55.04	814.5	0.073	55.08	814.8	0.013
N1 2,2,3,4-tetramethylpentane	815.02	55.35	814.0	0.031							55.04	614.5	0.073	35.08	814.8	0.013
2,3,4-trimethylhexane	818.10	55.77	817.8	0.057	55.75	817.5	0.585	55.83	817.8	0.022	55.87	817.7	0.049	55.90	817.9	0.207
N2	819.93	56.21	819.4	0.063				56.25	819.4	0.014	56.30	819.3	0.067	56.33	819.4	0.017
	820.85	56.45	820.3	0.016												
N3 2,3,3-trimethylhexene-1	822.29 824.74	56.89 57.55	821.9 824.3	0.069				56.96	822.0	0.028	57.00	821.8	0.107	57.02 57.58	822.0 824.0	
1c,2-dimethylcyclohexane	826.48	57.95	825.7	0.084							58.04	825.6	0.174	58.10		
2,3,5-trimethylhexane	827.51	58.23	826.8	0.172	58.20	826.4	0.116	58.28	826.8	0.094	58.35	826.7	0.304	58.37	826.8	
2,2-dimethylheptane	829.76										59.00					
1.1,4-trimethylcyclohexane	832.56	59.66	831.8	0.530	59.60	831.4	0.006	59.71	831.8	0.030	59.79	831.7	1.549	59.81	831.9	
N4 2,2,3-trimethylhexane	834.07 834.96	60.06 60.42	833.1 834.4	0.031	60.05 60.40	832.9 834.1	0.012	60.12 60.49	833.2 834.5	0.022	60.17 60.55	833.1 834.3	0.033	60.19 60.57	833.2 834.5	0.020
2,2,3-trimethylheptane	836.47	60.80	835.6	0.030	60.40		0.000	<del></del>		0.009	60.55	835.6			0.34,5	0.165
4,4-dimethylheptane	838.68	61.43	837.8	0.323	61.41	837.5	0.020				61.55	837.7	1.205	61.58	837.9	0.175
ethylcyclohexane	840.20															
n-propylcyclopentane	841.38	62.20	840.4	0.076	62.20	840.2	0.011				62.33	840.3	0.156	62.35	840.5	0.027
*1c,3c,5-trimethylcyclohexane 2.5-dimethylheptane	841.40 842.63	62.68	841.9	0.326	62.66	841.7	0.192	62.74	842.0	0.179	62.80	841.9	0.421	62.84	842.1	0.212
3,3-dimethylheptane	843.96	63.09	843.3	0.086	63.04	842.9	0.020	63.16	843.4	0.062	63.23	843.3	0.101	63.27	843.5	0.212
3,5-dimethylheptane	845.02	63.30	843.9	0.038						0.0	63.46	844.0	0.100			
2.6-dimethylheptane	846.47	63.79	845.5	0.083							63.93	845.5	0.188	63.95	845.7	0.033
1,1,3-trimethylcyclohexane	848.43	64.40	847.5	0.070							64.51	847.4	0.095	64.55	847.6	0.022
2,4-dimethylheptene-1	849.43 850.89															
N8	852.36	65.77	851.8	0.046							65.98	852.0	0,103	66.03	852.2	0.020
N10	853.04															0.020
ethylbenzene	854.65	66.41	853.7	0.726	66.43	853.7	0.032	66.64	854.3	7.364	66.54	853.7	0.797	66.61	854.0	2.653
N11	854.70															
1c,2t,4t-trimethylcyclohexane	856.34 858.51	66.91 67.63	855.3 857.5	0.222	66.90	855.1	0.049				67.04 67.75	855.3 857.4	0.580	67.08	855.5	0.106
2-methyloctene-1	859.80	68.01	858.6	0.030							07.75	4,100	0.042			
14	860.89	68.51	860.1	0.033						-	68.61	859.9	0.030			
2-methyloctene-2	862.14	69.05	861.7	0.021												
N12	863.00	69.25	862.3	0.016												
N13 1,3-dimethylbenzene	863.77 864.22	69.69	863.6	1.828				69.98	864.3	10.485	69.81	863.5	1.833	69.94	863.9	5.660
1,4-dimethylbenzene	865.20	70.06	864.6	0.693				70.31	865.2	4.479	70.18	864.6	0.558	70.28	864.9	2.475
2,3-dimethylheptane	866.02	70.36	865.5	0.261	70.32	865.3	0.127				70.47	865.4	0.560			
3,4-dimethylheptane	667.94	70.99	867.3	0.102	70.93	867.0	0.019	71.09	867.5	0.029	71.11	867.2	0.207	71.15	867.4	0.049
3,4-dimethylheptane	868.78	71.30	868.2	0.042	71.23	867.9	0.021	71.38	868.3	0.029	71.36	868.0	0.065	71.48	868.4	0.032
N14 I5	869.70 870.95	71.62	869.1 870.5	0.033			{	72.23	870.7	0.053	71.74	869.0 870.3	0.048	71.82	869.3 870.6	0.012
4-ethylheptane	872.73	72.83	872.5	0.025												
4-methyloctane	873.81	73.19	873.5	0.393				73.27	873.6	0.217	73.30	873.4	0.557	73.34	873.6	0.187
2-methyloctane	874.76	73.55	874.4	0.560	73.53	874.3	0.006	73.63	874.6	0.215	73.66	874.4	0.822	73.69	874.5	0.222
N15 1c,2t,3-trimethylcyclohexane	876.00 877.96	73.95 74.66	875.5 877.5	0.045							74.05	875.4 877.4	0.072	74.10	875.7 877.7	0.018
3-ethylheptane	879.11	75.19	878.9	0.135	+			75.24	878.9	0.063	75.29	878.8	0.206	75.32	878.9	0.033
3-methyloctane	880.24	75.62	880.0	0.577				75.68	680.1	0.288	75.72	879.9	1.004	75.75	880.1	0.280
1c,2t,4c-trimethylcyclohexane	881.67	76.05	881.2	0.061	76.23	881.6	0.042				76.17	881.1	0.090	76.40	881.8	
1,1,2-trimethylcyclohexane	882.78 883.47	76.49	882.3	0.065	76.49	882.3	0.007	70.00	000.0		76.60	882.3	0.158	76.64	882.5	0.014
1.2-dimethylbenzene	883.47	76.83	883.2 884.8	1.011	76.86	883.2	0.062	76.98	883.5	5.364	76.92 77.56	883.1 884.8	0.970	76.99 77.48	883.4 884.6	3.212
16	885.34				77.60	885.2	0.044			- 1	77.91	885.7	0.020	77.76	885.4	0.082
17	886.38	77.99	886.2	0.054	77.97	886.1	0.296				78.08	886.1	0.022	78.13	886.3	0.141
N18	887.87															
N19	888.36	78.70	888.1	0.323				78.62	887.8	0.011	78.80	888.0	0.990	78.83	888.1	0.172
nonene-1	889.00 889.40	78.91	888.6 889.0	0.036					~		79.02 79.15	888.5	0.059			<b></b>
18	889.78	79.32	889.6	0.112							79.41	889.5	0.332	79.45	889.7	0.047
N20	890.51	79.81	890.9	0.083	79.80	890.8	0.442				79.90	890.8	0.030	79.95	890.9	0 141
19	891.29	80.20	891.8	0.033							80.26	891.6	0.057	80.30	891.8	0.011
-butylcyclopentane	892.11	80.54	892 7	0.091							80.70	892.7	0.116	80.69	892 8	0 024
N21	892.96		<u> </u>	السمح										1		

TABLE A1.2 Continued

		PC	DNA-V	a	1	Alkylate	:	Re	formate	e	Nap	htha		Indo	olene	
Component	Ave. Rl 894.00	Min.	INDEX	Mass%	Min.	INDEX	Mass%	Min.	INDEX	Mass%	Min.	INDEX	Mass%	Min. 81.25	INDEX	Mass%
t-7-methyloctene-3	895.10													01.20	094.2	0.003
N22	895.99	81.89	896.0	0.113							81.81	895.5	0.068		1	
	896.76	82.22	896.8	0.019												
											82.22	896.5				
N23/c-nonene-2	897.24	82.46	897.4	0.070						<u> </u>	82.57	897.3	0.083	82.61	897.5	0.016
t-nonene-3	897.94 898.44										83.04	896.5	0.029			
110	898.70	82.93	898.5	0.081	83.01	898.7	0.242				83.26	899.0		83.15	898.8	0.110
	899.19	83.17	899.1	0.026	83.33	899.4	0.007	_								
n-nonane	900.20	83.55	900.0	1.495				83.57	900.0	0.224	83.68	900.0	4.771	83.64	900.0	0.691
1,1-methylethylcyclohexane	901.39															
3,7-dimethyloctene-1	903.40															
N24	904.38	84.17	903.4	0.033							84.27	903.2 904.7		84.69	005.4	0.042
N25 t-2,2,5,5-tetramethylhexene-3	905.50 906.68	84.43	904.9	0.108							84.54	904.7	0.056	84.58	905.1	0.013
1-2,2,3,3-ugu au neu iya rezier as-3	911.02	85.55	910.9	0.008							85.60	910.5	0.019			
i-propylbenzene	912.28	85.80	912.3	0.061				85.83	912.3	0.295	85.87	911.9		85.90	912.3	0.207
N26	913.43															
N27	914.45	86.15	914.1	0.145	86.27	914.7	0.020				86.22	913.8	0.493	86.25	914.1	0.068
c-nonene-3	915.00															
111	916.40				86.50	915.9	0.015									
i-propylcyclohexane	917.51	86.75	917.3	0.086				86.79	917.4	0.009	86.82	917.0		86.85	917.4	0.036
	918.60	87.06	919.0	0.011							87.07	918.3	0.025			
112 2.2 denote (annual)	921.30 922.59	87.53	921.4	0.096	87.51 87.86	921.2 923.1	0.130	87.57	921.4	0.013	87.60	921.1	0.228	87.64 88.00	921.5 923.4	0.093
2.2-dimethyloctane	924.39	88.13	924.6	0,135	88.11	924.4	0.037	88,16	924.5	0.029	88.20	924.2	0.274	88.21	923.4	0.016
2,4-dimethyloctane	926.32	88.49	926.4	0.018		324.4	0.017	00.10	824.0	0.029	88.56	926.1	0.274	00.21	324.3	0.042
N29	927.99	88.75	927.8	0.037							88.82	927.5	0.101	88.85	927.8	0.014
2,6-dimethyloctane	930.83	89.33	930.7	0.221	89.36	930.8	0.006	89.39	930.8	0.014	89.40	930.5		89.43	930.8	0.107
2,5-dimethyloctane	932.66	89.75	932.9	0.144	89.72	932.7	0.021	89.78	932.8	0.038	89.81	932.6	0.245	89.84	932.9	0.050
	934.50				90.51	936.7	0.053									
n-butylcyclopentane	936.13	90.38	936.1	0.078							90.44	935.8	0.212	90.48	936.2	0.028
113	937.41	90.68	937.7	0.078				90.71	937.6	0.015	90.76	937.4	0.179	90.66	937.1	0.031
														90.78	937.7	0.028
N30	938.04	90.83 91.21	938.4 940.3	0.059				90.84	938.2	0.016	90.93 91.26	938.3 939.9	0.125			
3,3-dimethyloctane	942.30	91.66	942.5	0.295	91.62	942.3	0.011	91.68	942.4	0.039	91.20	942.3	1.121	91.75	942.6	0.158
N31	943.42			0.200	51.02	0.0	0.011	37.00		0.000	92.15	944.4	0.241		342.0	000
	944.55	92.07	944.6	0.077										92.18	944.7	0.015
	944.95													92.27	945.2	0.011
n-propylbenzene	946.33	92.43	946.4	0.242				92.46	946.3	1.417	92.49	946.1	0.203	92.52	946.4	0.863
	947.54	92.70	947.7	0.056				92.73	947.6	0.009	92.76	947.4	0.190	92.80	947.8	0.024
3,6-dimethyloctane	948.31	92.85	948.5	0.051				92.89	948.4	0.007	92.92	948.2	0.069			
3-methyl-5-ethylheptane	949.41	93.08	949.6	0.125							93.15	949.4	0.669	93.18	949.6	0.063
N32 1,3-methylethylbenzene	951.22 954.42	93.39 94.07	951.1 954.4	0.058				94.16	954.6	4.421	93.48 94.13	951.0 954.1	0.158	94.19	954.6	2 4 2 9
1.4-methylethylbenzene	956.22	94,44	956.2	0.359				94.51	956.2	1.972	94.50	955.9	0.300	94.55	956.3	2.428
N33	958.16	94.79	957.9	0.066							94.86	957.7	0.383	94.89	957.9	0.037
1,3,5-trimethylbenzene	961.92	95.63	961.9	0.544				95.69	961.9	2.101	95.70	961.7	0.985	95.73	962.0	1.370
2.3-dimethyloctane	961.99				95.72	962.2	0.019									
115	963.67	96.05	963.9	0.081				96.08	963.7	0.025	96.11	963.7	0.144	96.14	963.9	0.025
N34	964.76	96.20	964.6	0.024							96.27	964.4	0.158			
116	966.53							~ ~ ~		0.000				07.05		
5-methylnonane	967.89	96.93 97.25	968.1 969.6	0.159	97 26	969.5	0 4 17	96.96	967.9	0.023	97.00 97.32	967.9 969.4	0.262	97.03	968.1	0.033
1,2-methylethylbenzene	970.33	97.25	970.2	0.219	31.20	309.0	0.41/	97.43	970.1	1.356	97.32	970.0		97.49	970.3	1.308
2-methylnonane	971.77	97.75	971.9	0.300				97.78	971.7	0.051	97.82	971.7	0.218	97.84	970.3	0.082
	973.13	98.04	973.3	0.049							98.07	972.9				
3-ethyloctane	974.47	98.33	974.6	0.080				98.35	974.4	0.013	98.40	974.4	0.255	98.43	974.7	0.027
N35 .	975.89	98.57	975.7	0.059							98.65	975.6				
3-methylnonane	977.26	96.93	977.4	0.260				98.96	977.2	0.060	99.00	977.2	0.622	99.03	977.4	0.077
	978.30	99.14	978.3	0.030												
N36	979.33										99.55	979.8	0.028			
3-ethyl-2-methylheptene-2	979.35	00.54	080.0			000.0	0.446				00.70		- 0.000	00.07		
118	980.12 981.56	99.51	980.0	0.048	99.57 99.79	980.2 981.2	0.116	99.92	981.5	0.010	99.78	980.8	0.069	99.67	980.4	0.111
119							0.005	- <del>33</del> .82	501.3	0.010	99.99	981.8	0.049			
	901.50				100 121											
1.2.4-trimethylbenzene		100.22	983.2	1,286	100.12	982.6 983.6		100 32	983.3	5,960	100.28	983 1	1,477	100 34	983.4	3,921
1,2,4-trimethylbenzene *t-butylbenzene	961.50 963.40 963.42	100.22	983.2	1.286	100.12	962.6	0.008	100.32	983.3	5.960	100.28	983.1	1.477	100.34	963.4	3.921
	983.40	100.22	983.2	1.286				100.32	983.3	5.960	100.28	983.1 983.9	1.477 0.266	100.34	963.4	3.921
	983.40 983.42	100.22	983.2 985.5	1.286				100.32	983.3	5.960				100.34	963.4	3.921

TABLE A1.2 Continued

[2]         (97.4)         (97.2) <th></th> <th></th> <th>Р</th> <th>ONA-V</th> <th>'a</th> <th></th> <th>Alkyla</th> <th>te</th> <th>R</th> <th>eforma</th> <th>te</th> <th>Na</th> <th>phtha</th> <th></th> <th>Inc</th> <th>dolene</th> <th></th>			Р	ONA-V	'a		Alkyla	te	R	eforma	te	Na	phtha		Inc	dolene	
122         161 20 <th>Component</th> <th>Ave. RI</th> <th>Min.</th> <th>INDEX</th> <th>Mass%</th> <th>Min.</th> <th>INDEX</th> <th>Mass%</th> <th>Min.</th> <th>INDEX</th> <th>Mass%</th> <th>Min.</th> <th>INDEX</th> <th>Mass%</th> <th>Min.</th> <th></th> <th>Mass%</th>	Component	Ave. RI	Min.	INDEX	Mass%	Min.	INDEX	Mass%	Min.	INDEX	Mass%	Min.	INDEX	Mass%	Min.		Mass%
C2         Bes 12         Image: Second Secon	121	987.40	101.12	987.3	0.082	101.06	986.9	0.029				101.18	987.2	0.113	101.18	987.2	0.050
Big7         Big 32         Big 32 <td></td> <td></td> <td></td> <td>988.5</td> <td>0.059</td> <td>101.19</td> <td>967.5</td> <td>0.038</td> <td></td> <td></td> <td></td> <td></td> <td></td> <td></td> <td></td> <td></td> <td></td>				988.5	0.059	101.19	967.5	0.038									
Bei 24         102.00         991.4         0.019         0.019         0.021         994.4         0.022         0.021           11-mathyl-parcyal-prophylications         993.5         102.0         993.5         0.021         994.4         0.022         994.4         0.022         994.4         0.022         994.4         0.022         994.5         0.021         994.5         0.021         994.5         0.021         994.5         0.022         994.5         0.021         994.5         0.022         994.5         0.022         0.024         997.4         0.022         0.023         0.025         997.4         0.022         0.024         997.4         0.022         0.023         0.024         997.4         0.024         997.4         0.023         0.024         997.4         0.024         0.024         997.4         0.022         0.021         0.024         997.4         0.024         0.024         997.4         0.023         0.024		_				<u> </u>		ļ		ļ				the second s		ļ	
occuration         Sec. 51	N37					·		<u> </u>		ļ							
11-methy-Approx/partner         983.5         102.5         983.1         02.5         983.1         0.72         984.3         0.02         102.0         984.3         0.02         984.3         0.02         984.3         0.02         984.3         0.02         984.3         0.02         984.3         0.02         984.3         0.02         984.3         0.02         984.3         0.02         984.4         0.03         986.4         0.02 <td>dagage t</td> <td></td> <td></td> <td>991.4</td> <td>0.019</td> <td></td> <td></td> <td></td> <td></td> <td></td> <td></td> <td>102.13</td> <td>991.4</td> <td>0.022</td> <td></td> <td></td> <td></td>	dagage t			991.4	0.019							102.13	991.4	0.022			
3.3-metry-increase         990.5         1				903.6	0.078							102 51	003 1	0 122		<del>                                      </del>	
124         994.83         102.70         994.24         0.773         102.72         194.74         0.00         957         0.007         102.70         994.20         0.773         102.72         194.74         0.00         957         0.005         957.7         102.78         994.20         0.773         102.78         994.20         0.773         102.78         994.20         0.773         102.78         994.20         0.773         102.78         994.70         0.023         0.976         0.00         995.70         103.44         997.7         103.44         997.7         0.023         0.976         0.00         0.966         0.00         996.70         0.023         0.484         0.00.74         0.017         0.023         0.026         0.00         0.046         0.00.74         0.027         0.03.84         0.048         0.00.75         0.023         0.026         0.0				355.0	0.070							102.31		0.122			
-backfortiane         996 56         0.006         90.77				994.3	0.052	102.60	993.7	0.051				102.75	994.2	0.173	102.72	994.1	0.096
9962.00         9962.00         9962.00         9962.00         9962.00         997.7         10.3.2         997.7         10.3.2         997.7         10.3.2         997.7         10.3.2         997.7         10.3.2         997.7         10.3.2         997.7         10.3.2         997.7         10.3.2         997.7         10.3.2         997.7         10.3.2         997.7         10.3.2         997.7         10.3.2         997.7         10.3.2         997.7         10.3.2         997.7         10.3.2         997.7         10.3.2									103.00	995.3	0.127		995.5				0.049
Image: biology and set of the se		996.20				103.17	996.2	0.023									
sec-box/seriane         997.70         103.44         997.8         0.528         103.46         997.4         0.327         103.46         997.4         0.328         100.20         103.82         997.8         0.128         100.46         100.20         103.82         997.8         0.128         100.44         100.21         103.82         100.71         100.82         100.72         100.82 </td <td>125</td> <td>996.84</td> <td></td> <td></td> <td></td> <td>103.31</td> <td>996.9</td> <td>0.017</td> <td></td> <td></td> <td></td> <td></td> <td></td> <td></td> <td>103.30</td> <td>996.6</td> <td>0.030</td>	125	996.84				103.31	996.9	0.017							103.30	996.6	0.030
996 70         103.00         906.00         20.00         0.00			<u> </u>														
nedescription         100.02         100.02         100.02         100.02         100.02         0.048         0.048         000.01         3.488         100.03         10	sec-butylbenzene			997.6	0.051				103.46	997.3	0.129	103.49	997.4	0.327	103.52	997.6	0.086
DB         1001,71         Description         104.18         1001,80         1004.34         1001,80         1004.29         1001,70         Description           12.3-methylbenzare         1006.80         104.47         1005.4         0.56         107         104.54         1005.2         0.56         107         104.54         1005.2         0.56         107.6         105.6         0.56         107         105.65         107.6         105.65         107.6         105.65         107.6         105.64         105.81         1006.4         0.58         1011.8         105.81         1006.4         0.58         1011.8         105.81         1012.8         103.81         1006.4         1013         105.80         1013.1         0.50         1013.1         0.50         1013.1         0.50         1013.1         0.50         1013.1         0.50         1013.1         0.50         1013.1         0.50         1013.1         0.50         1013.1         0.50         1013.1         0.50         1013.1         0.50         1013.1         0.50         1013.1         0.50         1013.1         0.50         1013.1         0.50         1013.1         0.50         1013.1         0.50         1013.1         0.50         1013.1         0.5						103.80	9999.0	0.008									
NSB         1003.39         Gued         Cond         Cond <thcond< th="">         Cond         Cond         <t< td=""><td></td><td></td><td>103.99</td><td>1000.0</td><td>0.739</td><td>404.40</td><td>4004.4</td><td>0.000</td><td>104.00</td><td>999.0</td><td>0.048</td><td></td><td></td><td></td><td></td><td></td><td>0.211</td></t<></thcond<>			103.99	1000.0	0.739	404.40	4004.4	0.000	104.00	999.0	0.048						0.211
12.3-memy-benzame         1006.8         0.064         0.311         10.40         1005.8         1005.4         0.065         0.07           13.memy-benzame         1006.44         1063.3         1000.7         0.057         105.84         1006.4         0.058         0.064         0.057         105.84         1006.4         0.058         0.064         0.057         105.84         1006.4         0.058         101.3         105.97         101.3         105.84         1006.2         0.077         106.83         101.2         0.058         101.3         105.84         100.40         0.038         101.65         0.013         105.84         100.7         0.058         101.3         105.84         101.77         0.020         106.82         101.78         0.144         0.031         106.85         101.8         0.141         101.84         0.031         106.85         101.8         0.141         0.041         0.031         106.85         101.78         0.142         0.021         102.85         0.021         102.85         0.021         102.85         0.021         102.85         0.021         102.85         0.021         102.85         0.021         102.85         0.024         0.028         102.46         0.021         102.85			104.46	1002.4	0.040	104.18	1001.1	0.028							104.29	1001.7	0.020
methy-torghemane         1006.70         1005.81         1006.81         1007.8         1005.81         1006.81         1007.81         1006.81         1007.81         1008.84         1007.81         1008.84         1007.81         1002.81         0008         0.55         0.55         1007.81         1022.81         0.055         0.056         0.057         1007.81         1022.81         0.056         0.057         1007.81         1022.81         0.056         0.057         0.057         1027.81         1023.11         0.056         0.057         0.057         1027.81         0.023         0.056         0.057         0.057         0.057         0.057         0.057         0.057         0.057         0.057         0.057         0.057         0.057         0.057 <th< td=""><td></td><td></td><td></td><td></td><td></td><td></td><td></td><td></td><td>104.90</td><td>1005.9</td><td>1 075</td><td></td><td></td><td></td><td>104.96</td><td>1006.5</td><td>0.751</td></th<>									104.90	1005.9	1 075				104.96	1006.5	0.751
13.metry-berophenzame         1008 44         106 33         1008 7         106 34         1008 1         0.12         105 34         1008 1         0.12         105 34         1008 1         0.12         105 34         1008 1         0.12         105 34         1008 1         0.12         0.03         1006 1         0.12         0.03         1008 1         0.13         105 34         1012 6         0.03         105 34         1012 6         0.13         105 34         1017 7         106 45         1016 7         1008 1         1017 7         1008 4         1017 7         1008 4         1017 7         1008 5         1011 4         0.116 5         0.016 4         1018 4         1018 7         0.026 1         1014 4         1018 4 <td>·</td> <td></td> <td></td> <td></td> <td></td> <td>105.16</td> <td>1008.2</td> <td>0.007</td> <td></td> <td></td> <td></td> <td></td> <td></td> <td></td> <td></td> <td></td> <td></td>	·					105.16	1008.2	0.007									
NS9         101138         0<	1,3-methyl-i-propylbenzene								105.34	1009.1	0.132				105.40	1009.6	0.078
1014       1058/7       1014/2       10013       1058/4       1013/7       0.068       1017       1068/2       1017       0.068/2       1017       0.068/2       1017       0.068/2       1017       0.068/2       1017       0.068/2       1017       0.068/2       1017       0.068/2       1017       0.068/2       1017       0.068/2       1017       0.068/2       1017       0.068/2       1017       0.068/2       1017       0.068/2       1017       0.068/2       1017       0.068/2       0.072       1022/2       0.068       1017       0.168/2       0.072       1022/2       0.01       107.51       1023/1       0.068       107.28       1023/2       0.072       1022/2       0.072       1072/2       0.072       1072/2       0.072       1072/2       0.072       1072/2       0.072       1072/2       0.072       1072/2       0.072       1072/2       0.071       1072/2       0.071       1072/2       0.071       1072/2       0.071       1072/2       0.071       1072/2       0.071       1072/2       0.071       1072/2       0.071       1072/2       0.077       1072/2       0.077       1072/2       0.077       1072/2       0.077       1072/2       0.071       1022/2																	
107       1014 33       105 87       1014 2       0.013       105 84       1013 7       0.006       0.013       0.015       0.013       0.015       0.013       0.015       0.013       0.015       0.013       0.015       0.013       0.015       0.013       0.015       0.013       0.015       0.016       0.016       0.016       0.016       0.016       0.016       0.016       0.016       0.016       0.016       0.016       0.017       0.017       0.017       0.017       0.017       0.017       0.017       0.017       0.017       0.017       0.017       0.017       0.017       0.017       0.017       0.017       0.017       0.017       0.017       0.017       0.016       0.017       0.017			105.81	1013.1					105.83	1012.6	0.039	105.86	1012.8	0.137	105.89	1013.1	0.026
107         107         106         107         107         108         107 <td>127</td> <td>1014.33</td> <td>105.97</td> <td>1014.2</td> <td>0.013</td> <td>105.94</td> <td>1013.7</td> <td>0.006</td> <td></td> <td></td> <td></td> <td>106.02</td> <td>1014.0</td> <td>0.038</td> <td></td> <td></td> <td></td>	127	1014.33	105.97	1014.2	0.013	105.94	1013.7	0.006				106.02	1014.0	0.038			
23-derrysonadene         1019 44         0.06 27         107 84         0.025         107 84         0.045         106 88         1018 7         0.146         0.06 71         107 89         0.027           sec-bayloydomeane         1022 07         107 23         1023 10         0.056         107 89         107 20         1022 00         0.056         107 80         1022 00         0.056         107 80         1022 10         0.056         107 80         1022 40         0.056         107 80         1022 40         0.056         107 80         1022 40         0.056         107 80         1022 40         0.056         107 80         1022 40         0.056         107 80         1022 40         0.056         107 80         1022 40         0.056         107 80         1022 40         0.064         107 80         1022 40         0.064         107 80         1027 70         0.77 1028 3         0.044         103 14         0.031         0.032         0.069         100 77 1027 40         0.011 70 780         1027 70 77 1028 3         0.044         103 14         0.031         0.032 80         103 13         0.032 80         0.067 100 32         0.069         100 77 100 7	128	_				106.33	1016.5	0.013							106.43	1017.0	0.052
1022.00         107.15         1022.30         0.068         107.29         1022.02         0.221																	
Sec-bayley/godresane         107230         107231         102237         107231         102237         107281         102237         0.05           102450         10745         10247         0.051         10725         10254         0.056         10755         10254         0.056         10755         10254         0.056         10755         10254         0.056         10755         10254         0.056         10755         10254         0.056         10755         10254         0.056         10755         10257         0.076         10257         0.076         10775         10264         0.056         10759         10277         10766         10277         10766         10277         10776         10278         10277         10776         10278         10277         10776         10278         10277         10776         10278         10277         0.777         10786         10277         10786         10277         0.777         10786         10277         10786         10277         0.777         10786         10277         0.777         10786         10277         0.777         10785         10277         0.777         10785         10277         10787         10278         10277         0.767         1077	2-3-dihydroindene		106.62	1018.9	0.257				106.64	1018.4	0.463				106.71	1018.9	0.208
1024 50         107 45         1027 40         107 46         1024 40         0.068         107 46         1024 42         0.068         107 46         1024 42         0.068         107 46         1024 42         0.068         107 46         1024 42         0.068         107 46         1024 42         0.068         107 46         1025 50         0.028         0.044         0.058         0.044         0.058         0.044         0.058         0.044         0.058         0.044         0.058         0.044         0.058         0.027 8         0.028         0.044         0.058         0.028         0.027 8         0.027 8         0.027 8         0.028         0.027 8         0.027 8         0.027 8         0.028						107.15	1022.3	0.008							407.00	4000.0	
intervent         intervent         intervent         intervent         intervent         intervent         intervent           i30         1024 82         i076         1025 70         i025         i025         i027         i0263         0.044         intervent           1026 50         i027 73         107 96         1027 73         i07 96         1027 71         i07 96         i027 7         i02 47         i03 16         i04 16         i03 16         i06 16         i03 16         i06 16         i03 16         i06 16         i03 16         i06 16         i04 16	sec-butyicyclohexane					107.25	4000 7	0.000									0.016
30         1024 82         107.68         1025.70         0.029         107.77         1026.30         0.044           1025 50         1025.50         1027.80         1027.80         1027.80         0.049         107.96         1027.7         0.272         0.747         107.96         1027.80         0.044         1027.80         1028.80         1028.80         1028.80         1028.80         1028.80         1028.80         1028.80         1028.80         1028.80         1028.80         1028.80         1028.80         1028.80         1028.90         1		1024.50	107.45	1024.7	0.051	107.35	1023.7	0.009				_			107.48	1024.4	0.018
1022 f0         102 f3           12.mem/+-prog/tenzane         102 7 8         0.109         107 91         102 7.4         0.017         107 70         107 96         102 7.8         0.109         107 91         102 7.4         0.019         107 96         102 7.8         0.019         108 49         103 1.4         0.1           3ethysnoare         103 123         0.063         108 2.8         108 2.8         108 2.9         108 2.9         108 49         103 1.4         0.1           103 123         103 2.60         103 1.2         108 2.8         108 2.9         0.105         108 2.9         0.105           103 120         103 2.60         108 67         1033 2.0         0.069         100 2.4         108 2.1         108 2.1         108 2.1         103 2.0         108 2.1         108 2.1         108 2.1         108 2.1         108 2.1         108 2.1         108 2.1         108 2.1         108 2.1         108 2.1         108 2.1         108 2.1         108 2.1         108 2.1         108 2.1         108 2.1         108 2.1         10.2.1         10.2.4         10.2.2         10.2.0         108 2.1         10.2.1         10.2.1         10.2.2         0.2.00         108 2.1         10.2.1         10.2.1         10.2.1         <	130	1024.82	107 68	1026.3	0.034				107 68	1025 7	0.029						
1022.50         0 </td <td></td> <td></td> <td>101.00</td> <td>1020.3</td> <td>0.004</td> <td></td> <td></td> <td></td> <td>107.00</td> <td>102.0.1</td> <td>0.04.5</td> <td>107.17</td> <td>1020.0</td> <td>0.044</td> <td></td> <td></td> <td></td>			101.00	1020.3	0.004				107.00	102.0.1	0.04.5	107.17	1020.0	0.044			
12.methyl-progybenzene         102.77         107.90         1027.8         0.109         107.91         1027.4         0.019         107.96         1027.7         0.747         107.96         1027.8         0.108         108.48         103.14         0.1           3ethylmonane         103.13         108.48         103.18         0.063         108.38         1030.9         0.044         108.55         1031.7         0.376         108.49         1031.4         0.1           103.260         1032.26         106.67         1032.2         0.0667         1032.2         0.0667         1032.2         0.0667         1032.2         0.0667         1032.2         0.0667         1032.2         0.0667         1032.2         0.0667         1032.2         0.0667         1032.2         0.0667         1032.2         0.0667         1032.2         0.0667         1032.2         0.0607         1038.2         0.077         0.018         0.0182.2         0.028.2         0.0182.2         0.028.2         0.0198.4         1038.2         0.0198.4         1038.2         0.0198.4         1038.2         0.0198.4         1038.2         0.0198.4         1038.2         0.0198.4         0.028.2         0.028.2         0.0198.4         0.028.2         0.0198.4         0.028.2																	
3-bithylnonane         102:840         108:48         103:18         0.063         108:38         1030:9         0.044         103:17         0.376         108:49         1031:4         0.376           N40         1032:28         108:38         1030:9         0.044         104:29         106:71         1032:29         105         108:38         0.165         106:71         1032:29         108:38         0.115         108:82         1033:7         0.106         108:29         0.105         108:20         0.033:7         0.065         108:38         0.115         108:82         1033:7         0.068         1033:7         0.055         108:37         1033:7         0.016         108:29         0.105         108:20         103:37         0.016         108:29         103:38         0.016         108:20         103:37         0.021         103:38         0.046         103:38         0.046         103:38         0.045         103:38         0.046         103:38         0.046         103:38         0.046         103:38         0.046         103:38         0.046         103:38         0.045         103:39         0.215         109:70         103:78         0.215         103:78         0.215         103:38         0.245         0.24	1,2-methyl-i-propylbenzene		107.90	1027.8	0.109				107.91	1027.4	0.013	107.96	1027.7	0.747	107.98	1027.8	0.035
NHO         1032 20         Image: Second Sec		1029.40	108.48	1031.8	0.063							108.55	1031.7	0.376	108.49	1031.4	0.217
1032.60         108.71         103.22         0.066         108.71         103.29         0.105         108.82         103.37         0.105           131         1033.20         108.67         1033.20         0.066         0.055         109.24         103.85         0.105         0.02         109.85         100.85         0.021         109.24         103.65         0.024         109.24         103.65         109.24         109.24         109.24         109.24         109.24         109.24         109.24         109.24         109.24         109.24         109.24         109.24         109.24         109.24         109.24         109.27         103.97 <t< td=""><td></td><td></td><td></td><td></td><td></td><td>108.38</td><td>1030.9</td><td>0.044</td><td></td><td></td><td></td><td></td><td></td><td></td><td></td><td></td><td></td></t<>						108.38	1030.9	0.044									
131       1033.20       108.67       1033.22       0.069       108.65       1038.62       1033.7       0         132       1036.62       109.17       1036.62       109.27       1036.62       109.24       109.24       109.24       109.24       109.24       109.24       109.24       109.27       109.26       109.27       109.26       109.27       109.26       109.27       109.26       109.27       109.26       109.29       109.20       109.20       109.20       109.20       109.20       109.20       109.22       100.66       109.22       100.67       109.22       100.66       109.22       100.66       109.22       100.61       104.22       0.27       100.61       104.22       0.27       100.61       104.22       0.27       100.61       104.22       0.27       100.61       104.22       0.27       100.61       104.22       0.27       100.61       104.22       0.27       100.61       104.22       0.27       100.61       104.22       0.27       100.61       104.22       0.27       100.61       104.22       0.27       100.61       104.22       0.27       100.61       104.22       0.27       100.61       104.22       0.27       100.61       104.22       0.27 </td <td>N40</td> <td></td>	N40																
1035 50       1036 6       0.023       1092 1       1096 4       1096 4       1096 5       0.242       1092 7       1008 6       0.021         132       1036 6.5       1094 5       1038 6       0.020       109.27       1038 6.5       0.242       1092 7       1038 6.5       0.242       1092 7       1038 6.5       0.242       1092 7       1038 6.5       0.242       1092 7       1038 6.5       0.242       1092 7       1038 6.5       0.242       1092 7       1038 6.5       0.242       1092 7       1038 6.5       0.242       1092 7       1038 6.5       0.242       1092 7       1005 6       0.422       0.215       109 7.0       1039 7       0.133       1044 20       0.245       10.06       1042 2       0.255       10.06       1042 2       0.225       10.06       1045 2       0.225       10.06       1045 2       0.225       10.06       1045 2       0.226       110.06       1042 2       0.226       110.06       1042 2       0.275       110.76       1047 8       110.76       1047 8       110.76       1047 8       110.76       1047 8       110.76       1047 8       110.76       1047 8       110.76       1047 8       110.76       1047 8       1007 8       1047 7       100															-		
132         1036.92         109.17         1038.6         0.053         109.24         109.24         1038.5         0.242         109.27         1038.6         0.021           1.3-deethytbenzene         1039.57         109.53         109.64         1039.57         1039.50         1039.50         1039.50         1039.50         1039.50         1039.52         0.25         109.72         1039.52         0.25         109.72         1039.50         1039.50         1039.50         1039.50         1039.50         1039.50         1039.50         1039.50         1039.50         1039.70         1039.70         1039.70         1039.50         1039.70         1039.70         1039.70         1039.70         1039.70         1039.70         1039.70         1039.70         1039.70         1039.70         1039.70         1039.70         1039.70         1039.70         1039.70         1042.2         0.220         101.06         1042.2         0.329         10.72         1042.2         0.329         103.20         110.75         1042.2         0.329         110.71         1044.2         0.329         110.71         1046.0         111.70         1046.70         0.147         110.79         1047.2         0.027         103.51         101.51         101.51         101	131		108.67	1033.2	0.089							108.85	1033.8	0.115	108.82	1033.7	0.012
1038.53       109.45       1038.5       0.020       109.37       1037.7       0.014       109.60       1038.3       0.060       109.48       1038.2       0.067       109.70       1038.3       0.060       109.48       1038.2       0.025       109.70       1038.3       0.060       109.48       1038.2       0.014       109.70       1038.3       0.067       0.077       0.038.7       0.773       1038.3       108.70       1039.4       0.477       109.73       1039.9       0.215       109.70       1039.7       0.773       1039.7       0.773       1039.7       0.773       1039.7       0.773       1039.7       0.773       1039.7       0.773       1039.7       0.773       1039.7       0.773       1039.7       0.773       1039.7       0.773       1039.7       0.773       1039.7       0.773       1039.7       0.773       1039.7       0.773       1039.7       0.773       1039.7       0.777       104.7.0       0.771       104.8       0.642.2       0.260       110.06       1042.2       0.260       110.06       1042.2       0.260       110.06       1042.2       0.260       110.06       1042.2       0.260       110.65       1045.2       0.261       0.777       1047.0       0.1	122		100 17	1026.6	0.062	+						100.24	1026 5	0.242	100 27	1026.0	0.017
1.3-dethybenzene         1039.97         109.63         1039.7         109.02         1041.5         109.02         1041.5         0.030         0.477         109.073         1039.9         0.215         109.70         1039.7         0.7           1.3-methy4-n-propylbenzene         1042.60         110.01         1042.4         0.257         110.04         100.42         0.222         0.260         110.06         1042.2         0.260         110.06         1042.2         0.260         110.06         1042.2         0.260         110.06         1042.2         0.260         110.06         1042.2         0.260         110.06         1042.2         0.260         110.06         1042.2         0.27         110.06         1042.2         0.260         110.06         1042.2         0.260         110.06         1042.2         0.260         110.77         1047.0         0.477         109.6         0.249         111.17         1049.6         0.244         111.27         1047.0         0.477         105.4         0.402         111.42         1051.4         0.477         101.42         1051.4         0.477         101.42         1051.4         0.477         101.42         1051.4         0.477         101.42         1051.4         0.477         101.42	132					100 27	1037.7	0.014									0.101
1040.50         109.92         1041.5         0.030         10.04         10.06         10.22         0.260         110.06         1042.2         0.260         110.06         1042.2         0.260         110.06         1042.2         0.260         110.06         1042.2         0.260         110.06         1042.2         0.260         110.06         1042.2         0.260         110.06         1042.2         0.260         110.06         1042.2         0.260         110.06         1042.2         0.260         110.06         1042.2         0.260         110.06         1042.2         0.260         110.06         1042.2         0.260         110.06         1042.2         0.260         110.06         1042.2         0.260         110.06         1042.2         0.260         110.06         1042.2         0.260         110.06         1042.2         0.260         110.06         1044.2         0.262         110.77         1047.0         0.1047.2         0.07           1.3-demthyl-propylbenzene         1047.7         1047.2         0.077         111.07         1046.5         0.042         111.27         1060.4         0.042         111.42         1051.4         0.062         111.42         1051.4         0.062         111.68         1053.1	1.3-diethythenzene					108.31	1037.1	0.014	109.64	1039.4	0 477						0.143
1.3-methyl-n-propybenzene       1042.60       110.01       1042.4       0.257       110.04       1042.1       0.942       110.06       1042.2       0.260       110.06       1042.2       0.260       110.06       1042.2       0.260       110.06       1042.2       0.260       110.06       1042.2       0.260       110.06       1042.2       0.260       110.06       1042.2       0.260       110.06       1042.2       0.260       110.06       1042.2       0.260       110.06       1042.2       0.260       110.06       1042.2       0.260       110.06       1042.2       0.260       110.06       1042.2       0.260       110.06       1042.2       0.260       110.06       1042.2       0.260       110.07       1046.2       0.279       110.07       1046.2       0.241       110.74       1046.0       0.147       110.76       1042.2       0.260       111.6       1064.2       0.249       111.10       1044.9       0.141       110.74       0.147       10.74       0.147       10.74       0.147       10.54       0.042       111.42       1054.6       0.042       111.42       1055.4       0.404       111.25       1052.3       0.245       111.42       1055.5       0.013       111.25       1055.3	1,0 0,00,00,00,00,00					109.92	1041.5	0.030								1000.1	0.1-0
33       1044.35       110.31       1044.4       0.064       110.36       1044.2       0.329       10         1.4-dethybenzene       1045.25	1,3-methyl-n-propylbenzene		110.01	1042.4	0.257				110.04	1042.1	0.942	110.06	1042.2	0.260	110.06	1042.2	0.737
1.4-methyl-n-propyblenzene       1046.40       110.57       1046.2       0.152       110.60       1046.1       0.008       110.59       1045.9       0.596       110.62       1046.0       0.110       110.65       1046.2       0.224         1.3-dimethyl-5-ethybenzene       1049.78       111.07       1049.6       0.249       111.10       1049.4       0.934       111.12       1049.4       0.184       111.15       1049.6       0.249         1.2-diethybenzene       1051.72       111.32       1051.2       0.038       111.36       1051.1       0.070       111.42       1051.4       0.042         12-diethybenzene       1055.172       111.32       1051.2       0.038       111.36       1051.1       0.070       111.42       1051.4       0.040         34       1055.80       111.95       1055.5       0.013       111.28       1054.6       0.093       111.48       1054.6       0.093       112.26       1055.7       0.062       111.68       1055.7       0.062       112.34       1057.6       0.176       112.34       1057.6       0.176       112.26       1058.7       0.047       112.34       1057.6       0.176       112.34       1057.6       0.176       112.60       1058.8 <td>133</td> <td>1044.35</td> <td>110.31</td> <td>1044.4</td> <td>0.064</td> <td></td> <td></td> <td></td> <td></td> <td></td> <td></td> <td>110.36</td> <td>1044.2</td> <td>0.329</td> <td></td> <td></td> <td></td>	133	1044.35	110.31	1044.4	0.064							110.36	1044.2	0.329			
Dutybenzene         1047.48         110.72         1047.2         0.097         110.74         1046.9         0.224         110.77         1047.0         0.147         110.79         1047.2         0.06           1.3-dimethyl-5-ethylbenzene         1049.78         111.07         1049.6         0.224         111.10         1049.4         0.147         110.79         1047.0         0.147         110.79         1047.2         0.0           1.2-diethylbenzene         1051.72         111.32         1051.2         0.038         111.36         1051.1         0.070         111.27         1049.4         0.147         1045.6         0.44           1.2-diethylbenzene         1053.10         111.49         1052.4         0.040         111.35         1052.3         0.246         111.42         1051.4         0.04         111.42         1051.4         0.042         111.42         1051.4         0.042         111.42         1051.4         0.042         111.42         1051.4         0.042         111.42         1051.4         0.042         111.42         1051.4         0.042         111.42         1051.4         0.042         111.42         1051.4         0.042         111.42         1051.4         0.042         111.42         1051.4         <	1,4-diethylbenzene																
1.3-dimethyl-S-ethylbenzene       1049.78       111.07       1049.6       0.249       111.10       1049.4       0.934       111.12       1049.4       0.184       111.15       1049.6       0.442         1.2-diethylbenzene       1051.80       111.32       1051.2       0.038       111.36       1051.1       0.070       111.42       1051.4       0.442        decahydronaphthalene       1053.12       0.44       111.33       1054.7       0.032       111.88       1054.6       0.934       111.88       1054.6       0.934        decahydronaphthalene       1053.12	1,4-methyl-n-propylbenzene					110.60	1046.1	0.008									0.264
12-deethytbenzene         1051.72         111.32         1051.72         111.32         1051.72         111.32         1051.72         111.42         1051.4         0.042           34         1051.80         111.49         1052.4         0.040         111.36         1051.1         0.070         111.42         1051.4         0.042           34         1051.80         111.49         1052.4         0.040         111.35         1055.3         0.246         111.45         1053.1         0.0           -decathytronaphthalene         1053.80         111.83         1054.7         0.032         111.28         1055.7         0.062         111.23         1057.4         0.062         112.34         1057.6         0.175         112.34         1057.6         0.175         112.34         1057.6         0.047         112.34         1057.6         0.047         112.34         1057.6         0.047         112.34         1057.6         0.047         112.34         1057.6         0.047         112.34         1057.4         0.047         112.34         1057.6         0.047         112.35         1058.7         0.047         112.35         1058.7         0.047         112.35         1058.5         0.036         112.36         1055.5	n-butylbenzene																0.080
1.2-dethytbenzene       1051.72       111.32       1051.2       0.038       111.36       1051.1       0.070       111.42       1051.4       0.037         34       1051.80       111.49       1052.4       0.040       111.36       1051.1       0.070       111.82       1052.3       0.246       111.65       1053.1       0.0        decahydronaphthalene       1053.12       111.83       1054.7       0.032       111.88       1055.7       0.062       111.65       1055.7       0.062       111.65       1055.7       0.062       112.34       1057.6       0.175       112.34       1057.6       0.175       112.34       1057.6       0.175       112.34       1057.6       0.176       112.34       1057.6       0.176       112.34       1057.6       0.176       112.34       1057.6       0.176       112.34       1057.6       0.176       112.34       1057.6       0.176       112.34       1057.6       0.176       112.34       1057.6       0.176       112.34       1057.6       0.176       112.34       1057.6       0.176       112.34       1057.6       0.176       112.34       1057.6       0.176       0.172.34       112.34       1057.6       0.176       0.172.34       112.34	1,3-dimethyl-5-ethylbenzene	1049.78	111.07	1049.6	0.249				111.10	1049.4	0.934				111.15	1049.6	0 402
34         1051.80         111.49         1052.4         0.40         111.55         1052.3         0.246           -decahydronaphthalene         1053.12         111.68         1053.12         111.68         1053.12         111.68         1053.12         111.68         1053.12         111.68         1053.12         111.68         1053.12         111.68         1053.12         111.68         1053.12         111.68         1053.12         111.68         1053.12         111.68         1053.12         111.68         1053.12         111.68         1053.12         111.68         1053.12         111.68         1053.12         111.2.65         1055.7         0.062         111.2.65         1055.7         0.062         112.31         1057.4         0.176         112.34         1057.6         0.17           35         1056.87         112.26         1057.8         0.123         112.83         1061.1         0.038         112.66         1059.8         0.036         112.93         1061.5         0.40         112.66         1059.8         0.036         113.20         1063.3         0.00         113.05         1065.4         0.009         113.05         1065.5         0.231         113.57         1065.8         0.032         113.20         1065.4<	1.0 diath than	1074 70	111.70	1051 0	0.000				444.00	1051	0.070	111.27	1050.4	0.042		1054	
decahydronaphthalene         1053.12         111.83         1054.70         0.032         111.83         1054.60         111.83         1055.5         0.032         111.83         1055.5         0.032         111.88         1055.5         0.062         111.88         1055.5         0.062         112.95         1055.5         0.062         112.95         1055.5         0.062         112.95         1055.5         0.062         112.95         1057.6         0.12.3         112.28         1057.3         0.277         112.31         1057.4         0.176         112.34         1057.6         0.176           35         1058.87         112.26         1057.5         0.123         112.83         1061.1         0.036         112.50         1058.7         0.047         112.34         1057.6         0.176           36         1060.15         112.59         1059.8         0.014         112.66         1059.8         0.036         113.20         1063.3         0.0           36         1062.62         113.03         1062.7         0.091         113.10         1065.4         0.009         113.82         1065.4         0.009         113.20         1063.3         0.0           38         1065.53         113.47									111.36	1051.1	0.070	111 55	1052.2	0.246	11.42	1051.4	0.027
N41         1054.60         111.83         1054.7         0.032         111.88         1054.6         0.093           1055.80         111.95         1055.5         0.013         112.05         1055.7         0.062         112.31         1057.4         0.176         112.34         1057.6         0.173         112.34         1057.4         0.165         112.34         1057.6         0.176         112.34         1057.6         0.047         112.34         1057.4         0.047         112.34         1057.6         0.047         112.34         1057.4         0.047         112.34         1057.6         0.047         112.34         1057.4         0.047         112.34         1057.6         0.047         112.34         1057.4         0.047         112.34         1057.6         0.047         112.34         1057.4         0.047         112.34         1057.6         0.047         112.34         1057.6         0.047         112.36         1059.8         0.036         112.34         1057.5         0.047         112.34         1057.5         0.047         112.36         1059.8         0.036         112.36         1059.8         0.036         112.30         1065.5         0.231         113.20         1053.3         0.65         112.32			111.48	1032.4	0.040								1032.3	0.240	111 68	1053 1	0.023
1055.80         111.95         1055.5         0.013         112.05         1055.7         0.062           1.2-methyl-n-propylbenzene         1057.87         112.26         1057.5         0.123         112.28         1057.3         0.277         112.31         1057.4         0.176         112.34         1057.6         0.173           35         1058.87         112.46         1058.90         0.018         112.20         1057.3         0.277         112.31         1057.4         0.176         112.34         1057.6         0.17           36         1060.15         112.59         1059.8         0.014         112.60         1052.6         0.199         112.93         1061.5         0.4           37         1062.62         113.03         1062.7         0.991         113.01         1062.9         0.007         113.05         1062.6         0.199         112.93         1061.5         0.4           37         1065.53         113.47         1065.6         0.090         113.47         1065.4         0.006         113.49         1065.5         0.231         113.57         1063.5         0.231         113.67         1065.8         0.052           38         1068.05         113.80         1067.7 </td <td>N41</td> <td></td> <td>111.83</td> <td>1054.7</td> <td>0.032</td> <td>ł</td> <td></td> <td></td> <td></td> <td></td> <td></td> <td>111.88</td> <td>1054.6</td> <td>0,093</td> <td></td> <td>1000.1</td> <td>0.023</td>	N41		111.83	1054.7	0.032	ł						111.88	1054.6	0,093		1000.1	0.023
1.2-methyl-n-propylbenzene         1057.87         112.26         1057.5         0.123         112.28         1057.3         0.277         112.31         1057.4         0.176         112.34         1057.6         0           35         1058.87         112.46         1059.9         0.018         112.83         1061.1         0.038         112.50         1058.7         0.047         112.34         1057.6         0.17           36         1060.15         112.59         1059.8         0.014         112.66         1059.8         0.036         112.93         1061.5         0.04         112.66         1059.8         0.036         113.03         1062.7         0.091         113.10         1062.9         0.007         113.05         1065.5         0.231         113.20         1063.3         0.0           37         1062.65         113.47         1065.4         0.006         113.49         1065.4         0.009         113.57         1065.8         0.052           38         1065.53         113.80         1067.7         0.185         113.82         1067.6         0.502         113.85         1067.7         0.108         113.67         1065.5         0.231         113.67         1065.8         0.23      <																	
35       1058.87       112.46       1058.9       0.018       112.83       1061.1       0.036       112.50       1058.7       0.047         36       1060.15       112.59       1059.8       0.014       112.66       1059.8       0.036       112.63       1061.5       0.47         37       1062.62       113.03       1062.7       0.091       113.10       1062.9       0.007       113.05       1062.5       0.009       113.06       1063.3       0.019         38       1065.53       113.47       1065.6       0.090       113.47       1065.4       0.006       113.49       1065.4       0.009       113.52       1065.5       0.231       113.57       1065.8       0.02         38       1065.53       113.80       1067.7       0.185       113.82       1067.6       0.502       113.85       1067.7       0.108       113.67       1067.8       0.2         43       1068.05       113.80       1067.7       0.185       114.05       1069.2       0.502       114.05       1069.0       0.380       114.11       1069.3       0.2         43       1071.12       114.32       1071.2       0.033       114.17       1070.0       0.25	1.2-methyl-n-propylbenzene						-		112.28	1057.3	0.277				112.34	1057.6	0.139
36       1060.15       112.59       1059.8       0.014       112.66       1059.8       0.036       112.93       1061.5       0.4         37       1062.62       113.03       1062.7       0.091       113.10       1062.9       0.007       113.05       1062.5       0.099       113.08       1062.6       0.199       112.93       1061.5       0.4         38       1065.53       113.47       1065.6       0.090       113.47       1065.4       0.009       113.52       1065.5       0.231       113.57       1063.3       0.0         14.dimethyl-2-ethylbenzene       1068.05       113.80       1067.7       0.185       113.82       1067.6       0.502       113.85       1067.8       0.2         33       1068.05       114.01       1069.2       0.316       114.05       1069.2       0.530       114.11       1069.3       0.2         34       1067.12       114.32       1071.2       0.033       114.17       1070.0       0.025       114.36       1071.0       0.681       114.27       1070.4       0.2         35       1071.12       114.32       1071.8       0.147       114.77       1070.4       0.25       114.36       1071.0 <td< td=""><td>135</td><td></td><td></td><td></td><td></td><td></td><td></td><td></td><td></td><td></td><td></td><td></td><td></td><td></td><td></td><td></td><td></td></td<>	135																
37       1062.62       113.03       1062.7       0.091       113.10       1062.9       0.007       113.06       1062.5       0.009       113.08       1062.6       0.199       112.93       1061.5       0.4         1063.96       1065.53       113.47       1065.6       0.009       113.47       1065.4       0.006       113.49       1065.5       0.231       113.57       1065.8       0.0         14.dimethyl-2-ethylbenzene       1068.05       113.80       1067.6       0.502       113.85       1067.7       0.108       113.67       1065.8       0.0         1.3.dimethyl-4-ethylbenzene       1066.90       113.82       1067.6       0.502       113.85       1067.7       0.108       113.67       1067.8       0.231         1.3.dimethyl-4-ethylbenzene       1069.53       114.01       1069.2       0.316       114.05       1069.0       0.380       114.11       1069.3       0.231         1.3.dimethyl-4-ethylbenzene       1069.53       114.01       1069.2       0.316       114.05       1069.0       0.380       114.27       1070.4       0.231         39       1071.12       114.32       1071.2       0.033       114.17       1070.0       0.025       114.36 <td< td=""><td></td><td></td><td></td><td></td><td></td><td>112.83</td><td>1061.1</td><td>0.038</td><td></td><td></td><td></td><td>I</td><td></td><td></td><td>÷</td><td></td><td></td></td<>						112.83	1061.1	0.038				I			÷		
1063.96         113.20         1063.30         113.20         1063.30         0.00           38         1065.53         113.47         1065.6         0.090         113.47         1065.4         0.006         113.49         1065.4         0.009         113.52         1065.5         0.231         113.57         1065.8         0.001           1.4.dimethyl-2-ethylbenzene         1068.05         113.80         1067.7         0.185         113.82         1067.6         0.502         113.85         1067.7         0.108         113.87         1067.8         0.2           1.3-dimethyl-2-ethylbenzene         1069.53         114.01         1069.2         0.316         114.05         1069.2         0.502         113.85         1067.7         0.108         113.87         1067.8         0.2           1.3-dimethyl-4-ethylbenzene         1069.53         114.01         1069.2         0.316         114.05         1069.2         0.530         114.05         1069.0         0.380         114.11         1069.3         0.2           39         1071.12         114.32         1071.2         0.033         114.17         1070.0         0.025         114.36         1071.0         0.061         114.27         1070.4         0.2	136																
38         1065.53         113.47         1065.6         0.090         113.47         1065.4         0.006         113.49         1065.4         0.009         113.52         1065.5         0.231         113.57         1065.8         0.052           1.4.dimethyl-2-ethylbenzene         1068.05         113.80         1067.7         0.185         113.82         1067.6         0.502         113.85         1067.7         0.108         113.67         1067.8         0.2           33         1068.90         113.82         1067.6         0.502         113.85         1067.7         0.108         113.67         1067.8         0.2           1.3-dimethyl-4-ethylbenzene         1069.53         114.01         1069.2         0.316         114.05         1069.2         0.530         114.05         1069.0         0.380         114.11         1069.3         0.2           39         1071.12         114.32         1071.2         0.033         114.17         1070.0         0.025         114.36         1071.0         0.061         114.27         1070.4         0.2           40         1072.49         114.77         1071.4         0.1677         114.83         1074.8         0.380         114.98         1075.0         0.44<	137		113.03	1062.7	0.091	113.10	1062.9	0.007	113.05	1062.5	0.009	113.08	1062.6	0.199			0.400
14.dimethyl-2-ethylbenzene         1068.05         113.80         1067.7         0.185         113.82         1067.6         0.52         113.87         1067.6         0.22           33         1068.05         113.80         1067.7         0.185         113.82         1067.6         0.502         113.85         1067.7         0.108         113.87         1067.6         0.22           1,3-dimethyl-4-ethylbenzene         1069.53         114.01         1069.2         0.316         114.05         1069.2         0.530         114.05         1069.0         0.380         114.11         1069.3         0.2           39         1071.12         114.32         1071.2         0.033         114.17         1070.0         0.025         114.36         1071.0         0.061         114.27         1070.4         0.2           40         1072.49         114.77         1070.8         0.147         114.47         1073.7         0.050         114.80         1073.8         0.04           1.2-dimethyl-4-ethylbenzene         1075.25         114.89         0.74.9         0.360         114.92         1074.9         0.388         114.98         1075.0         0.44													1.000				0.059
1.4. dimethyl-2-ethylbenzene       1068.05       113.80       1067.7       0.185       113.82       1067.6       0.502       113.85       1067.7       0.108       113.87       1067.8       0.2         A3       1066.90       1089.53       114.01       1069.2       0.316       114.05       1069.2       0.530       114.05       1069.0       0.380       114.11       1069.3       0.2         39       1071.12       114.32       1071.2       0.033       114.17       1070.0       0.025       114.36       1071.0       0.061       114.89       1073.8       0.147       114.74       1073.7       0.050       114.83       1074.8       0.173.8       0.074.8       0.047       0.448	138	1065.53	113.47	1065.6	0.090	113.47	1065.4	0.006	113.49	1065.4	0.009				113.57	1065.8	0.037
A3         1068.90         14.01         1069.2         0.316         114.05         1069.2         0.300         114.11         1069.3         0.2           1.3-cimetry4-ethylbenzene         1069.53         114.01         1069.2         0.316         114.05         1069.2         0.300         114.11         1069.3         0.2           39         1071.12         114.32         1071.2         0.033         114.17         1070.0         0.025         114.36         1071.0         0.061         114.27         1070.4         0.2           1072.49         114.17         1070.0         0.025         114.95         1073.8         0.147         114.74         1073.7         0.050         114.80         1073.8         0.0           12cimethyl-4-ethylbenzene         1075.25         114.89         1074.9         0.360         114.92         1074.9         0.886         114.93         1074.8         0.388         114.98         1075.0         0.486	1 4 dimethod 0 arts the second			4067 7					440.00	4007.0						1002.0	
1,3-dimethyl-4-ethylbenzene         1069.53         114.01         1069.2         0.316         114.05         1069.2         0.530         114.05         1069.0         0.380         114.11         1069.3         0.2           39         1071.12         114.32         1071.2         0.033         114.05         1069.2         0.530         114.05         1069.0         0.380         114.11         1069.3         0.2           1072.49         114.17         1070.0         0.025         114.36         1071.0         0.061         114.27         1070.4         0.2           40         1074.39         114.72         1073.8         0.147         114.74         1073.7         0.050         114.80         1073.8         0.047           1.2-dimethyl-4-ethylbenzene         1075.25         114.89         1074.9         0.360         114.92         1074.9         0.886         114.93         1074.8         0.388         114.98         1075.0         0.486	1.4.0IMethyl-2-ethylbenzene		113.80	1067.7	0.185				113.82	1067.6	0.502	113.85	1067.7	0.108	113.87	1067.8	0.229
39         1071.12         114.32         1071.2         0.033         114.36         1071.0         0.061         114.27         1070.4         0.2           1072.49         114.17         1070.0         0.025         1 <td< td=""><td>nu 1 3.dimethul.4.ethulhenzene</td><td></td><td>114 01</td><td>1069.2</td><td>0.316</td><td></td><td></td><td></td><td>114.05</td><td>1069.2</td><td>0 530</td><td>114 05</td><td>1069.0</td><td>0 380</td><td>114 11</td><td>1069 2</td><td>0.230</td></td<>	nu 1 3.dimethul.4.ethulhenzene		114 01	1069.2	0.316				114.05	1069.2	0 530	114 05	1069.0	0 380	114 11	1069 2	0.230
1072.49         114.17         1070.0         0.025         114.72         114.80         1073.8         0.147           40         1074.39         114.72         1073.8         0.147         114.74         1073.7         0.050         114.80         1073.8         0.0           1.2-dimethyl-tethylbenzene         1075.25         114.89         1074.9         0.360         114.92         1074.9         0.886         114.93         1074.8         0.388         114.98         1075.0         0.4									114.03	1003.2							0.202
40         1074.39         114.72         1073.8         0.147         114.74         1073.7         0.050         114.80         1073.8         0.0           1.2-dimethyl-4-ethylbenzene         1075.25         114.89         1074.9         0.360         114.92         1074.9         0.886         114.93         1074.8         0.388         114.98         1075.0         0.4						114.17	1070.0	0.025						0.001			V.2.V2
1.2-dimethyl-4-ethylbenzene 1075.25 114.89 1074.9 0.360 114.92 1074.9 0.886 114.93 1074.8 0.388 114.98 1075.0 0.4	140		114.72	1073.8	0.147				114.74	1073.7	0.050				114.80	1073.8	0.022
	1,2-dimethyl-4-ethylbenzene											114.93	1074.8	0.388			0.419
		1076.00				115.06	1075.8	0.005									

TABLE	A1.2	Continued
-------	------	-----------

		P	ONA-\	/a		Alkyla	te	F	leforma	ite	Na	phtha		In	dolene	
Component	Ave. Rt			Mass%	Min.	INDEX	Mass%	Min.	INDEX	Mass %			Mass%	Min.	INDEX	Mass %
	1077.91	115.28	1077.5	0.017							115.30					
141	1079.65										115.65					
1,3-dimethyl-2-ethylbenzene	1080.68		1080.3					115.74	1080.2	0.045	115.77	1080.2		115.82	and the second se	0.040
142	1081.60	115.94	1081.7	0.012	115.90	1081.3	0.015				116.07	1082.2		116.00	1081.7	0.168
нз	1084.18		1084.1	0.017						<u> </u>	116.35	1084.0				
	1085.30	116.44	1084.9	0.016							116.49	1084.9	the second s	116.70	1086.2	0.013
	1086.54			<u> </u>							116.71 117.08	1088.7		117.00		0.013
	1066.88	117.04	1088.8	0.027							117.00	1000.7	0.000	117.00	1000.1	0.02.4
· - · · · · · · · · · · · · · · · · · ·		1.1.24	1000.0	0.02.							117.28	1090.0	0.041			
undecene-1	1090.45	117.30	1090.4	0.035										117.40	1090.7	0.029
1,4-methyl-t-butylbanzane	1092.00		1091.8					117.50	1091.5	0.051	117.55	1091.7	0.063			
1.2-dimethyl-3-ethylbenzene	1093.12	117.66	1092.7	0.115				117.68	1092.7	0.226	117.71	1092.7	0.118	117.74	1092.8	0.147
	1094.89	118.05	1095.2	0.016												
	1095.78	118.15	1095.8	0.020							118.17	1095.6				
1.2-ethyl-i-propylbenzene	1097.22	118.34	1097.0					118.34	1097.0		118.37	1096.9		118.42	1097.1	0.025
	1098.54	118.53	1098.3					118.61	1098.7	0.013	118.61	1098.4				
n-undecane	1100.00	118.81	1100.0	0.381				118.82	1100.0	0.009	118.86	1100.0	0.753	118.86		0.058
	1101.00													119.07	1101.6	0.021
1.4-ethyl-i-propylbenzene	1102.50	119.13	1102.7	0.018												
1,2,4,5-tetramethylbenzene	1104.83	119.32	1104.4	0.147				119.33	1104.4	0.473	119.36	1104.3	0.073	119.39	1104.4	0.283
1,2-methyl-n-butylbenzene	1107.30		1400 0						4400 -	0.00	410.00	1100 -	0.075	440.00	1000-	0.000
1,2,3,5-etrametrylbenzene	1108.79	119.77	1108.3	0.200				119.79	1108.3	0.621	119.82	1108.3	0.073	119.85		0.393
	1110.82	120.16	1111.5	0.028										120.14	1110.8	0.013
	1112.39	120.16	1111.5	0.028				120.75	1116.4	0.007				120.62	1114.9	0.017
	1120.13	120.65	1120.2	0.023				120.75	1110.4	0.007				121.25		0.012
	1121.30	121.18	1121.2	0.025	-						121.36	1121.4	0.015	121.43	1120.2	0.012
1,2-methyl-t-butylbenzene	1122.80	121.30	1121.2	0.025							121.30	1121.4	0.013			
1,2-118119-2000000012010	1124.62													121.83	1125.1	0.013
5-methylindan	1127.35	121.95	1126.7	0.283				121.97	1126.7	0.372	122.09	1127.5	0.019	122.02		0.083
	1129.83				122.42	1130.4	0.008			0.0.0						
143	1131.42	122.52	1131.5	0.026							122.57	1131.5	0.012	122.52	1130.9	0.041
4-methylindan	1133.70	122.75	1133.4					122.76	1133.4	0.124	122.79	1133.4	0.011	122.82	1133.4	0.022
· · · · · · · · · · · · · · · · · · ·	1134.90	122.90	1134.6	0.031										123.01	1135.0	0.011
1.2-ethyl-n-propylbenzene	1136.52	123.09	1136.2	0.078				123.11	1136.2	0.161	123.13	1136.2	0.022	123.16	1136.3	0.021
2-methylindan	1138.11	123.23	1137.4	0.266				123.25	1137.4	0.353				123.31	1137.5	0.084
1,3-methyl-n-butylbenzene	1140.67	123.60	1140.4	0.036				123.56	1140.0	0.009						
1,3-dipropylbenzene	1142.70	123.81	1142.1	0.071				123.82	1142.2	0.172	123.85	1142.2	0.019	123.88		0.113
s-pentylbenzene	1144.27	124.03	1144.0											124.10		0.013
	1148.00	124.52	1148.0	0.047				124.54	1148.0	0.053				124.59	1148.0	0.017
n-pentylbenzene	1149.04	124.62	1148.8	0.049												
	1149.83	124.71	1149.5	0.047				124.73	1149.6	0.034						
1t-M-2-(4-MP)cyclopentane	1151.80	105.44		0.040				105 40	4450.0	0.074				105 10	4450.0	0.045
1,2-di-+propylbenzene	1153.16	125.11	1152.8	0.042				125.13	1152.8	0.071				125.18		0.015
	1154.09	125.23	1153.8	0.056				125.24	1153.8 1157.3	0.066				125.29		0.012
1,4-di-i-propylbenzene	1159.52	125.05	1159.4	0.110				125.90	1157.3	0.065				125.95	1157.3	0.021
	1161.30	10.01		0.110				.2.0.00	1.00.2	0.000				125.85	1161.8	0.013
tetrahydronaphthalene	1163.30	126.41	1163.3	0.051				126.37	1162.9	0.007		·····	I			0.010
	1165.13													126.61	1164.5	0.021
	1166.34	126.73	1166.0	0.060				126.74	1165.9	0.117				126.80	1166.0	0.021
naphthalene	1168.01	126.89	1167.3	0.285				126.91	1167.3	0.891				126.96	1167.3	0.148
1-t-butyl-3,5-dimethylbenzene	1169.25	127.15	1169.3	0.015												
1,4-ethyl-t-butylbenzene	1173.72	127.68	1173.6	0.099				127.66	1173.3	0.010				127.81	1174.1	0.057
145	1177.88	128.15	1177.3	0.114				128.18	1177.4	0.036				128.15	1176.8	0.043
146	1179.46	128.34	1178.8	0.063				128.29		0.010	1					
	1181.20							128.35		0.010						
147	1183.44		1182.9					128.87								
148	1187.14		1186.5	0.068				129.33		0.011						
1,3-di-n-propylbenzane	1188.64	129.53	1188.2	0.075				129.55		0.077				129.60		0.026
A5	1190.24	129.73	1189.8	0.058				129.75	1189.8	0.050				129.80	1189.9	0.022
dodecene-1	1192.19	120.70	1100 4	0.037				130.00	1100 1	0.045				130.00	1100 -	0.013
A6	1198.52		1198.1					130.80	1198.1	0.045				130.86		0.017
n-dodecane	1200.00 1202.51	131.03 131.30	1200.0	0.332	·									131.10	1200.0	0.014
· · · · · ·	1202.51		1202.6	0.025				131.84	1207.7	0.009						
1,3,5-triethylbenzene	1208.41	131.00	1200.0	0.02/	+			(31.04	1201.1	0.009						
1,0,0 <sup>-01001</sup> /001/2016		132.68	1215.9	0.030				132.68	1215.8	0.009						
	1217.50		1215.5	0.030				132.86		0.009	· · · · · ·			132.91	1217.6	0.009
	1222.36		1222.0	0.060				133.33			· · · · ·					0.005
	1223.70	133.52	1223.9	0.055				133.53								
· · · · · · · · · · · · · · · · · · ·	1225.08	133.66	1225.2	0.025				133.65						133.72	1225.3	0.006
										0.014					ال. ال. غيبة ا	0.000

側	D	6623
---	---	------

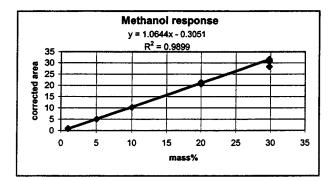
		I	PONA-	Va		Alkyl	ate	]	Reform	ate	1	Naphtha		ł	ndolene	2
Component	Ave. RI	Min.	INDEX	Mass%	Min.	INDEX	Mass%	Min.	INDEX	Mass%	Min.	INDEX	Mass%	Min.	INDEX	Mass%
	1228.64	133.97	1228.2	0.040				134.03	1228.6	0.010						
	1230.00		r											134.15	1229.3	0.004
1,2,4-triethylbenzene	1230.83															
	1232.23	134.40	1232.2	0.052												
	1236.42	134.84	1236.4	0.058				134.87	1236.5	0.002						
	1237.42	134.98	1237.7	0.012												
.4-methyl-n-pentylbenzene	1241.71	135.34	1241.1	0.110				135.35	1241.0	0.083				135.39	1241.1	0.015
	1244.15	135.63	1243.8	0.068		1										
	1246.48	135.86	1246.0	0.013				135.89	1246.1	0.007						
	1248.73	136.12	1248.4	0.013				136.12	1248.3	0.007						
	1251.16	136.38	1250.8	0.029												
-hexylbenzene	1252.85	136.57	1252.5	0.052												
	1255.61	136.84	1255.1	0.101				136.84	1254.9	0.055						
	1257.39	137.11	1257.6	0.029		1										
	1259.54	137.25	1258.9	0.050				137.25	1258.7	0.021						
	1262.15	137.61	1262.2	0.041		1										
	1266.71	138.08	1266.5	0.062												<b> </b>
	1269.02	138.31	1268.6	0.030										138.30	1268.3	0.015
49	1270.79	138.43	1269.8	0.015		1	l l							138.59	1270.9	0.007
2.3.4.5-pentamethylbenzene	1274.04	138.82	1273.3	0.107				138.85	1273.5	0.067				138.92	1273.9	0.027
	1277.23					1								139.25	1277.0	0.010
	1279.96	139.49	1279.4	0.022												
-methylnaphthalene	1282.57	139.75	1281.7	0.353		+		139.77	1281.8	0.786				139.82	1282.1	0.059
	1286.59	140.11	1285.1	0.010		1		· · · · · ·								
	1287.50	140.22	1286.0	0.034		1								140.40	1287.4	0.019
	1288.77	140.46	1288.2	0.029												
idecene-1	1290.10					1										
	1292.41													140.84	1291.5	0.011
···· ··· ···· ···· ·····	1295.08	141.16	1294.6	0.042												
-methyinaphthalene	1297.72	141.42	1296.9	0.152				141.44	1296.8	0.377				141,49	1297.3	0.035
-tridecane	1300.00	141.77	1300.0	0.234		1								141.85	1300.6	
14+	1300.50											i				

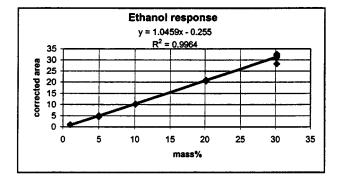
TABLE A1.2 Continued

#### A2. HYDROCARBON DATA

A2.1 The tables and Fig. A2.1 in this annex relate to Procedure B. Table A2.1 presents hydrocarbon data.







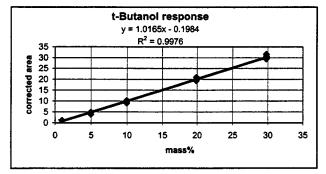
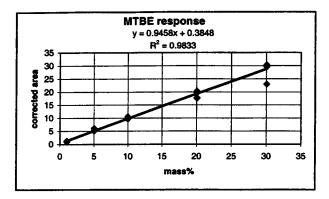
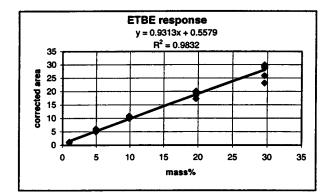


FIG. A2.1 Determination of Calculated Oxygenate Response from IHA Method







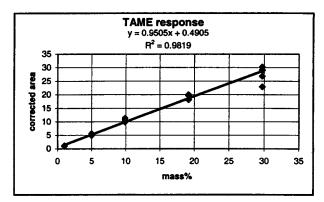


FIG. A2.1 Determination of Calculated Oxygenate Response from IHA Method (continued)

#### 🚯 D 6623

#### **TABLE A2.1** Component Retention Times and Properties

NOTE 1—The names used are from several other tables and changes have been made where the GCMS did not agree with the peak name or its retention time.

NOTE 2-n-propanol will coelute with 3M-1-C5=.

NOTE 3—MTBE will coelute with 23DN-1C4=.

NOTE 4-MSBE will coelute with 1-hexene.

NOTE 5-ETBE will coelute with 23DM-13C4==.

Note 6—isobutanol will coelute with 44DM-1- $c_5$ =.

NOTE 7-233TM pentane will coelute with toluene when the ratio with toluene is greater than 5.0:1.

Note 8-The coeluting olefins in Notes 2-6 will usually be below 1000 ppm.

Note 9—In some instances the chemical group is known, but the chemical structure is not known (for example,  $C_6$ -Olefin; the position of the double bond is not known).

NOTE 10—Relative response factors for six of the major oxygenated compounds have been determined by using the average results from seven laboratories analysing six samples in duplicate. These same samples were used to determine linearity of methanol, ethanol, t-butanol, MTBE, ETBE and TAME from a concentration level ranging from 1 mass % up to 30 mass %.

Peak No.	New Name	Retention Time	Molecular Mass, MWt	Theoretical Mass Rf, (C <sub>1</sub> )
1	Methane	6.74	16.04	1.000
2	Ethene	7.10	28.05	0.874
3	Ethane	7.21	30.07	0.937
4	Propene	7.41	42.05	0.874
5	Propane	7.87	44.11	0.916
6	Isobutane	8.26	58.12	0.906
7	Methanol	8.64	32.03	2.672
8	Isobutene	8.95	56.11	0.874
9	1-butene	8.99	56.11	0.874
10	1,3-butadiene	9.17	54.09	0.843
12	<i>N</i> -butane	9.28	58.12	0.906
14	Trans-2-butene	9.70	56.11	0.874
14	2,2-dimethylpropane	9.82	72.15	0.899
18	Cis-2-butene	10.33	56.11	0.899
20	1.2-butadiene	10.88	54.09	0.843
22	Ethanol	11.39	46.07	1.862
24	3-methyl-1-butene	12.21	70.13	0.874
26	Isopentane	13.57	72.15	0.899
28	1,4-pentadiene	14.25	68.12	0.849
30	2-Butyne (dimethylacetylene)	14.57	54.09	0.843
32	1-pentene	15.03	70.13	0.874
34	Isopropanol	15.28	60.11	1.950
36	2-methyl-1-butene	15.76	70.13	0.874
38	<i>N</i> -pentane	16.24	72.15	0.899
40	2-methyl-1,3-butadiene	16.73	68.12	0.849
42	Trans-2-pentene	17.23	70.13	0.874
44	3,3-dimethyl-1-butene	17.86	84.16	0.874
46	Cis-2-pentene	18.17	70.13	0.874
48	Tert-butanol (TBA)	18.51	74.12	1.161
50	2-methyl-2-butene	18.76	70.13	0.874
52	Trans-1,3-pentadiene	19.12	68.12	0.849
54	3-methyl-1,2-butadiene	19.48	68.12	0.849
56	Cyclopentadiene	19.76	67.10	0.824
58	Cis-1,3-pentadiene	20.25	68.12	0.849
60	1,2-pentadiene	20.51	68.12	0.849
62	2,2-dimethylbutane	20.69	86.18	0.895
64	Cyclopentene	23.16	68.12	0.849
66	4-methyl-1-pentene	23.10	84.16	0.874
68		24.30	84.16	0.874
68 70	3-methyl-1-pentene			
70 72	N-propanol	24.68	60.11	1.770
	Cyclopentane	24.86	70.13	0.874
74	2,3-dimethylbutane	25.57	86.18	0.895
76	2,3-dimethyl-1-butene	25.99	84.16	0.874
78	Methyl-tert-butyl ether (MTBE)	26.18	88.09	1.407
80	Cis-4-methyl-2-pentene	26.48	84.16	0.874
82	2-methylpentane	26.66	86.18	0.895
84	Trans-4-methyl-2-pentene	27.09	84.16	0.874
86	Methylethylketone (MEK)	28.00	72.06	1.570
88	3-methylpentane	29.15	86.18	0.895
90	C6-olefin	29.61	84.16	0.874
92	2-methyl-1-pentene	30.29	84.16	0.874
94	1-hexene	30.52	84.16	0.874
96	Methy-sec-butylether (MSBE)	30.66	88.09	1.550
98	C6-olefin	30.94	84.16	0.874
100	2-butanol	31.56	74.12	1.600
102	2ethyl-1-butene	32.47	84.16	0.874

TABLE A2.1 Continued

Peak No.	New Name	Retention Time	Molecular Mass, MWt	Theoretical Mas Rf, (C <sub>1</sub> )
104	N-hexane	32.75	86.18	0.895
106	Cis-3-hexene	33.41	84.16	0.874
108	Di-isopropylether (DIPE)	33.58	102.00	1.600
110	Trans-3-hexene+hexadiene	33.86	84.16	0.874
112	2-methyl-2-pentene	34.33	84.16	0.874
114	3-methylcyclopentene	34.57	82.10	0.853
116	Trans-3-methyl-2-pentene	34.71	84.16	0.874
118	Cis-2-hexene	35.62	84.16	0.874
120	3,3-dimethyl-1-pentene	36.04	98.19	0.874
122	Cis-3-methyl-2-pentene	36.92	84.16	0.874
124	Ethyl-tertbutylether (ETBE)	37.07	102.18	1.255
126	2,3-dimethyl-1,3-butadiene	37.19	82.10	0.853
128	Methylcyclopentane	37.40	84.16	0.874
130	2,2-dimethylpentane	37.60	100.21	.892
132		37.91	98.19	0.874
	4,4-dimethyl-1-pentene			
134	Isobutanol	38.06	74.12	1.500
136	2,3-dimethyl-2-butene	38.30	84.16	0.874
138	2,4-dimethylpentane	38.99	100.21	0.892
140	1,3,5-hexatriene	39.31	80.06	0.832
142	2,2,3-trimethylbutane	39.48	100.21	0.892
144	Methylcyclopentadiene	40.17	80.06	0.832
144	C7-olefin	40.30	98.19	0.874
148	C7-olefin	40.68	98.19	0.874
150	C7-diolefin	41.20	96.18	0.856
152	4-methylcyclopentene	41.44	82.10	0.853
154	Methylenecyclopentane	42.08	82.10	0.853
156	Benzene	42.30	78.05	0.812
158	1-methyl-1-cyclopentene	42.46	82.10	0.853
	, , , , , , , , , , , , , , , , , , , ,			
160	C7-olefin	43.06	98.19	0.874
162	C2-methyl-3-hexene	43.37	98.19	0.874
164	3,3-dimethylpentane+5-methyl-1-hexene	43.81	100.21	0.892
166	Cyclohexane	44.07	84.16	0.874
168	Trans-2methyl-3-hexene	44.82	98.19	0.874
170	3,3-dimethyl-1,4-pentadiene	45.44	96.18	0.856
172	N-butanol	45.58	74.12	1.500
174	Dimethylcyclopentadiene	45.69	94.17	0.838
176	t,2-ethyl-3-methyl-1-butene	45.97	98.19	0.874
178	4-methyl-1-hexene	46.27	98.19	0.874
180	C7-olefin	46.55	98.19	0.874
182	3-methyl-1-hexene	46.78	98.19	0.874
184	4-methyl-2-hexene	46.92	98.19	0.874
186	2-methylhexane+C7-olefin	47.29	100.21	0.892
188	2.3-dimethylpentane	47.51	100.21	0.892
190	Cyclohexene	47.65	82.10	0.853
192	Tert-amylmethylether (TAME)	48.10	102.18	1.210
194	C7-olefin	48.46	98.19	0.874
196	C7-olefin	48.64	98.19	0.874
198	3-methylhexane	49.05	100.21	0.892
200	C7-olefin	49.47	98.19	0.874
202	C7-olefin	49.62	98.19	0.874
202	Trans-1.3-dimethylcyclopentane	49.83	98.19	0.874
206	Cis-1,3-dimethylcyclopentane	50.40	98.19	0.874
208	Trans-1,2-dimethylcyclopentane	51.01	98.19	0.874
210	3-ethylpentane	51.21	100.10	0.892
212	C7-olefin	51.43	98.19	0.874
214	2,2,4-trimethylpentane	51.61	114.23	0.890
216	C7-olefin	51.75	98.19	.874
218	1-heptene	52.05	98.19	0.874
220	C7-olefin	52.18	98.19	0.874
222	2,3-dimethyl-1,3-pentadiene	52.69	96.18	0.874
224	C7-diolefin	53.00	96.18	0.856
226	C7-olefin	53.36	98.19	0.874
228	C7-diolefin	53.81	96.18	0.856
230	C7-diolefin	54.13	96.18	0.856
				0.874
232	C7-olefin	54.28	98.19	
234	<i>N</i> -heptane	54.59	100.21	0.892
236	Cis-3-heptene	54.81	98.19	0.874
238	2-methyl-2-hexene	55.10	98.19	0.874
0.40	Cis-methyl-3-hexene	55.35	98.19	0.874
240	•			
240 242	Trans-3-heptene	55 72	98.19	0 874
242	Trans-3-heptene	55.72 55.88	98.19 96.18	0.874
	Trans-3-heptene 3-ethyl-2-pentene 1,5-dimethylcyclopentene	55.72 55.88 56.06	98.19 96.18 96.18	0.874 0.856 0.856

TABLE A2.1 Continued

Peak No.	New Name	Retention Time	Molecular Mass, MWt	Theoretical Mass Rf, (C <sub>1</sub> )
250	C7-diolefin+C7-triolefin	57.01	96.18	0.856
252	2,3-dimethyl-2-pentene	57.35	98.19	0.874
254	3-ethylpentene	57.57	98.19	0.874
256	Methylcyclohexane	57.79	98.19	0.874
	C7-olefin			
258		58.28	98.19	0.874
260	1,1,3-trimethylcyclopentane	58.79	112.22	0.874
262	2,2-dimethylhexane	59.29	114.10	0.890
264	2,3,4-trimethyl-1,4-pentadiene	59.45	110.21	0.859
266	3,3-dimethyl-1,5-hexadiene	59.79	110.21	0.859
268	C8-olefin	60.12	98.19	0.874
270	Ethylcyclopentane	60.60	98.19	0.874
272	3-methylcyclohexene	60.99	96.18	0.856
274	Methylcyclohexadiene	61.14	94.17	0.838
276	2,2,3-trimethylpentane	61.22	114.10	0.890
278	2,5-dimethylhexane+C8-olefin	61.59	114.23	0.890
280	2,4-dimethylhexane	61.91	114.23	0.890
282	C7-triolefin+C8-olefin	62.28	96.18	0.856
284	Trans, cis-1,2,4-trimethylcyclopentane	62.68	112.22	0.874
286	3,3-dimethylhexane+C8-olefin	63.13	114.23	0.890
288	C7-triolefin+C8-olefin	63.39	96.18	0.856
200	C8-olefin	63.69	112.22	0.874
292	Trans,cis-1,2,3-trimethylcyclopentane	64.27	112.22	0.874
294	C8-olefin	64.52	112.22	0.874
296	C8-olefin	64.73	112.22	0.874
298	C8-olefin	64.82	112.22	0.874
300	2,3,4-trimethylpentane	64.94	114.23	0.890
302	C7-diolefin	65.25	96.18	0.856
302	Toluene	65.50	92.06	0.821
306	2,3,3-trimethylpentane	65.76	114.23	0.890
308	C8-olefin	65.90	112.22	0.874
310	C8-diolefin	66.12	110.21	0.859
312	C8-olefin	66.48	112.22	0.874
314	C8-olefin	66.65	112.22	0.874
316	C8-olefin	67.08	112.22	0.874
318	C8-diolefin+C8-olefin	67.30	110.21	0.859
320	2,3-dimethylhexane	67.47	114.23	0.890
322	2-methyl-3-ethylpentane	67.71	114.23	0.890
324	1,1,2-trimethylcyclopentane+C7-triolefin	68.04	112.22	0.874
326	C8-diolefin+C8-paraffin	68.31	110.21	0.859
328	C8-olefin	68.41	112.22	0.874
330	C8-olefin	68.64	112.22	0.874
332	2-methylheptane	68.86	114.23	0.890
334	4-methylheptane	69.11	114.23	0.890
336	C8-diolefin+C7-olefin	69.41	112.22	0.874
338	C8-olefin	69.70	112.22	0.874
340	Cis-1,3-dimethylcyclohexane	69.91	112.22	0.874
342	Trans-1,4-dimethylcyclohexane	70.01	112.22	0.874
344	3-methylheptane	70.23	114.23	0.890
346	3-ethylhexane	70.38	114.23	0.890
348	C8-diolefin	70.51	110.21	0.874
350	C8-olefin	70.72	112.22	0.874
352	C8-olefin	70.92	112.22	0.874
354	1,1-dimethylcyclohexane	71.18	112.22	0.874
356	C8-olefin	71.43	112.22	0.874
358	C8-olefin	71.70	112.22	0.874
360	Cis-1-ethyl-3-methylcyclopentane	72.10	112.22	0.874
362	2,2,5-trimethylhexane	72.23	128.26	0.888
364	Trans-1-ethyl-3-methylcyclopentane	72.46	112.22	0.874
366	Trans-1-ethyl-2-methylcyclopentane	72.68	112.22	0.874
368	1-methyl-1-ethylcyclopentane	72.96	112.22	0.874
370	1-octene	73.16	112.22	0.874
372	C8-olefin	73.26	112.22	0.874
374	Trans-1,2-dimethylcyclohexane	73.36	112.22	0.874
	C8-olefin			
376		73.48	112.22	0.874
378	C8-olefin	73.68	112.22	0.874
380	Trans-3-C8-Olefin	74.08	112.11	0.874
382	C8-olefins	74.45	112.22	0.874
384	Trans-1,3-dmcyclohexane	74.66	112.22	0.874
386	Cis-1,4-dmcycloHexane	74.79	112.22	0.874
388	<i>N</i> -octane	74.98	114.23	0.890
390	C8-olefin	75.33	112.22	0.874
392	C8-olefin	75.49	112.22	0.874
001			112.22	0.874

## 働 D 6623

TABLE A2.1 Continued

Peak No.	New Name	Retention Time	Molecular Mass, MWt	Theoretical Mass Rf, (C <sub>1</sub> )
396	Isopropylcyclopentane	75.72	112.22	0.874
398	C9-olefin	75.85	126.24	0.874
400	C9-olefin	75.89	126.24	0.874
402	C9-olefin	75.90	126.24	0.874
404	C9-olefin	76.08	126.24	0.874
406	2,2,4-trimethylhexane	76.31	128.26	0.888
408	2,4,4-trimethylhexane	76.62	128.26	0.888
410	C9-olefins	76.86	126.24	0.874
412	2,3,5-trimethylhexane	77.29	128.26	0.888
414	Cis-2-octene	77.53	112.22	0.874
416	2,2,3,4-tetramethylpentane	77.77	128.26	0.888
418	2,2-dimethylheptane	78.02	128.26	0.888
420	Cis-1,2-dimethylcyclohexane	78.36	112.22	0.874
422	2,4-dimethylheptane	78.74	128.26	0.888
424	C9-olefin	78.90	126.24	0.874
426	C9-olefin	79.08	126.24	0.874
428	Ethylcyclohexane	79.24	112.22	0.874
430	Propylcyclopentane	79.39	112.22	0.874
432	2-methyl-4-ethylhexane	79.59	128.26	0.888
434	2,6-dimethylheptane	79.74	128.26	0.874
436	C9-olefin	79.85	126.24	0.874
438	1,1,4-trimethylcyclohexane	80.05	126.24	0.874
440	C9-olefin	80.28	126.24	0.874
442	C9-olefin	80.38	126.24	0.874
444	1,1,3-trimethylcyclohexane	80.52	126.24	0.874
446	2,5 & 3,5-dimethylheptane	80.69	128.26	0.888
448	C9-olefin	80.88	126.24	0.874
450	3,3-DMheptane	81.00	128.26	0.888
452	C9-paraffin	81.13	128.26	0.888
	•			
454	C9-olefin	81.34	126.24	0.874
456	2,3,3-trimethylhexane	81.56	128.26	0.888
458	C9-olefin	81.68	126.24	0.874
460	Ethylbenzene	81.96	106.08	0.827
462	C9-olefin	82.00	126.24	0.874
464	Trans-1,2,4-trimethylcyclohexane	82.31	126.24	0.874
466	C9-olefin	82.33	126.24	0.874
468	2,3,4-trimethylhexane	82.63	128.26	0.888
470	C9-olefin	82.73	126.24	0.874
472	3,3,4-trimethylhexane	82.89	128.26	0.888
474	M-Xylene	83.30	106.08	0.827
476	P-Xylene	83.43	106.08	0.827
478	2,3-dimethyheptane	83.57	128.26	0.888
480	3,5-dimethylheptane	83.83	128.26	0.888
482	3,4-dimethylheptane	83.91	128.26	0.888
484	C9-olefin	84.08	126.24	0.874
486	3-methyl-3-ethylhexane	84.26	128.26	0.888
488	C9-olefin	84.41	126.24	0.874
490	4-ethylheptane	84.52	128.26	0.888
492	4-methyloctane+C9-olefin	84.70	128.26	0.888
494	2-methyloctane	84.84	128.26	0.888
496	C9-olefin	85.01	126.24	0.874
498	C9-paraffin	85.18	128.26	0.888
500	C9-olefin	85.36	126.24	0.874
502	3-ethylbentane	85.51	128.26	0.888
504	3-methyloctane	85.69	128.26	0.888
506	C9-paraffin	85.87	126.24	0.874
508	Cis-1,2,4-trimethylcyclohexane	85.91	126.24	0.874
510	1,1,2-trimethylcyclohexane	86.05	126.24	0.874
512	O-Xylene	86.27	106.08	0.827
514	C9-olefin	86.47	126.24	0.874
516	C9-paraffin	86.57	128.26	0.888
518	C9-paraffin	86.75	128.26	0.888
520	C9-olefin	86.90	126.24	0.874
520		87.08		0.874
	Trans-1-ethyl-4-methylcyclohexane		126.24	
524	Cis-1-ethyl-4-methylcyclohexane	87.23	126.24	0.874
526	C9-paraffin	87.49	128.26	0.888
528	1-nonene	87.79	126.24	0.874
530	Isobutylcyclopentane	88.00	126.24	0.874
532	C9-paraffin	88.45	128.26	0.888
	•			
534	Trans-3-nonene	88.65	126.24	0.874
536	Cis-3-nonene	88.82	126.24	0.874
538	C9-paraffin	89.09	128.26	0.888
550				

## 御 D 6623

TABLE A2.1 Continued

Peak No.	New Name	Retention Time	Molecular Mass, MWt	Theoretical Mass Rf, (C <sub>1</sub> )
542	C10-olefin	89.41	140.27	0.874
544	Trans-2-nonene	89.74	126.24	0.874
546	1-methyl-1-ethylcyclohexane	89.61	126.24	0.874
548	1-methyl-2-propylcyclopentane	89.96	126.24	0.874
550	C10-olefin	90.09	140.27	0.874
552	C10-paraffin	90.18	142.28	0.887
554	C10-paraffin	90.29	142.28	0.887
556	Isopropylbenzene	90.46	118.08	0.832
558	Cis-2-nonene	90.78	126.24	0.874
560	Tert-butylcyclopentane	90.80	126.24	0.874
562	C9-olefins	90.88	126.24	0.874
564	Nonene	91.16	126.24	0.874
566	Isopropylcyclohexane	91.32	126.24	0.874
568	3,3,5-trimethylheptane	91.44	142.28	0.887
570	2,2-dimethyloctane	91.60	142.28	0.887
572	2,4-dimethyloctane	91.67	142.28	0.887
574	1-methyl-4-isopropylcyclohexane	91.82	140.27	0.874
576		92.20		
	Sec-butylcyclopentane		126.24	0.874
578	Propylcyclohexane	92.40	126.24	0.874
580	2,5-dimethyloctane	92.59	142.28	0.887
582	Butylcyclopentane	92.89	126.24	0.874
584	2,6-dimethyloctane	93.04	142.28	0.887
586	3,6-dimethyloctane	93.43	142.28	0.887
588	1-methyl-2-ethylcyclohexane	93.59	126.24	0.874
590	C10-olefin	93.79	140.27	0.874
592	Propylbenzene	93.96	120.20	0.832
594	3,3-dimethyloctane	94.27	142.28	0.887
596	3-methyl-5-ethylheptane	94.54	142.28	0.887
598	C10-olefin	94.66	140.27	0.874
600	1-ethyl-3-methylbenzene	94.88	120.20	0.832
602	1-ethyl-4-methylbenzene	95.09	120.20	0.832
604	Naphthene	95.30	140.27	0.874
606	1,3,5-trimethylbenzene	95.73	120.20	0.832
608	2,3-dimethyloctane	95.94	142.28	0.887
610	5-methylnonane	96.13	142.28	0.887
612		96.29		
	4-methylnonane		142.28	0.887
614	2-methylnonane	96.49	142.28	0.887
616	1-ethyl-2-methylbenzene	96.77	120.20	0.832
618	3-ethyloctane	97.01	142.28	0.887
620	Naphthene	97.14	140.27	0.874
622	3-methylnonane	97.47	142.28	0.887
624	C10-olefin	97.69	140.27	0.874
626	C10-paraffin	97.83	142.28	0.887
628	C10-paraffin	98.16	142.28	0.887
630	1,2,4-trimethylbenzene	98.49	120.20	0.832
632	C10-paraffin	98.74	142.28	0.887
634	C10-paraffin	98.90	142.28	0.887
636	Isobutylcyclohexane	99.10	140.27	0.874
638	C10-paraffin	99.09	142.28	0.887
640	C10-paraffin	99.22	142.37	0.887
642	1-decene	99.52	140.27	0.874
644	C10-paraffin	99.66	142.28	0.887
646	C10-paraffin	99.70	142.28	0.887
648	C10-aromatic	99.75	134.22	0.837
650	C10-paraffin	99.82	142.28	0.887
650 652	Naphthene	99.82 99.93	142.28	0.887
	•			
654 656	Isobutylbenzene	100.06	134.22	0.837
656	Trans-1-methyl-2-propylcyclohexane	100.09	140.27	0.874
658	C10-paraffin	100.19	142.28	0.887
660	Sec-butylbenzene	100.28	134.22	0.837
662	N-decane	100.40	142.28	0.887
664	C11-paraffin	100.67	156.32	0.886
666	C11-paraffin	100.85	156.32	0.886
668	1,2,3-trimethylbenzene	101.28	120.20	0.832
670	1-methyl-3-isopropylbenzene	101.40	134.22	0.837
672	C11-paraffin	101.55	156.32	0.886
674	1-methyl-4-isopropylbenzene	101.73	134.22	0.837
676	C11-paraffin	102.06	156.32	0.886
678	C11-paraffin	102.05	156.32	0.886
680	2,3-dihydroindene	102.03	118.17	0.819
682	Sec-butylcyclohexane	102.57	140.27	0.874
684	C11-paraffin	102.87	156.32	0.886
686	1-methyl-2-isopropylbenzene	103.03	134.22	0.837

## 働 D 6623

TABLE A2.1 Continued

Peak No.	New Name	Retention Time	Molecular Mass, MWt	Theoretical Mass Rf, (C <sub>1</sub> )
688	3-ethylnonane	103.26	156.32	0.886
690	C11-paraffin	103.37	156.32	0.886
692	Naphthene	103.55	140.27	0.874
694	C11-paraffin	103.88	126.19	0.886
696	1,3-diethylbenzene	104.08	134.22	0.837
698	1-methyl-3-propylbenzene	104.35	134.22	0.837
700	1,4-diethylbenzene	104.57	134.22	0.837
702	1-methyl-4-propylbenzene	104.73	134.22	0.837
704	Butylbenzene	104.85	134.22	0.837
706	3,5-dimethyl-1-ethylbenzene	105.00	134.22	0.837
708	1,2-diethylbenzene	105.26	134.22	0.837
710	C11-paraffin	105.39	156.32	0.886
712	C10-aromatic	105.49	134.22	0.837
714	C10-aromatic	105.64	134.22	0.837
716	C10-aromatic	105.75	134.22	0.837
718	1-methy-2-propylbenzenes	105.85	134.22	0.837
720	C10-aromatic	105.95	134.22	0.837
720				
	5-methyldecane	106.11	156.32	0.886
724	4-methyldecane	106.26	156.32	0.886
726	2-methyldecane	106.39	156.32	0.886
728	C11-paraffin	106.55	156.32	0.886
730	1,4-dimethyl-2-ethylbenzene	106.76	134.22	0.837
732	1,3-dimethyl-4-ethylbenzene	106.93	134.22	0.837
734	C11-paraffin	107.06	156.32	0.886
736	3-methyldecane	107.27	156.32	0.886
738	C1-indane	107.35	132.00	0.837
740	1,2-dimethyl-4-ethylbenzene	107.46	134.22	0.837
742	C11-paraffin	107.76	156.32	0.886
744	1,3-dimethyl-2-ethylbenzene	108.01	134.22	0.837
746	C11-paraffin	108.58	156.32	0.886
748	C11-paraffin	108.75	156.32	0.886
750	1-methyl-4-tert-butylbenzene	108.98	148.25	0.840
752	1,2-dimethyl-3-ethylbenzene	109.17	134.22	0.837
754	1-ethyl-2-isopropylbenzene	109.50	148.25	0.840
756	N-undecane	109.62	156.32	0.886
758	1-ethyl-4-isopropylbenzene	109.80	148.25	0.840
760		109.80		
760	C12-paraffin		170.34	0.885
	1,2,4,5-tetramethylbenzene	110.15	134.22	0.837
764	2-methylbutylbenzene	110.55	148.25	0.840
766	1,2,3,5-tetramethylbenzene	110.43	134.22	0.837
768	3 methylbutylbenzene	110.64	148.25	0.840
770	C11-aromatic	110.74	148.25	0.840
772	C12-paraffin	110.84	170.34	0.885
774	C11-aromatic	110.94	148.25	0.840
776	C11-aromatic	111.05	148.25	0.840
778	C11-aromatic	111.12	148.25	0.840
780	1-tert-butyl-2-methylbenzene	111.56	148.25	0.840
782	C11-aromatic	111.65	148.25	0.840
784	1-ethyl-2-propylbenzene	111.76	148.25	0.840
786	C11-aromatic	112.00	148.25	0.840
788	C11-aromatic	112.22	148.25	0.840
790	C11-aromatic	112.34	148.25	0.840
792	1-methyl-3-butylbenzene	112.52	148.25	0.840
794	C11-aromatic	112.63	148.25	0.840
796	1,2,3,4-tetramethylbenzene	112.79	148.25	0.840
798	Pentylbenzene	113.17	148.25	0.840
800	Trans-1-methyl-2-(4methylpentyl)-cyclopentane	113.44	168.33	0.874
802	C11-aromatic	113.74	148.25	0.840
802	C11-aromatic	113.85	148.25	0.840
804 806	C11-aromatic	114.02	148.25	0.840
808				
	C12-paraffin	114.12	170.34	0.885
810	1,2,3,4-tetrahydronaphthalene	114.17	132.09	0.824
812	1-tert-butyl-3,5-dimethylbenzene	114.32	162.30	0.843
814	Naphthalene	114.65	128.06	0.799
816	1,1-dimethylindane	114.94	148.25	0.840
818	1,2-dimethylindane	115.19	148.25	0.840
820	1,6-dimethylindane	115.33	148.25	0.840
822	C11-aromatic	115.55	170.34	0.885
824	1-ethylindane	115.65	148.25	0.885
826	2-ethylindane	115.88	148.25	0.840
828	Ethyl-1,3,5-trimythylbenzene	116.00	162.34	0.885
830	1,3-dipropylbenzene	116.21	162.34	0.843
		110.21	102.04	0.040

TABLE A2.1 Continued

Peak No.	New Name	Retention Time	Molecular Mass, MWt	Theoretical Mas Rf, (C <sub>1</sub> )
834	Ethyl-1,2,4-trimythylbenzene	116.69	162.34	0.885
836	C11-aromatic	117.07	148.25	0.840
838	C11-aromatic	117.19	148.25	0.840
840	C12-aromatic+C2-indane	117.55	162.30	0.843
842	2,4-dimethylindane	117.99	148.25	0.840
844	4-ethylindane	118.13	148.25	0.840
846	1-tert-butyl-4-ethylbenzene	118.59	162.30	0.843
848	1,3-dimethylindane	119.07	148.25	0.843
850	1-methyl-4-pentylbenzene	119.60	162.30	0.843
852	4,7-dimethylindane	119.65	148.25	0.843
854	5,6-dimethylindane	119.70	148.25	0.843
856	C12-aromatic	119.77	162.30	0.843
858	Hexylbenzene	119.87	162.30	0.843
860	C6-benzene	119.93	162.30	0.843
862	C6-benzene	119.98	162.30	0.843
864	C6-benzene	120.20	162.30	0.843
866	4.5-dimethylindane	120.30	148.25	0.843
868	C6-benzene	120.80	163.30	0.843
870	2-methylnaphthalene	121.42	142.08	0.806
872	C6-benzene	121.65	162.30	0.843
874	C6-benzene	121.85	162.30	0.843
876	<i>N</i> -tridecane	122.06	184.22	0.884
878	1-methylnaphthalene	122.28	142.08	0.806
880	C6-benzene	122.40	162.30	0.843
882	C2-tetralin	122.80	162.30	0.843
884	C6-benzene	123.20	162.30	0.843
886	C6-benzene	124.00	162.30	0.843
888	C13-paraffin	125.60	198.34	0.883
890	Trans-7-decene	126.34	140.20	0.874
892	N-tetradecane	126.60	198.34	0.883
895	2,6-dimethylnaphthalene	126.84	156.30	0.812
900	2.7-dimethylnaphthalene	126.97	156.30	0.812
905	N-tetradecane	127.10	198.34	0.883
910	1,3-dimethylnaphthalene	127.52	156.30	0.812
915	1,6-dimethylnaphthalene	127.69	156.30	0.812
920	1,5-dimethylnaphthalene	128.44	156.30	0.812
925	1,4-dimethylnaphthalene	128.31	156.30	0.812
930	Acenaphthalene	129.05	156.30	0.801
940	1,2-dimethylnaphthalene	129.92	156.30	0.812
950	<i>N</i> -pentadecane	131.10	212.34	0.883

A2.2 Table A2.2 represents the repeatability and reproducibility precision estimates prepared by statisticians of CS94 in accordance with RR:D02-1007. The analyte qualification process for precision statements is outlined below:

A2.2.1 For each analyte to qualify for a precision statement, it must be present in at least 6 samples, and detected by at least 6 labs, at least once, as per D2-1007 requirements.

A2.2.2 The (repeatability standard deviation)/mean value for each analyte/sample combination must be less than or equal to 0.1, in accordance with LOQ requirements which, while not a standard, is what CS94 is recommending.

#### TABLE A2.2 Repeatability and Reproducibility of IHA Determinations

Note 1-Short analyte names were used. By using the number beside this name it will correspond to a full name in Table A2.1.

Note  $2-C_2$  Benzene refer to grouping ethylbenzene, M, P, and O-xylene as a group.

NOTE 3—The numbers in the second column were used for the statistical analysis for the round robin for 1996. The numbers beside the names are the new numbers being used in the new presentation of the IHA Method.

Note 4—The summaries for the paraffins, isoparaffins,  $C_2$  benzene and oxygenates follow the same procedure that was used for the analytes. The statistics for the grouping are shown here as an indication of reproducibility and repeatability of reporting the results as a group summary. However, there is a possibility that significant error could occur due to co-elution of peaks, the presence of significant amounts of olefinic and/or naphthenic constituents above octane and the percent unknown in the sample. If more accurate summary results are needed, that are not covered by the above precision statement for some or all of the above families of components please consider another ASTM test method referred to in Section 2.

GC/MS	No. for RR	IHA No.	IHA/abbreviated Name	r <sub>min</sub>	r <sub>est</sub>	r <sub>max</sub>	$R_{min}$	R <sub>est</sub>	R <sub>max</sub>	C <sub>min</sub>	C <sub>max</sub>
Α	6	6	iC4	9.8	13.4	17.7	24.9	30.7	37.3	0.04	2.86
A	9	9	1C4=	10.4	16.7	25.1	28	36	45.4	0.01	0.14
A	11	12	nC4	10	12	14.2	27.1	31.7	36.6	0.92	8.51
A	12	14	t2C4=	12.1	15.7	19.8	28.2	36.8	47.1	0.03	0.31
A	14	18	c2C4=	14.2	15.4	16.7	25.2	31.1	37.9	0.03	0.29
A	20	24	3M1C4=	7.3	9.6	12.3	17.2	19.9	22.7	0.02	0.11
A A	22	26	iC5	4.6	5.4	6.3	13.4	15.5	17.9	2.39	12.09
A	26	32	1C5=	5.9	7.5	9.4	17	20.6	24.7	0.06	0.4
A	28	36	2M1C4=	4.4	6.3	8.6	14.5	17.5	20.9	0.14	0.8
A	30	38	nC5	4.2	6.2	8.7	13.9	16.1	18.5	1	5.18
A	34	42	t2C5=	4.1	6.3	9.1	13	17.3	22.6	0.27	1.08
A	38	46	c2C5=	5.2	7.7	11	14.4	18.3	22.9	0.15	0.59
A	40	50	2M2C4=	3.9	6.2	9.2	15.2	18.1	21.4	0.44	1.78
A	42 52	52 62	t13C5=,= 22DMC4	4.5 2.9	10.2	19.6	22.1 9.8	31.1	42.2	0.01	0.05 2.16
А	52 54	64	cyC5=	2.9 4.6	3.7 9	4.7 15.5	9.8 15.6	12.9 20.3	16.6 25.9	0.07 0.07	0.25
А	56	66	4M1C5=	4.0	9 14.8	15.5	22.6	20.3 31.8	43.2	0.07	0.25
А	58	68	3M1C5=	8.3	14.0	19	37.1	50.5	43.2 66.8	0.02	0.12
А	62	72	cyC5	2.5	4.7	7.7	11.8	13.4	15.1	0.04	0.12
А	64	72	23DMC4	1.7	2.7	3.9	8.6	9.8	11.1	0.53	1.91
А	66	74	MTBE	1.9	3.2	5	9.1	12.3	16.2	0.33	15.73
А	70	80	c4M2C5=	5.1	7.1	9.7	27.4	43.7	65.4	0.02	0.09
А	74	82	2MC5	2.2	2.9	3.8	9.3	11	12.9	1.03	5.62
А	76	84	t4M2C5=	4.9	6.3	7.9	16.9	20.2	23.9	0.05	0.26
А	80	88	3MC5	2	2.7	3.5	7.7	9.1	10.7	0.58	3.25
А	84	92	2M1C5=	3.6	5.1	7	9.6	12.5	16.1	0.09	0.45
А	86	94	1C6=	3.9	6.4	9.9	15.1	19.9	25.7	0.04	0.26
Α	96	104	nC6	2.5	4.6	7.7	11	13.3	15.8	0.25	3.23
Α	98	106	c3C6=	4.4	6.5	9.1	12.5	16.3	20.9	0.08	0.48
Α	102	110	t3C6=+C6=,=	2.9	5.2	8.4	9.4	12.4	15.9	0.17	0.93
А	103	112	2M2C5=	2.7	4.7	7.4	9.9	12	14.4	0.15	0.77
A	104	114	3McyC5=	7.8	11.3	15.9	22.7	25.2	28	0.02	0.11
А	105	116	t3M2C5=	4.3	6.9	10.2	10.1	12.5	15.4	0.1	0.48
А	106	118	c2C6=	4.1	6.7	10.2	14.3	17.4	21	0.07	0.4
Α	109	122	c3M2C5=	3.1	4.5	6.4	9.1	10.5	12.1	0.14	0.75
Α	112	128	McyC5	2.4	3.3	4.4	9.1	10.1	11.1	0.36	2.34
А	116	138	24DMC5	1.8	2.7	3.9	8	10.1	12.4	0.2	1.93
А	118	142	223TMC4	0.5	4.1	14.3	20.9	35.2	54.8	0.01	0.06
А	124	150	C7=,=	0	3.1	16.6	11.3	19.1	29.9	0.01	0.04
А	128	154	methylenecyC5	5.5	9.1	14.1	14.9	20.3	26.8	0.01	0.03
А	130	156	Benzene	2.6	4.7	7.8	11.5	13.8	16.5	0.15	1.86
A	131	158	1McyC5=	4.3	6.3	8.9	18.5	24.1	30.7	0.17	0.92
A	133	162	c2M3C6=	0	1.2	6.8	17	29.1	45.9	0.01	0.06
A	134	164	33DMC5+5M1C6=	2.3	3.9	6.2	8.5	14.8	23.6	0.02	0.22
A	136	166	cyC6	3.3	4.4	5.7	11.3	12.8	14.5	0.04	0.87
A	138	168	t2M3C6=	4.2	8.4	14.7	84.2	103.2	124.8	0.02	0.32
A	146	176	t2e3m1C4=	3.2	5.7	9.1	20.8	29.6	40.8	0.02	0.19
A	148	178	4M1C6=	0.1	2.4	11.5	16.8	29.3	46.6	0.01	0.05
A	154	184	4M2C6=	3	4.5	6.4	15.9	18.7	21.8	0.03	0.29
A	156	186	2MC6+C7=	1.4	2.1	3	6.2	7.7	9.5	1.09	3.54
A A	160	190	cyC6=	3.9	7.2	12.1	30.1	45.4	65.2	0.02	0.13
A	166	198	3MC6	1.3	2	2.8	8.5	9.9	11.5	0.36	2.38

## 御 D 6623

TABLE A2.2 Continued

GC/MS	No. for RR	IHA No.	IHA/abbreviated Name	r <sub>min</sub>	r <sub>est</sub>	r <sub>max</sub>	R <sub>min</sub>	R <sub>est</sub>	R <sub>max</sub>	C <sub>min</sub>	C <sub>max</sub>
A	172	204	t13DMcyC5	1.7	2.4	3.3	10.5	11.3	12.2	0.12	0.6
Α	174	206	c13DMcyC5	1.9	2.7	3.6	9.8	10.7	11.6	0.09	0.49
А	176	208	t12DMcyC5	2.2	3.2	4.3	7.6	9.1	10.8	0.05	0.46
Α	180	210	3EC5	2.8	4.8	7.6	10	13.4	17.6	0.02	0.21
А	184	212	5M-1-C6=	1.8	5	10.6	24.1	35.2	49.1	0.03	0.19
А	186	214	224TMC5	2.3	3.4	4.9	7.6	13.2	21.1	0.09	23.25
Α	188	218	1C7=	4.3	6.8	10.1	15.8	20.9	26.9	0.02	0.13
Α	189	220	C7=	5.2	7.8	11.1	15.1	18.3	22	0.02	0.13
А	194	226	C7=	3.3	4.8	6.8	16.6	20.7	25.2	0.02	0.16
А	196	228	C7=,=	3.7	5	6.5	12.5	17.2	22.8	0.04	0.31
А	197	230	C7=,=	5.6	7.3	9.3	19.5	23	26.9	0.04	0.26
А	198	232	C7=	3.8	4.7	5.7	42.9	60.4	82.1	0.05	0.45
А	200	234	nC7	1.5	2.2	3.2	7.4	8.9	10.7	0.13	1.55
А	202	236	c3C7=	2.1	3	4.2	14.2	18.2	23	0.04	0.36
А	204	238	2M2C6=	2.1	3	4.3	14.4	16.5	18.7	0.05	0.43
А	206	240	c3M3C6=	3.3	4.5	6.1	21	24.9	29.3	0.03	0.29
А	208	240	t3C7=	1.8	2.7	4	12.9	15.2	17.8	0.03	0.25
А	210	244	3E2C5=	0.1	1.2	5.4	13.4	16.6	20.4	0.04	0.13
А	210	244	1,5DMcyC5=	3	5	7.8	10.3	16.2	20.4	0.02	0.13
А	212	240	t2M3C6=	2.8	3.6	4.7	13.8	17.9	24 22.9		0.27
А			23DM2C5=				9.1	17.9		0.04 0.04	
А	218	252		3.1	4	5			17.8		0.56
A	222 224	256	McyC6	1.9 1.7	2.6	3.6	8.5	9.9	11.5 18.7	0.16	1.44 0.09
A		260	113TMCyC5		5.1	11.5	10.8	14.4		0.01	
A	226	262	22DMC6	4.7	9.2	15.9	12.9	23.2	38.1	0.01	0.07
A	234	270	EcyC5	2.5	3.6	5	9.6	13.5	18.4	0.04	0.3
A	240	276	223TMC5	2.2	4.9	9.3	14.1	27.3	46.7	0.02	0.54
A	245	278	25DMC6+C8=	1.5	2.8	4.7	6.3	8.1	10.3	0.17	1.58
A	250	280	24DMC6	1.8	2.9	4.5	6.1	8.1	10.4	0.25	2.19
A	260	284	tc124TMcyC5	2.4	3.7	5.4	10.8	15.1	20.5	0.03	0.16
A	265	286	3,3DMC6+C8=	1.3	5.4	14.1	8.7	14.8	23.2	0.01	0.07
A	278	292	tc123TMcyC5	6.1	11.5	19.5	40.9	70	110.3	0.03	0.09
А	290	298	C8='S	0.3	3.2	11.8	15.5	20.3	26.1	0.02	0.23
	292	300	234TMC5	1.9	3.2	5	8.7	12	16	0.09	9.14
A A	294	302	C7=,=	2.9	4.2	5.8	19.2	41.1	75.2	0.06	0.51
A	300	304	Toluene	1.7	3.1	5.3	8.7	16.6	28.2	2.52	13.14
	312	316	C8=	3.9	6	8.7	26	35.7	47.6	0.02	0.2
Α	314	320	23DMC6	2.2	3.5	5.2	16.1	30.6	51.9	0.18	2.06
	316	322	2M3EC5	2.3	4.5	7.9	21.3	40	67.2	0.03	0.31
A	318	324	112TMcyC5+C7=,=,=	0.4	3.3	11.8	26.6	33.7	42	0.02	0.23
А	326	332	2MC7	3.3	4.4	5.9	8.4	11.2	14.5	0.14	0.93
A	328	334	4MC7	3.5	5.6	8.3	12.5	24.4	42.4	0.15	0.5
Α	334	340	c13DMcyC6	3.7	4.8	6.2	18.7	32.6	52.1	0.04	0.25
Α	336	344	3MC7	2.3	3.3	4.5	17.8	21.9	26.5	0.15	1.04
Α	338	346	3EC6	4.1	6.4	9.4	34.8	53	76.7	0.04	0.21
А	352	360	c1E3McyC5	3.1	4.3	5.7	8.6	23.2	48.7	0.09	2.32
А	356	364	t1E3McyC5	3.8	5.1	6.7	24.4	35.5	49.7	0.03	0.21
А	360	366	t1E2McyC5	4.5	7.7	12.3	32.3	54.1	84.1	0.02	0.11
А	362	368	1M1EcyC5	0.2	3.1	12.5	24.1	33.3	44.7	0.01	0.08
А	366	372	C8=	7.2	9.9	13.3	27.1	37	49	0.01	0.08
А	368	374	t12DMcyC6	2.2	4.8	9	63.9	97.3	140.6	0.02	0.15
	372	378	C8='S	3.4	5.3	7.9	109.3	124.4	141	0.02	0.26
	374	380	t-3-C8=	0	1.5	9.4	50.8	67.2	86.9	0.02	0.12
	380	382	C8=	3.6	5.4	7.9	21.1	38.9	64.7	0.03	0.33
А	385	384	t13DMcyC6	3.1	5.4	8.4	34.1	48.5	66.5	0.04	0.31
А	400	388	nC8	3	3.7	4.5	8.8	11.9	15.6	0.1	0.89
	406	394	t2C8=	3	6.5	12.2	45.6	72.5	108.4	0.02	0.28
	408	396	iPrcyC5	5.8	7.4	9.3	31.7	50.8	76.5	0.02	0.36
	408	404	C9=	0.3	2.9	9.9	46.9	63.8	84.4	0.03	0.30
	422	410	C9='S	4.8	8	12.4	30.5	43.2	58.9	0.02	0.17
А	432	410	c12DMcyC6	4.0 3.4	o 4.9	6.8	22.1	43.2 39.3	63.8	0.02	0.17
A	432	420	24DMC7	3.4 5.6	4.9 9.9	0.8 15.9	22.1 54.5	39.3 105.5	181.2	0.04	0.39
	434 436	422 424	24DMC7 C9=	5.6 1.9		13.7		47.5			
			C9= C9=		6		34.7		63.1	0.01	0.07
А	438 440	426 428	C9= EcyC6	4.1 2.7	6.6 5	10 8.2	19 14 1	27.7 22	38.7 32.5	0.02 0.03	0.11 0.28
A							14.1				
A	444	432	2M4EC6	7.7	11.1	15.3	20.2	27.4	36	0.01	0.03
A	446	434	26DMC7	5.9	7.3	8.9	21.9	27.7	34.4	0.03	0.14
A	450	438	114TMcyC6	5.9	8.2	11	28	42.1	60.3	0.03	0.21
~	458	446	25&35DMc7	3.7	5.9	8.7	10.5	14.9	20.5	0.07	0.25
	460	448	C9='S	3.3	8.4	17.1	40.1	56.4	76.6	0.01	0.07
	462	450	33DMC7	0.1	3.3	15.7	25	44	70.9	0.01	0.05
A	475	460	EBenzene	2.8	3.9	5.4	7.2	8.9	10.9	0.66	3.12
A	480	464	t124TMcyC6	6.9	10.9	16.3	84.7	109.3	138.2	0.02	0.15
А	500	474	M-Xylene	2.7	3.7	5	7.5	9.2	11	1.67	7.93
Α	502	476	P-Xylene	3.1	4.4	5.9	8.8	11.6	14.8	0.63	3.26

## 御 D 6623

TABLE A2.2 Continued

A         503         478         22DMC7         5.1         7.6         10.9         45.3         1           506         482         34DMC7         6.5         10.1         15         42.5         6           4         510         486         3M3C6         6.3         10.1         15         42.5         6           4         518         492         4MC8+C9=         4.1         5.9         8.1         12.4         7           4         520         494         2MC8         6.4         5.8         8.1         16.6         12.7         12.4         7           4         520         512         6.7         8.8         10.6         12.7         12.4         7           4         564         512         0.50         8.6         7.4         10.8         22.1         7           572         526         C3P         7.5         11.1         16.6         27.3         2           582         632         C3P         7.5         11.1         16.6         27.3         2           582         632         C3P         7.5         11.1         16.6         27.3         2 <td< th=""><th>GC/MS</th><th>No. for RR</th><th>IHA No.</th><th>IHA/abbreviated Name</th><th>r<sub>min</sub></th><th>r<sub>est</sub></th><th>r<sub>max</sub></th><th><math>R_{min}</math></th><th>R<sub>est</sub></th><th><math>R_{max}</math></th><th>C<sub>min</sub></th><th><math>C_{max}</math></th></td<>	GC/MS	No. for RR	IHA No.	IHA/abbreviated Name	r <sub>min</sub>	r <sub>est</sub>	r <sub>max</sub>	$R_{min}$	R <sub>est</sub>	$R_{max}$	C <sub>min</sub>	$C_{max}$
504         480         35DMC7         7.2         9.8         13         44.1         4           510         486         3M3EC6         6.3         10         15         38         6           A         518         422         4MC2+03-         4.1         5.9         8.1         12.4           A         520         444         2MC3         4.4         5.9         8.1         12.4           A         528         502         3EC7         4.5         6.8         10.8         17.7         12.4           A         530         541         3MC66         5         7.7         12.4         7.7           A         584         512         0.0         56.5         7.7         1.8         1.7         7.7           A         684         512         0.0         4.6         9.7         7.4         10.8         22.1         2           562         524         0.1E4MyC6         4.7         7.4         10.8         22.1         2         2         5.6         5.4         10.4         11.2         4.6         2.3         2.2         1.2         1.6         2.3         12.2         1.6	А	503	478	23DMC7	5.1	7.6	10.9		73.5	111.5	0.03	0.16
506         482         3dDMC7         6.5         10.1         15         42.2         4dMC3+C9=         6.3         10.1         15         38.1         12.4           A         518         492         4MC3+C9=         4.1         5.9         7.7         12.4         5.2           A         520         496         C3=         6.8         10.6         15.7         12.3         1.4           A         530         504         3MC8         5         8         12         12.4         7           A         560         512         O.Yylene         2.1         3.4         1.7         7           A         564         518         C3P         3.1         6.6         12.2         3.1         1.6         1.6         1.6         1.1         1.6 <td></td> <td></td> <td></td> <td></td> <td></td> <td></td> <td></td> <td></td> <td>82.8</td> <td>139.2</td> <td>0.02</td> <td>0.07</td>									82.8	139.2	0.02	0.07
4         510         486         3M3EC6         6.3         10         15         38         12.4           4         520         494         2MC8         4.4         5.9         8.1         12.4           522         496         C8=         6.8         10.6         15.7         12.4           4         530         504         3MC8         5         8         12         1.4           4         560         512         O.XMare         2.1         3         4.1         7.7           4         560         512         O.XMare         2.1         3         4.1         7.7           4         560         512         O.XMare         2.1         3         4.1         7.7           572         524         C6P         7.7         7.4         10.8         2.3         2.4           582         532         C32         C32         7.2         18.7         1.6         12.7         1.1         1.6         4.25         1.2         1.2         4.2         1.2         4.2         1.2         4.2         1.2         4.2         1.2         4.2         1.2         1.2         1.2         1.									67.7	101.4	0.02	0.07
4         518         442         4MCCB         4.1         5.9         8.1         12.4         5.7           520         496         C3=         6.8         10.6         15.7         22.3         2           A         528         502         3EC7         4.5         6.8         10.6         15.7         22.3         2           A         530         504         3MC8         5         8         12.1.4         7           A         560         512         O-Vyklene         2.1         3         4.1         7.7           A         568         522         1E4McyC6         4.7         7.4         10.8         22.1         1           S66         534         13C2=         636         7.2         10.7         22.7         1           S66         534         13C2=         7.4         16.4         27.5         1         11.1         16.4         27.5           S66         534         14C2C         0.4         1.1         16.6         12.2         12.4         21.8         2           606         548         1MEcyC6         0.4         7.7         12.4         21.8         2 <td></td> <td></td> <td></td> <td></td> <td></td> <td></td> <td></td> <td></td> <td>61</td> <td>92</td> <td>0.02</td> <td>0.14</td>									61	92	0.02	0.14
520         494         2MCB         4.4         5.9         7.7         7.2         2.3         2.3           A         528         502         3EC7         4.5         6.8         9.8         2.4.7         2.3           A         530         504         3MCB         5         8         9.2         1.1.4           A         560         512         O-Xylene         2.1         3         4.1         7.7           A         564         518         G2P         3.1         6.6         1.2         3.1.1         1.6           A         566         522         C3P         7.5         1.1.8         1.6.6         1.8.9         2.3.7         1.6	А								14.3	16.3	0.05	0.3
222         466         C3-         4.63         10.68         15.7         22.3         1           4         530         502         3BC7         4.63         10.68         12.4         7           4         550         512         O-Xylene         2.1         3         1.4         1.7           4         564         518         C3P         3.1         66         12         3.1.1         6           570         524         CEMAyC6         4.7         7.4         10.8         22.1         5           582         552         CSP         7.5         11.1         15.6         19.9         2           582         532         CSP         7.5         11.1         16.4         22.3         2           590         536         c3C9=         7.1         11.1         16.4         23.5         2           4         606         546         IMCyC6         0.4         3.1         10.7         48.2         2         2           606         546         IMCyC6         0.4         7.7         12.4         2.18         2         2         2         4         466         56 <td< td=""><td></td><td></td><td></td><td></td><td></td><td></td><td></td><td></td><td>15.9</td><td>20.1</td><td>0.03</td><td>0.38</td></td<>									15.9	20.1	0.03	0.38
A         528         502         SEC7         4.5         6.8         9.8         9.47         2.4           A         550         512         O-Xylene         2.1         3         4.1         7.7           A         564         518         CSP         3.1         6.6         12.3         1.1         7.7           A         564         512         O-Xylene         2.1         3         4.1         7.7           A         564         512         O-Xylene         2.1         1.6         6.8         9.7         1.8         2.8.3         4           570         524         C124MMyC6         6.5         9.7         1.8         2.8.7         5           586         634         1305         C.3         7.2         1.7         1.8         2.8.7         5           600         540         n.C9         5.8         7.2         8.7         1.1         1.1         1.4         2.2         1.1         1.6         1.2         1.2         1.2         1.2         1.2         1.2         1.2         1.2         1.2         1.2         1.2         1.2         1.2         1.2         1.2         1.2												
A         SS0         SS4	A								33.3	47.4	0.01	0.1
A         DO         DOVE         D         B         L <thl< th="">         L         L         <thl< th=""></thl<></thl<>									34.4	46.3	0.02	0.11
A         SEQ         Dife         2.1         S         1.1         1.1           A         S68         S22         ITEMoyC6         6.5         9.7         13.8         22.1         1           A         S68         S22         ITEMoyC6         6.5         9.7         10.8         22.1         1           A         S72         S28         CIEMoyC6         4.7         7.4         10.8         22.1         1           S72         S28         COP         4.6         11.1         16.6         12.9         1         1         16.6         16.9         1         1         16.6         16.9         1         1         16.6         16.9         1         1         16.6         16.9         1         1         16.6         16.9         1         12.2         1 <td< td=""><td></td><td></td><td></td><td></td><td></td><td></td><td></td><td></td><td>17.9</td><td>24.9</td><td>0.08</td><td>0.45</td></td<>									17.9	24.9	0.08	0.45
A         S68         S62         TIE MAy/CB         A         S7         TIE Allay/CB         A         T<         T<         T<         T<         T<         T<         T<         T<         T<         T <tht< th=""> <tht< th=""> <tht< th="">         &lt;</tht<></tht<></tht<>									9.8	12.3	0.92	4.18
A         570         524         c1f4MeyO6         4.7         7.4         1.0.8         22.1         1           572         526         CGP         4.5         7.1.2         10.7         28.7         1           586         534         COP         4.6         11.1         1.6         1.5.3         1           4         600         540         COP         5.8         7.1         1.1         1.6         2.5.3           4         600         546         1.MEryC5         0.2         3.1         10.7         46.2           608         546         1.MEryC5         0.2         3.1         11.2         46.2           4         616         556         ProvC6         4.4         7.7         12.4         21.8           4         638         5776         #Seb Stoc         0.5         4.5         16.1         22.9         12.9           4         638         5778         ProvC6         4         7.3         12.7         13.3         16.5           4         656         600         15.54         7.7         12.3         31.6         4.7           5         644         556									50.4	76.3	0.01	0.37
0.00         2.22         ClammyDo         4.5         7.7         10.7         2.2.7           522         532         C3P         4.6         7.5         11.1         15.6         10.7         2.5.7           580         533         C3C9=         7.5         11.1         15.6         2.7.3         13.3           4         606         546         TMEryOS         0.2         3.1         10.7         4.6.2           4         606         548         TMEryOS         0.2         3.1         10.7         4.6.2           4         616         556         iProenz         4.3         6.9         10.4         11.2           4         636         577         PryOS6         0.5         4.5         16.1         12.2         7.7.9         2           4         636         577         PryOS6         4.5         7.7         12.3         31.6         4.5           530         573         PryOS6         4.5         8.6         14.4         12.2         7.7         4           646         586         60D/C2         13.1         4.5         6.9         6.5           4         655         6		568	522	t1E4McyC6	6.5	9.7	13.8	26.3	46.1	74.1	0.02	0.13
582         532         C3P         7.5         11.1         15.6         2.3         2           590         536         c3C9=         7.1         11.1         16.4         23.5         2           4         600         540         nC9         5.8         7.2         8.7         18.3         2           4         600         546         1M1EryC6         0.4         3.1         10.7         46.2           608         546         PMPro26         4.4         7.7         12.4         21.8         2           4         616         556         Phoenz         4.3         6.9         10.4         11.2         2.9           4         638         576         PhyO6         4.4         7.7         12.3         31.6         -           4         646         586         36DMC8         4.5         8.9         11.6         -           5         600         1E3Mbenz         3.4         5.8         9         11.6         -           4         656         6002         1E3Mbenz         3.4         5.8         9.1         1.6         -           4         656         602	A	570	524	c1E4McyC6	4.7	7.4	10.8	22.1	35.8	54.2	0.02	0.15
586         534         t3CB=         4.6         9.1         16.6         27.3         5.5           A         600         540         nC9         5.8         7.2         8.7         18.3           A         606         546         1MZeryC6         0.2         3         12.2         19.2           A         616         556         iProyC6         0.2         3         12.2         7.9           A         626         566         iProyC6         0.4         4.7         7.1         11.4         2.1         2.7           A         638         576         SbuyC5         0.5         4.5         16.1         2.2.9         2.           A         638         576         SbuyC5         0.5         4.5         16.1         2.2.9         2.           A         636         566         30DMC8         4.5         6.3         7.8         3.1         4.5         6.3         7.8           A         656         602         15Mbernz         3.1         4.5         6.3         7.8           A         656         610         5MC9         10.9         12.9         11.1         7.6         10.		572	526	C9P	4.5	7.2	10.7	28.7	55.7	95.9	0.03	0.6
S90         536         c3C9=         7.1         11.1         16.4         23.5         2           A         606         546         1MTEryO6         0.4         3.1         10.7         46.2           608         546         1MTEryO6         0.4         3.1         10.7         46.2           A         616         556         iPropC6         4.4         7.7         12.4         21.2         9.2           A         636         576         BUO/C5         0.5         4.5         16.1         2.8         4.7         3.1         12.7         7.9         2.4           636         576         SBUO/C5         0.5         4.5         16.1         2.8         4.7         3.1         1.5         8.9         11.6         7.8           A         666         660         163TMenz         3.4         5.8         9.1         16.5         16.7         11         10.9         14.9         2         4         662         610         SMG9         7.1         10.2         1.4         2.9         1         4         2.7         7.4         3.3         7.8         7.8         3.3         4         6661         610.2		582	532	C9P	7.5	11.1	15.6	16.9	23.1	30.8	0.02	0.24
590         536         c3C9         7.1         11.1         16.4         23.5           A         600         540         nC9         5.8         7.2         8.7         18.3         2           A         606         546         1M1EcyC6         0.2         3         12.2         19.2         2           A         616         556         iPropC6         4.4         7.7         12.4         21.4         12.4           C36         576         sBuc/C5         0.5         4.5         16.1         12.9         2           A         638         578         PropC6         4.4         7.7         12.4         21.4         4.12           A         646         586         380MC8         4.5         7.7         12.3         31.6         5           A         656         602         12Mbern2         3.1         4.5         6.3         7.8         7           A         656         602         12Mbern2         3.4         5.8         9.1         16.7         10           A         656         610         15Mbern2         3.4         5.5         8.1         10.3         7      <		586	534	t3C9=	4.6	9.1	16	27.3	38.8	53.2	0.01	0.16
A         600         540         INTEryC6         0.4         3.1         10.7         46.2         2           A         606         546         IMTEryC6         0.2         3         12.2         19.2           A         616         556         IProyC6         4.3         6.9         10.4         11.2           A         636         576         sBuyC5         0.5         4.5         16.1         22.9         2           C         636         576         sBuyC6         4.4         7.7         12.3         31.6         4           C44         584         26DMC8         4.6         8.6         14.4         41.2         6           A         646         566         30DMC2         2.8         4.5         6.9         6.5           A         6656         600         153Mbenz         3.4         5.8         9.1         8.5         7.4           A         6666         602         154         4.4         7.1         10.9         14.9         2.4           A         6668         622         3MC9         7.2         12.9         21.4         4.8         4.6         6.5         4.									36.1	52.7	0.01	0.17
A         606         546         1MTEryC6         0.4         3.1         10.7         46.2         2           A         616         556         IPrenz         4.3         6.9         10.4         11.2           A         626         566         IPrenz         4.3         6.9         10.4         11.2           A         638         576         sburyC5         0.5         4.5         16.1         22.9         3           A         638         576         sburyC5         0.5         4.5         16.1         22.9         3           C         644         586         3bDMC8         4.5         7.7         12.3         31.6           A         6651         600         1E3Mbenz         3.1         4.5         6.3         7.8           A         6666         602         1E4Mbenz         3.4         5.8         9.1         11.6         7.4           A         6661         612         4MC9         7.1         10.2         14         2.9.7         4           A         662         614         2MC9         7.1         10.2         14.9         2.7         4         633         6	А								30	45.8	0.1	0.51
608         548         IM2ProC5         0.2         3         12.2         12.2           A         616         556         IPfonc         4.3         6.9         10.4         11.2           A         636         576         ShuyC5         0.5         4.5         16.1         22.9         2           A         638         576         ShuyC5         0.5         4.5         16.1         22.9         2           A         634         584         26DMC8         4.6         8.6         14.4         41.2         0.6           A         644         584         26DMC8         4.6         7.7         12.3         31.6         -           A         665         600         15Mbernz         3.4         5.8         9.1         8.5         -           A         6666         602         15Mbernz         3.4         5.8         1.1         7.6         -           A         6666         602         16.7         10.9         12.9         15.1         7.6           A         6661         612         24MC9         4.4         7.1         10.9         14.9         2.7           A <td>А</td> <td></td> <td></td> <td></td> <td></td> <td></td> <td></td> <td></td> <td>75.8</td> <td>116</td> <td>0.02</td> <td>0.11</td>	А								75.8	116	0.02	0.11
A       616       556       iProyC6       4.4       4.7       10.4       11.2         A       636       576       sBucyC5       0.5       4.5       16.1       22.9       2         A       638       578       ProyC6       4.6       8.6       14.4       41.2       0         A       644       584       26DMC8       4.6       8.6       14.4       41.2       0         A       646       586       30DMC8       4.5       7.7       12.3       31.8       4         A       656       600       1E3Mberz       2.8       4.5       6.9       6.5         A       656       602       1E4Mberz       3.1       4.5       6.3       7.8         A       661       612       4MC9       7.1       10.2       14.4       29.7       4         A       663       616       122MC9       4.4       7.1       10.9       14.9       2.7       4         A       663       616       122MC9       7.1       10.2       14.1       29.7       4         A       663       616       124MC9       7.1       10.9       14.3 <td< td=""><td></td><td></td><td></td><td></td><td></td><td></td><td></td><td></td><td>30.1</td><td>44.5</td><td>0.02</td><td>0.1</td></td<>									30.1	44.5	0.02	0.1
A         BC26         S66         IPPCyCB         4.4         7.7         12.4         21.8         4.4           G36         S76         BEUcyC5         0.5         4.5         16.1         22.9         1           A         G38         S78         PreyC6         4         7.3         12.2         77.9         2           A         644         S84         26DMC8         4.6         8.6         8.4         4.4         4.2         1           A         646         S66         S0DMC8         4.5         5.9         9         11.6           A         665         600         1E3Mbenz         2.8         4.5         6.9         6.5           A         666         602         1E4Mbenz         3.1         4.5         8.9         1         8.5           A         666         602         1E3Mbenz         3.4         4.4         7.1         10.9         14.9         2           A         666         602         12.3         14.1         10.3         4         663         616         12.249         21         14.1         3.5         5         11.0         3         5         6.4	А											
DDD         DDD         H-H         L-I         2.1-3         2.1-3         2.1-3         2.1-3         2.1-3         2.1-3         2.1-3         2.1-3         2.1-3         2.1-3         2.1-3         2.1-3         2.1-3         2.1-3         2.1-3         2.1-3         2.1-3         3.1-6         4.1-2         4.1-2         4.1-2         4.1-2         4.1-2         4.1-2         4.1-2         4.1-2         4.1-2         4.1-2         4.1-2         4.1-2         4.1-2         4.1-2         4.1-3         3.1-4         4.1-2         3.1-4         4.1-2         3.1-4         4.1-5         6.3-3         7.8         7.7         1.2-3         3.1-4         4.5         6.3-3         7.8         7.4         6.3-5         6.1         1.1-3         4.1-3         4.1-4         4.1-7         1.10-3         4.1-4         2.1-3         4.1-4         4.1-3         1.1-4         4.1-4         4.1-3         1.1-4         4.1-4									18.9	29.6	0.04	0.41
A         638         578         ProyC6         4         7.3         12         77.9         5           A         646         564         36DMC8         4.6         8.6         14.4         11.2         7           A         651         592         nPrbenz         3.5         5.8         9         11.6           A         655         600         1E3Mbenz         2.8         4.5         6.9         6.5           A         656         602         1E4Mbenz         3.1         4.5         6.9         1.8           A         660         610         5MC9         10.9         12.9         15.1         76.7         11           A         662         614         2MC9         4.4         7.1         10.9         14.9         2           A         663         622         3MC9         7.2         12.9         2.1         4.18         5           A         663         632         C10-P         7.1         12.9         2.1         4.8         5           A         673         630         124TMbenz         2.8         4.7         7.4         9.3         5         11 <td< td=""><td></td><td></td><td></td><td></td><td></td><td></td><td></td><td></td><td>40.2</td><td>66.9</td><td>0.01</td><td>0.35</td></td<>									40.2	66.9	0.01	0.35
0.00         0.10         110,00         4         1.3         12         11.13         12           A         644         584         36DMC8         4.5         7.7         12.3         31.6           A         655         600         1ESMbenz         2.8         4.5         6.3         7.8           A         656         600         1EMbenz         3.1         4.5         6.3         7.8           A         666         602         1EMbenz         3.4         5.8         9.1         8.5           A         661         612         4MC9         7.1         10.2         14.2         29.7           A         662         614         2MC9         4.4         7.1         10.9         14.9         27           A         663         616         1E2Mbenz         3.6         5.5         8.1         10.3         7           A         663         614         2MC9         7.2         12.9         21.4         4.8         6.5           A         673         630         124TMbenz         2.8         4.7         7.4         9.3         5           A         676         634	Δ								36.7	55.1	0.01	0.06
A       646       586       36DMC8       4.5       7.7       12.3       31.6       4         A       655       600       1E3Mbenz       3.5       5.8       9       11.6         A       656       602       1E4Mbenz       3.1       4.5       6.9       6.5         A       666       602       1E4Mbenz       3.1       4.5       6.9       1.6.7         A       666       602       135TMbenz       3.4       5.8       9.1       8.5         A       666       612       4MC9       7.1       10.2       14       2.9.7       4         A       662       614       2MC9       4.4       7.1       10.9       14.9       2.3         A       662       612       21.2       3.6       5.5       8.1       10.3       3.6         A       663       610       124TMbenz       3.6       5.5       8.1       10.3       3.6         A       674       632       C10-P       7.1       12.9       2.1       43.5.6       8       6.2       12.3       25.2       2.6       6.6       6.2       12.3       22.8       2.5       6.6	А								96.8	118.6	0.02	0.12
A         661         592         MPthenz         3.5         5.8         9         11.6           A         655         600         1E3Mbenz         2.8         4.5         6.3         7.8           A         656         600         1EMbenz         3.1         4.5         6.3         7.8           A         666         6010         5MC9         10.9         12.9         15.1         7.67         11           A         661         612         4MC9         7.1         10.2         14         29.7         4           A         662         614         2MC9         4.4         7.1         10.9         14.9         2           A         663         616         1E2Mbenz         3.6         5.5         8.1         10.3         7           A         663         614         2MC9         7.1         12.9         21.4         4.8         6.7         3.0.3         5           674         632         C10.P         7.1         12.9         21.4         3.5.6         6         6.6         10.7         1.3         2.8         1.1         4.2.8         2.8         2.6         6.6         1.1 <td></td> <td></td> <td></td> <td></td> <td></td> <td></td> <td></td> <td></td> <td>68.2</td> <td>105</td> <td>0.03</td> <td>0.23</td>									68.2	105	0.03	0.23
A         651         522         IPTIGRIZ         3.3         5.6         9         1.15           A         655         600         1E3Mbenz         3.1         4.5         6.3         7.8           A         656         602         1E4Mbenz         3.4         5.8         9.1         8.5         7           A         660         610         5MC9         10.9         12.9         15.1         76.7         7.1           A         662         614         2MC9         7.4         10.2         14         29.7         4           A         662         614         2MC9         7.1         10.2         14         29.7         4           A         662         614         2MC9         7.1         10.9         14.9         2           A         663         616         1E2Mbenz         3.6         5.5         8.1         10.3           A         673         630         124TMbenz         2.8         4.7         7.4         9.3         5.6         6.2         12.3         25.2         2.6         6.6         6.2         12.3         25.2         2.6         6.6         6.4         2.1 <td></td> <td>646</td> <td>586</td> <td></td> <td>4.5</td> <td>7.7</td> <td>12.3</td> <td>31.6</td> <td>40.4</td> <td>50.8</td> <td>0.03</td> <td>0.11</td>		646	586		4.5	7.7	12.3	31.6	40.4	50.8	0.03	0.11
A         656         600         1EMMbenz         3.1         4.5         6.3         7.8           A         666         606         135TMbenz         3.4         5.8         9.1         8.5         7.7           A         660         610         5MC9         10.9         12.9         15.1         7.6.7         11           A         661         612         4MC9         7.1         10.9         14.9         2           A         662         614         2MC9         4.4         7.1         10.9         14.9         2           A         663         616         1E2Mbenz         3.6         5.5         8.1         10.3           A         673         630         124TMbenz         2.8         4.7         7.4         9.3           A         674         632         C10-P         7.1         12.9         21.4         35.6         6           675         634         C10A         5.2         9.3         15.1         22.8         2           688         642         naphthene         4.8         7.5         11         40.2         6           709         666         123TM		651	592	nPrbenz	3.5	5.8	9	11.6	17.3	24.6	0.21	0.83
A         658         606         135TMenz         3.1         4.5.         9.1         8.5           A         660         610         5MC9         10.9         12.2         14         29.7         4           A         661         612         4MC9         7.1         10.2         14         29.7         4           A         662         614         2MC9         7.1         10.2         14         29.7         4           A         662         614         2MC9         7.1         10.2         14         29.7         4           A         662         614         2MC9         7.1         10.9         14.9         3           A         663         616         122Mbenz         3.6         5.5         8.1         10.3           A         673         630         124TMbenz         2.8         4.7         7.4         9.3         3           675         634         C10P         2.6         6.2         12.3         25.2         4           684         642         123TMbenz         4         6.3         9.2         18.2         2           688         652	A	655	600	1E3Mbenz	2.8	4.5	6.9	6.5	8.3	10.3	0.85	2.8
A         660         610         SMC9         10.9         12.9         15.1         76.7         10           A         661         612         4MC9         7.1         10.9         14.9         2           A         662         614         2MC9         4.4         7.1         10.9         14.9         2           A         663         616         1E2Mbenz         3.6         5.5         8.1         10.3           A         663         616         1E2Mbenz         3.6         5.5         8.1         10.3           C         671         626         C10-P         7.1         12.9         21.4         35.6         6           674         632         C10-P         7.1         12.9         21.4         35.6         6           675         634         C10A         5.2         9.3         15.1         22.8         2           688         652         naphthenz         4.8         7.5         11         40.2         6           A         700         662         C10         7.3         8.9         10.7         14.3         34.9         2           A         708	А	656	602	1E4Mbenz	3.1	4.5	6.3	7.8	9.7	11.9	0.36	1.26
A       660       610       5MC9       10.9       12.9       15.1       76.7       11         A       661       612       4MC9       7.1       10.2       14       29.7         A       662       614       2MC9       4.4       7.1       10.9       14.9       2         A       663       616       1E2Mbenz       3.6       5.5       8.1       10.3       3         A       663       616       1E2Mbenz       2.8       4.7       7.4       9.3       3         671       626       C10-P       7.1       12.9       21.4       3.6       6         675       634       C10P       7.1       12.9       21.4       3.6       6         684       648       C10A       5.2       9.3       15.1       22.8       2         688       652       naphthene       4.8       7.5       11       40.2       2         A       705       668       123TMbenz       3       6.6       12.1       22       2         709       676       C11P       5.1       8.9       10.7       14.3       34.9       6         714 <td>А</td> <td>658</td> <td>606</td> <td>135TMbenz</td> <td>3.4</td> <td>5.8</td> <td>9.1</td> <td>8.5</td> <td>12.5</td> <td>17.7</td> <td>0.46</td> <td>1.53</td>	А	658	606	135TMbenz	3.4	5.8	9.1	8.5	12.5	17.7	0.46	1.53
A       661       612       4MC9       7.1       10.2       14       29.7         A       662       614       2MC9       4.4       7.1       10.9       14.9       2         A       668       622       3MC9       7.2       12.9       21       4.18       5         A       673       630       124TMbenz       2.8       4.7       7.4       9.3       5         A       673       630       124TMbenz       2.8       4.7       7.4       9.3       5         675       634       C10-P       2.6       6.2       12.3       25.2       2         684       648       C10A       5.2       9.3       15.1       22.8       2         684       648       C10A       5.2       9.3       15.1       22.8       2         A       705       6668       123TMbenz       4       6.3       9.2       18.2       2         709       676       C11P       5.1       8.9       14.1       34.9       6         714       682       sBucyC6       8.7       12.7       17.6       46.7       2         723       694 <td>А</td> <td></td> <td></td> <td></td> <td></td> <td></td> <td></td> <td></td> <td>104.7</td> <td>138.8</td> <td>0.02</td> <td>0.13</td>	А								104.7	138.8	0.02	0.13
A       662       614       2MC9       4.4       7.1       10.9       14.9       2         A       668       622       3MC9       7.2       12.9       21       41.8       8         671       626       C10-P       0.5       5.4       19.5       30.3       5         A       674       632       C10-P       7.1       12.9       21.4       35.6       6         674       632       C10-P       7.1       12.9       21.4       35.6       6         675       634       C10A       5.2       9.3       15.1       22.8       2       6         684       648       C10A       5.2       9.3       15.1       22.8       2       2       4       3.6       6       14.2       2.8       2       4       3.6       6       2.1       2.2       2       4       4       6.3       9.10.7       14.3       2       4       700       662       nc10       7.3       8.9       10.7       14.3       2       4       708       674       144       6.6       10.1       15.7       2       1       14.9       4       3.6       6.6	А								44.5	63.5	0.02	0.13
A         663         616         1E2Mbenz         3.6         5.5         8.1         10.3           A         668         622         3MC9         7.2         12.9         21         41.8         5           A         673         630         124TMbenz         2.8         4.7         7.4         9.3         5           674         632         C10-P         7.1         12.9         21.4         35.6         6           675         634         C10P         2.6         6.2         12.3         25.2         5           684         648         C10A         5.2         9.3         15.1         22.8         2           688         652         naphthene         4.8         7.5         11         40.2         2         2           A         700         662         nC10         7.3         8.9         10.7         14.3         2           A         708         674         1M4iPrbenz         3         6.6         12.1         22         2         2         2         3         10.7         14.3         4.9         4         13.7         48         10.1         15.7         2         <	А								24.2	36.6	0.02	2.07
A         668         622         3MC9         7.2         12.9         21         41.8         4           671         626         C10-P         0.5         5.4         19.5         30.3         2           674         632         C10-P         7.1         12.9         21.4         35.6         8           675         634         C10P         2.6         6.2         12.3         25.2         6           684         648         C10A         5.2         9.3         15.1         22.8         2           688         652         naphthene         4.8         7.5         11         40.2         6           700         662         nC10         7.3         8.9         10.7         14.3         2           4         705         668         123TMbenz         4         6.3         9.2         18.2         2           709         676         C11P         5.1         8.9         14.1         34.9         6           714         686         1M2Prbenz         4.6         8.4         13.7         48         6           723         694         C11P         5         7.8	А								15.9	23.2	0.3	1.1
000         022         0100         12         12.1         11.0         12.1         11.1         13.0         12.1         11.0         12.1         11.1         12.3         22.1         21.0         11.1         11.0         11.1         11.0         11.1         11.0         11.1         11.0         11.1         11.0         11.1         11.0         11.1         11.0         11.1         11.0         11.1         11.0         11.1         11.0         11.1         11.1         11.1         11.1         11.1         11.1         11.1         11.1         11.1         11.1         11.1         11.1         11.1         11.1         11.1         11.1         11.	A											0.19
A         673         630         124TMbenz         2.8         4.7         7.4         9.3           674         632         C10-P         7.1         12.9         21.4         35.6         6           675         634         C10P         2.6         6.2         12.3         25.2         5           684         648         C10A         5.2         9.3         15.1         22.8         2           688         652         naphthene         4.8         7.5         11         40.2         6           A         700         662         nC10         7.3         8.9         10.7         14.3         2           A         705         668         123TMbenz         4         6.3         9.2         18.2           709         676         C11P         5.1         8.9         14.1         34.9         6           714         680         indan         4         6.6         12.7         17.6         46.7         7           718         686         1M2Prbenz         3.5         5.2         7.3         8.5         2           723         694         C11P         5         7.8									59	80.3	0.04	
673         603         124 mbenz         2.0         4.1         1.4         3.5         6           675         634         C10P         2.6         6.2         12.3         25.2         6           684         648         C10A         5.2         9.3         15.1         22.8         2           688         652         naphthene         4.8         7.5         11         40.2         6           A         700         662         nC10         7.3         8.9         10.7         14.3           A         708         674         1M4iPrbenz         4         6.3         9.2         18.2         2           709         676         C11P         5.1         8.9         14.1         34.9         15.7         2           714         682         sBucyC6         8.7         12.7         17.6         46.7         7           718         686         102IPrbenz         4.6         8.4         13.7         48         11.4         29.6         6           4         724         696         13DEbenz         4.6         6.1         8         11.1         16.7         2 <td< td=""><td>Δ</td><td></td><td></td><td></td><td></td><td></td><td></td><td></td><td>52.1</td><td>82.6</td><td>0.01</td><td>0.47</td></td<>	Δ								52.1	82.6	0.01	0.47
675         634         C10P         2.6         6.2         12.3         25.2         5           684         648         C10A         5.2         9.3         15.1         22.8         5           688         652         naphthene         4.8         7.5         11         40.2         6           A         700         662         nC10         7.3         8.9         10.7         14.3         2           A         705         668         123TMbenz         4         6.3         9.2         18.2         2           709         676         C11P         5.1         8.9         14.1         34.9         6           714         680         indan         4         6.6         10.1         15.7         7           718         686         1M2iPrbenz         4.6         8.4         13.7         48         6           723         694         C11P         5         7.8         11.4         29.6         6           7         702         1M4Prbenz         4.8         7.8         11.7         16.7         15.8         27.3         8.5         2         7.3         8.5         2	7								12.5	16.4	1.29	4.65
684         648         C10A         5.2         9.3         15.1         22.8         2           688         652         naphthene         4.8         7.5         11         40.2         6           4         700         662         nC10         7.3         8.9         10.7         14.3         2           4         705         668         123TMbenz         4         6.3         9.2         18.2         2           709         676         C11P         5.1         8.9         14.1         34.9         6           714         682         sBucyC6         8.7         12.7         17.6         46.7         7           718         686         1M2Prbenz         4.6         8.4         3.7         48         8           723         694         C11P         5         7.8         11.4         29.6         6           4         724         696         13DEbenz         4.6         6.1         8         11.1         -           4         727         702         1M4Prbenz         3.5         6.4         10.5         9.1         -           4         730         708									81.2	155.1	0.01	0.32
688         652         naphthene         4.8         7.5         11         40.2         4           A         700         662         nC10         7.3         8.9         10.7         14.3         2           A         705         668         123TMbenz         4         6.3         9.2         18.2         2           A         708         674         1M4iPrbenz         3         6.6         12.1         22         2           709         676         C11P         5.1         8.9         14.1         34.9         6           714         682         sBucyC6         8.7         12.7         17.6         46.7         2           723         694         C11P         5         7.8         11.4         29.6         6           A         725         698         1M3Prbenz         3.5         5.2         7.3         8.5         7           A         727         702         1M4Prbenz         4.8         7.8         11.7         16.7         2           A         729         706         35DM1EBenz         3.5         6.4         10.5         9.1         7           A									55.1	102.4	0.01	0.34
A       700       662       nC10       7.3       8.9       10.7       14.3       14.3         A       705       668       123TMbenz       4       6.3       9.2       18.2       18.2         A       708       674       1M4iPrbenz       3       6.6       12.1       22       18.2         709       676       C11P       5.1       8.9       14.1       34.9       6         A       712       680       indan       4       6.6       10.1       15.7       2         718       686       1M2iPrbenz       4.6       8.4       13.7       48       8         723       694       C11P       5       7.8       11.4       29.6       6         A       725       698       1M3Prbenz       3.5       5.2       7.3       8.5       7         A       727       702       1M4Prbenz       4.8       7.8       11.7       16.7       2         A       728       704       Bubenz       7.2       11       16.1       15.8       27.3       4         A       729       706       35DM1EBenz       6.4       9.7       14									38.2	59.4	0.01	0.3
A         705         668         123TMbenz         4         6.3         9.2         18.2         2           A         708         674         1M4iPrbenz         3         6.6         12.1         22         3           A         708         674         1M4iPrbenz         3         6.6         12.1         22         3           A         712         680         indan         4         6.6         10.1         15.7         2           714         682         sBucyC6         8.7         12.7         17.6         46.7         7           718         686         1M2iPrbenz         4.6         8.4         13.7         48         8           723         694         C11P         5         7.8         11.4         29.6         6           A         724         696         13DEbenz         3.5         5.2         7.3         8.5         7           A         725         698         1M3Prbenz         3.5         6.4         10.5         9.1           A         727         702         1M4Prbenz         4.8         7.8         11.7         16.7         2           A		688	652	naphthene	4.8	7.5	11	40.2	63.2	93.7	0.03	0.27
A         705         674         1M4lPrbenz         3         6.6         12.1         22         2           709         676         C11P         5.1         8.9         14.1         34.9         6           714         680         indan         4         6.6         10.1         15.7         7.6         46.7         7           718         686         1M2iPrbenz         4.6         8.4         13.7         48         6           723         694         C11P         5         7.8         11.4         29.6         6           4         724         696         13DEbenz         4.6         6.1         8         11.1         7           4         725         698         1M3Prbenz         3.5         5.2         7.3         8.5         7           4         727         702         1M4Prbenz         3.5         6.4         10.5         9.1         7           4         729         706         3DD1EBenz         3.5         6.4         10.5         9.1         7           4         740         718         1M2PrBenz         6.8         10.7         15.8         27.3         8.6		700	662	nC10	7.3	8.9	10.7	14.3	29.5	52.8	0.07	0.29
709         676         C11P         5.1         8.9         14.1         34.9         6           A         712         680         indan         4         6.6         10.1         15.7         2           714         682         sBucyC6         8.7         12.7         17.6         46.7         7           718         686         1M2iPrbenz         4.6         8.4         13.7         48         6           723         694         C11P         5         7.8         11.4         29.6         6           A         724         696         13DEbenz         4.6         6.1         8         11.1         7           A         725         698         1M3Prbenz         3.5         5.2         7.3         8.5         7           A         727         702         1M4Prbenz         4.8         7.8         11.7         16.7         2           A         729         706         35DM1EBenz         3.5         6.4         10.5         9.1         2           A         740         718         1M2PrBenz         6.8         10.7         15.8         27.3         4           A <td></td> <td>705</td> <td>668</td> <td>123TMbenz</td> <td>4</td> <td>6.3</td> <td>9.2</td> <td>18.2</td> <td>23.2</td> <td>29.1</td> <td>0.28</td> <td>1.15</td>		705	668	123TMbenz	4	6.3	9.2	18.2	23.2	29.1	0.28	1.15
A       712       680       indan       4       6.6       10.1       15.7       2         714       682       sBucyC6       8.7       12.7       17.6       46.7       7         718       684       C11P       5       7.8       11.4       29.6       6         723       694       C11P       5       7.8       11.4       29.6       6         A       724       696       13DEbenz       4.6       6.1       8       11.1       7         A       725       698       1M3Prbenz       3.5       5.2       7.3       8.5       7         A       727       702       1M4Prbenz       4.8       7.8       11.7       16.7       2         A       729       706       35DM1EBenz       3.5       6.4       10.5       9.1       7         A       730       708       12DEbenz       6.4       9.7       14       38.6       5         A       746       722       5MC10       7.1       11.5       17.5       30.8       4         A       746       726       2MC10       6.5       9.5       13.3       52.7       6 <td>A</td> <td>708</td> <td>674</td> <td>1M4iPrbenz</td> <td>3</td> <td>6.6</td> <td>12.1</td> <td>22</td> <td>34.2</td> <td>50.1</td> <td>0.01</td> <td>0.08</td>	A	708	674	1M4iPrbenz	3	6.6	12.1	22	34.2	50.1	0.01	0.08
A       712       680       indan       4       6.6       10.1       15.7       2         714       682       sBucyC6       8.7       12.7       17.6       46.7       7         718       686       1M2iPrbenz       4.6       8.4       13.7       48       8         723       694       C11P       5       7.8       11.4       29.6       6         A       724       696       13DEbenz       4.6       6.1       8       11.1       7         A       725       698       1M3Prbenz       3.5       5.2       7.3       8.5       7         A       727       702       1M4Prbenz       7.2       11       16.1       15.8       2         A       729       706       35DM1EBenz       3.5       6.4       10.5       9.1       7         A       730       708       12DEbenz       6.4       9.7       14       38.6       5         A       746       722       5MC10       7.1       11.5       17.5       30.8       4         A       750       726       2MC10       6.5       9.5       13.3       52.7		709	676	C11P	5.1	8.9	14.1	34.9	68.2	118.1	0.02	0.12
714         682         sBucyC6         8.7         12.7         17.6         46.7         7           718         686         1M2iPrbenz         4.6         8.4         13.7         48         8           723         694         C11P         5         7.8         11.4         29.6         6           A         724         696         13DEbenz         4.6         6.1         8         11.1           A         725         698         1M3Prbenz         3.5         5.2         7.3         8.5           A         727         702         1M4Prbenz         4.8         7.8         11.7         16.7         2           A         728         704         Bubenz         3.5         6.4         10.5         9.1         3.6           A         729         706         35DM1EBenz         6.8         10.7         15.8         27.3         4           A         740         718         1M2PrBenz         6.8         10.7         15.8         27.3         4           A         746         722         5MC10         7.1         11.5         17.4         3.5         2.7         6	А				4				23.6	33.8	0.15	0.4
718         686         1M2Prbenz         4.6         8.4         13.7         48         8           723         694         C11P         5         7.8         11.4         29.6         6           A         724         696         13DEbenz         4.6         6.1         8         11.1           A         725         698         1M3Prbenz         3.5         5.2         7.3         8.5           A         727         702         1M4Prbenz         4.8         7.8         11.7         16.7         2           A         729         706         35DM1EBenz         3.5         6.4         10.5         9.1         2           A         730         708         12DEbenz         6.4         9.7         14         38.6         2           A         740         718         1M2PrBenz         6.8         10.7         15.8         27.3         3         3         52.7         6           A         746         722         5MC10         7.1         11.5         17.5         30.8         4           A         756         730         14M2PrBenz         4.1         6.1         8.7 <td< td=""><td></td><td></td><td></td><td></td><td></td><td></td><td></td><td></td><td>70.2</td><td>100.5</td><td>0.01</td><td>0.06</td></td<>									70.2	100.5	0.01	0.06
723         694         C11P         5         7.8         11.4         29.6         6           A         724         696         13DEbenz         4.6         6.1         8         11.1         7           A         725         698         1M3Prbenz         3.5         5.2         7.3         8.5           A         727         702         1M4Prbenz         4.8         7.8         11.7         16.7         2           A         728         704         Bubenz         7.2         11         16.1         15.8         2           A         729         706         35DM1EBenz         3.5         6.4         9.7         14         38.6         5           A         740         718         1M2PrBenz         6.8         10.7         15.8         27.3         3         52.7         6           A         746         722         5MC10         7.1         11.5         17.5         30.8         4           A         750         726         2MC10         6.5         9.5         13.3         52.7         6           A         765         732         13DM4Ebenz         4.1         6.1 </td <td></td> <td></td> <td></td> <td></td> <td></td> <td></td> <td></td> <td></td> <td>88.1</td> <td>146</td> <td>0.02</td> <td>0.33</td>									88.1	146	0.02	0.33
A         724         696         13DEbenz         4.6         6.1         8         11.1           A         725         698         1M3Prbenz         3.5         5.2         7.3         8.5           A         727         702         1M4Prbenz         4.8         7.8         11.7         16.7         2           A         728         704         Bubenz         7.2         11         16.1         15.8         2           A         729         706         35DM1EBenz         3.5         6.4         10.5         9.1           A         730         708         12DEbenz         6.4         9.7         14         38.6         5           A         740         718         1M2PrBenz         6.8         10.7         15.8         27.3         4           A         746         722         5MC10         7.1         11.5         17.5         30.8         4           A         750         726         2MC10         6.5         9.5         13.3         52.7         6           A         756         730         14DM2Ebenz         4.1         6.1         8.7         17.4         2									60.7	108.3	0.02	0.19
A         724         050         100 Defize         4.3         0.1         0         11.1           A         725         698         1M3Prbenz         3.5         5.2         7.3         8.5         7.2           A         727         702         1M4Prbenz         4.8         7.8         11.7         16.7         2           A         728         704         Bubenz         7.2         11         16.1         15.8         2           A         729         706         35DM1EBenz         3.5         6.4         10.5         9.1         7           A         730         708         12DEbenz         6.4         9.7         14         38.6         5           A         740         718         1M2PrBenz         6.8         10.7         15.8         27.3         4           A         746         722         5MC10         7.1         11.5         17.5         30.8         4           A         756         730         14DM2Ebenz         4.1         6.1         8.7         17.4         2           A         762         736         3MC10         10.9         15.7         21.7	А								19.5	31.5	0.02	0.19
A         727         702         1MAPrbenz         4.8         7.8         11.7         16.7         2           A         727         702         1MAPrbenz         4.8         7.8         11.7         16.7         2           A         728         704         Bubenz         7.2         11         16.1         15.8         2           A         729         706         35DM1EBenz         3.5         6.4         10.5         9.1         7           A         730         708         12DEbenz         6.4         9.7         14         38.6         5           A         746         722         5MC10         7.1         11.5         17.5         30.8         4           A         748         724         4MC10         4.2         6.9         10.4         15.3         52.7         6           A         750         726         2MC10         6.5         9.5         13.3         52.7         6           A         758         732         13DM4Ebenz         4.1         6.1         8.7         17.4         2           A         768         744         13DM2Ebenz         6.2         9												0.22
A         728         704         Bubenz         7.2         11         16.1         15.8         11.1         10.1         2           A         728         706         35DM1EBenz         3.5         6.4         10.5         9.1         7           A         730         708         12DEbenz         6.4         9.7         14         38.6         5           A         740         718         1M2PrBenz         6.8         10.7         15.8         27.3         4           A         746         722         5MC10         7.1         11.5         17.5         30.8         4           A         748         724         4MC10         4.2         6.9         10.4         15.3         3           A         750         726         2MC10         6.5         9.5         13.3         52.7         6           A         756         730         14DM2Ebenz         4.1         6.1         8.7         17.4         2           A         762         736         3MC10         10.9         15.7         21.7         35.8         5           A         764         740         12DM4Ebenz+C1indane									13	18.8	0.18	
A         729         706         35DM1EBenz         7.2         11         10.1         1									22.8	30.2	0.1	0.35
A       730       708       12DEbenz       6.4       9.7       14       38.6       5         A       740       718       1M2PrBenz       6.8       10.7       15.8       27.3       4         A       746       722       5MC10       7.1       11.5       17.5       30.8       4         A       746       722       5MC10       7.1       11.5       17.5       30.8       4         A       748       724       4MC10       4.2       6.9       10.4       15.3       3         A       750       726       2MC10       6.5       9.5       13.3       52.7       6         A       756       730       14DM2Ebenz       4.1       6.1       8.7       17.4       2         A       758       732       13DM4Ebenz       4.5       6.2       8.3       18.5       2         A       762       736       3MC10       10.9       15.7       21.7       35.8       5       8.2       4         A       764       740       12DM4Ebenz+C1indane       3.1       5.3       8.5       8.2       4         A       765       750									21.8	29.3	0.04	0.14
A       740       718       1M2PrBenz       6.4       5.7       14       36.8       27.3         A       746       722       5MC10       7.1       11.5       17.5       30.8       4         A       746       722       5MC10       7.1       11.5       17.5       30.8       4         A       748       724       4MC10       4.2       6.9       10.4       15.3       5         A       750       726       2MC10       6.5       9.5       13.3       52.7       6         A       756       730       14DM2Ebenz       4.1       6.1       8.7       17.4       2         A       758       732       13DM4Ebenz       4.5       6.2       8.3       18.5       2         A       762       736       3MC10       10.9       15.7       21.7       35.8       5         A       764       740       12DM4Ebenz+C1indane       3.1       5.3       8.5       8.2       7         768       744       13DM2Ebenz       6.1       10.3       16.1       45.8       8         A       785       752       12DM3Ebenz       4.1       <									14	20.3	0.18	0.56
A       746       722       5MC10       7.1       11.5       17.5       30.8       4         A       746       722       5MC10       7.1       11.5       17.5       30.8       4         A       748       724       4MC10       4.2       6.9       10.4       15.3       3         A       750       726       2MC10       6.5       9.5       13.3       52.7       6         A       756       730       14DM2Ebenz       4.1       6.1       8.7       17.4       2         A       758       732       13DM4Ebenz       4.5       6.2       8.3       18.5       2         A       762       736       3MC10       10.9       15.7       21.7       35.8       5         A       764       740       12DM4Ebenz+C1indane       3.1       5.3       8.5       8.2       7         A       764       740       12DM4Ebenz       6.1       10.3       16.1       45.8       8         A       768       744       13DM2Ebenz       6.1       10.3       16.1       45.8       8         A       780       750       1M4tBubenz <t< td=""><td></td><td></td><td></td><td></td><td></td><td></td><td></td><td></td><td>57.4</td><td>81.4</td><td>0.02</td><td>0.09</td></t<>									57.4	81.4	0.02	0.09
A       746       722       30000       1.1       11.3       11.3       30.8       30.8         A       748       724       4MC10       4.2       6.9       10.4       15.3       30.8       30.8         A       750       726       2MC10       6.5       9.5       13.3       52.7       6         A       756       730       14DM2Ebenz       4.1       6.1       8.7       17.4       2         A       758       732       13DM4Ebenz       4.5       6.2       8.3       18.5       2         A       768       736       3MC10       10.9       15.7       21.7       35.8       5         A       764       740       12DM4Ebenz+C1indane       3.1       5.3       8.5       8.2       7         768       744       13DM2Ebenz       6.1       10.3       16.1       45.8       8         A       780       750       1M4tBubenz       6.1       10.3       16.1       45.8       8         A       806       762       1245tertMbenz       5.4       6.8       8.6       12.3       7         A       806       762       1245tertM									41.7	60.4	0.06	0.21
A       750       726       2MC10       6.5       9.5       13.3       52.7       6         A       756       730       14DM2Ebenz       4.1       6.1       8.7       17.4       2         A       756       730       14DM2Ebenz       4.1       6.1       8.7       17.4       2         A       758       732       13DM4Ebenz       4.5       6.2       8.3       18.5       2         A       762       736       3MC10       10.9       15.7       21.7       35.8       5         A       764       740       12DM4Ebenz+C1indane       3.1       5.3       8.5       8.2       7         768       744       13DM2Ebenz       6.1       10.3       16.1       45.8       8         A       780       750       1M4tBubenz       6.1       10.3       16.1       45.8       8         A       785       752       12DM3Ebenz       4.1       7.3       11.7       28.2       4         A       800       756       nC11       8.7       11.1       13.9       31.2       4         A       806       762       1245tertMbenz       5.4 </td <td></td> <td></td> <td></td> <td></td> <td></td> <td>11.5</td> <td>17.5</td> <td>30.8</td> <td>44.5</td> <td>61.8</td> <td>0.02</td> <td>0.08</td>						11.5	17.5	30.8	44.5	61.8	0.02	0.08
A       756       730       14DM2Ebenz       4.1       6.1       8.7       17.4         A       758       732       13DM4Ebenz       4.5       6.2       8.3       18.5       2         A       762       736       3MC10       10.9       15.7       21.7       35.8       5         A       764       740       12DM4Ebenz+C1indane       3.1       5.3       8.5       8.2       7         768       744       13DM2Ebenz       6.2       9.6       14       37.9       6         768       744       13DM2Ebenz       6.1       10.3       16.1       45.8       8         A       765       750       1M4tBubenz       6.1       10.3       16.1       45.8       8         A       785       752       12DM3Ebenz       4.1       7.3       11.7       28.2       4         A       800       756       nC11       8.7       11.1       13.9       31.2       4         A       806       762       1245tertMbenz       5.4       6.8       8.6       12.3         A       806       766       1235tertMbenz       4.7       7.7       11.6		748	724	4MC10	4.2	6.9	10.4	15.3	32.1	57.9	0.01	0.68
A         756         730         14DM2Ebenz         4.1         6.1         8.7         17.4         2           A         758         732         13DM4Ebenz         4.5         6.2         8.3         18.5         2           A         762         736         3MC10         10.9         15.7         21.7         35.8         5           A         764         740         12DM4Ebenz+C1indane         3.1         5.3         8.5         8.2         7           768         744         13DM2Ebenz         6.2         9.6         14         37.9         6           780         750         1M4tBubenz         6.1         10.3         16.1         45.8         8           A         785         752         12DM3Ebenz         4.1         7.3         11.7         28.2         4           A         800         756         nC11         8.7         11.1         13.9         31.2         4           A         806         762         1245tertMbenz         5.4         6.8         8.6         12.3         4           A         810         766         1235tertMbenz         4.7         7.7         11.6	А	750	726	2MC10	6.5	9.5	13.3	52.7	68.9	88.2	0.02	0.15
A         758         732         13DM4Ebenz         4.5         6.2         8.3         18.5         2           A         762         736         3MC10         10.9         15.7         21.7         35.8         5           A         764         740         12DM4Ebenz+C1indane         3.1         5.3         8.5         8.2         7           768         744         13DM2Ebenz         6.2         9.6         14         37.9         66           780         750         1M4tBubenz         6.1         10.3         16.1         45.8         88         88           A         785         752         12DM3Ebenz         4.1         7.3         11.7         28.2         24           A         800         756         nC11         8.7         11.1         13.9         31.2         24           A         806         762         1245tertMbenz         5.4         6.8         8.6         12.3         24           A         810         766         1235tertMbenz         4.7         7.7         11.6         12.7         24           A         810         762         1235tertMbenz         5.7         7.5	А								26.3	37.9	0.12	0.42
A         762         736         3MC10         10.9         15.7         21.7         35.8         5           A         764         740         12DM4Ebenz+C1indane         3.1         5.3         8.5         8.2         7           768         744         13DM2Ebenz         6.2         9.6         14         37.9         6           780         750         1M4tBubenz         6.1         10.3         16.1         45.8         8           A         785         752         12DM3Ebenz         4.1         7.3         11.7         28.2         4           A         800         756         nC11         8.7         11.1         13.9         31.2         4           A         806         762         1245tertMbenz         5.4         6.8         8.6         12.3           A         810         766         1235tertMbenz         4.7         7.7         11.6         12.7         4           A         810         766         1235tertMbenz         4.7         7.7         11.6         12.7         4           B24         782         C11A         8.7         11.3         14.2         32.9         5	А								22.9	27.8	0.12	0.54
A         764         740         12DM4Ebenz+C1indane         3.1         5.3         8.5         8.2           768         744         13DM2Ebenz         6.2         9.6         14         37.9         6           780         750         1M4tBubenz         6.1         10.3         16.1         45.8         8           A         785         752         12DM3Ebenz         4.1         7.3         11.7         28.2         4           A         800         756         nC11         8.7         11.1         13.9         31.2         4           A         806         762         1245tertMbenz         5.4         6.8         8.6         12.3         4           A         810         766         1235tertMbenz         4.7         7.7         11.6         12.7         4           824         782         C11A         8.7         11.3         14.2         32.9         5           826         784         1E2Prbenz?         5         7.5         10.7         14.2         2           828         786         C11A         8.5         11.8         15.7         23.4         3	А								54.5	78.8	0.02	0.17
768         744         13DM2Ebenz         6.2         9.6         14         37.9         6           780         750         1M4tBubenz         6.1         10.3         16.1         45.8         8           A         785         752         12DM3Ebenz         4.1         7.3         11.7         28.2         4           A         800         756         nC11         8.7         11.1         13.9         31.2         4           A         806         762         1245tertMbenz         5.4         6.8         8.6         12.3         4           A         806         762         1245tertMbenz         5.4         6.8         3.6         12.7         4           A         810         766         1235tertMbenz         4.7         7.7         11.6         12.7         4           824         782         C11A         8.7         11.3         14.2         32.9         5           826         784         1E2Prbenz?         5         7.5         10.7         14.2         2           828         786         C11A         8.5         11.8         15.7         23.4         32	A								12.5	18.2	0.02	0.75
780         750         1M4tBubenz         6.1         10.3         16.1         45.8         8           A         785         752         12DM3Ebenz         4.1         7.3         11.7         28.2         4           A         800         756         nC11         8.7         11.1         13.9         31.2         4           A         806         762         1245tertMbenz         5.4         6.8         8.6         12.3         4           A         810         766         1235tertMbenz         4.7         7.7         11.6         12.7         4           824         782         C11A         8.7         11.3         14.2         32.9         5           826         784         1E2Prbenz?         5         7.5         10.7         14.2         2           828         786         C11A         8.5         11.8         15.7         23.4         3									68.9	113.3	0.27	0.75
A         785         752         12DM3Ebenz         4.1         7.3         11.7         28.2         4.4           A         800         756         nC11         8.7         11.1         13.9         31.2         4.4           A         806         762         1245tertMbenz         5.4         6.8         8.6         12.3         4.7           A         810         766         1235tertMbenz         4.7         7.7         11.6         12.7         4.7           A         810         766         1235tertMbenz         4.7         7.7         11.6         12.7         4.7           B24         782         C11A         8.7         11.3         14.2         32.9         5           B26         784         1E2Prbenz?         5         7.5         10.7         14.2         2<           B28         786         C11A         8.5         11.8         15.7         23.4         33.4												
A       800       756       nC11       8.7       11.1       13.9       31.2       4         A       806       762       1245tertMbenz       5.4       6.8       8.6       12.3         A       810       766       1235tertMbenz       4.7       7.7       11.6       12.7         824       782       C11A       8.7       11.3       14.2       32.9       5         826       784       1E2Prbenz?       5       7.5       10.7       14.2       2         828       786       C11A       8.5       11.8       15.7       23.4       3	A								83.5	137.7	0.03	0.11
A       806       762       1245tertMbenz       5.4       6.8       8.6       12.3         A       810       766       1235tertMbenz       4.7       7.7       11.6       12.7       7         824       782       C11A       8.7       11.3       14.2       32.9       5         826       784       1E2Prbenz?       5       7.5       10.7       14.2       2         828       786       C11A       8.5       11.8       15.7       23.4       3									45.3	68.2	0.09	0.2
A         810         766         1245tertMbenz         4.7         7.7         11.6         12.7           824         782         C11A         8.7         11.3         14.2         32.9         5           826         784         1E2Prbenz?         5         7.5         10.7         14.2         2           828         786         C11A         8.5         11.8         15.7         23.4         3									40.2	50.6	0.04	0.21
824         782         C11A         8.7         11.3         14.2         32.9         5           826         784         1E2Prbenz?         5         7.5         10.7         14.2         2           828         786         C11A         8.5         11.8         15.7         23.4         3									16.8	22.2	0.12	0.39
826         784         1E2Prbenz?         5         7.5         10.7         14.2         2           828         786         C11A         8.5         11.8         15.7         23.4         2	А								19.9	29.3	0.16	0.56
828 786 C11A 8.5 11.8 15.7 23.4 3									55.6	86.9	0.02	0.07
828 786 C11A 8.5 11.8 15.7 23.4 3		826	784	1E2Prbenz?	5	7.5	10.7	14.2	25.2	40.8	0.09	0.44
									35.1	50.3	0.02	0.1
830 788 C11A 8.8 12.3 16.7 35.7 4		830	788	C11A		12.3	16.7	35.7	49.9	67.5	0.02	0.1
									39.6	63	0.02	0.1

### 🚻 D 6623

TABLE A2.2 Continued

GC/MS	No. for RR	IHA No.	IHA/abbreviated Name	r <sub>min</sub>	r <sub>est</sub>	r <sub>max</sub>	$R_{min}$	R <sub>est</sub>	R <sub>max</sub>	C <sub>min</sub>	C <sub>max</sub>
А	834	792	1M3Bubenz	5.6	7.9	10.9	11.1	14.8	19.2	0.08	0.35
А	836	796	1234tetraMbenz+C11A	6.8	9.3	12.5	24.4	36.5	52.1	0.1	0.28
	840	800	t1M2(4MC5)cyC5	10.2	15.5	22.3	41	56.7	75.8	0.02	0.11
А	844	804	C11A	9.1	13.5	19	34	54.7	82.5	0.02	0.07
А	846	806	C11A	9.6	13.6	18.5	65.6	96.4	135.5	0.02	0.08
	854	812	1tBu35DMbenz	11.2	15.5	20.7	36.6	62.3	97.7	0.02	0.1
А	858	814	naphthalene	4.9	6.7	8.9	15.3	25.8	40.3	0.12	0.52
A	862	817	C11A	9.7	14.4	20.5	46.5	66.5	91.4	0.02	0.16
А	870	820	16DMINDANE	9	12.3	16.3	25.7	42.6	65.8	0.02	0.17
А	875	822	C11A	15.6	19.4	23.8	43.8	68.4	100.9	0.02	0.09
A	884	824	2ETHYL INDANE	5.8	9.8	15.4	18.4	29	42.9	0.03	0.19
Α	888	826	2ETHYL135TMBZ	7.9	12.8	19.5	39.4	59.9	86.6	0.01	0.07
Α	895	832	nC12	13.4	16.7	20.6	53.4	73.9	99.1	0.02	0.15
Α	915	842	24DMINDANE	10.3	16.3	24.2	27.2	40	56.2	0.02	0.05
	925	846	1tBu4Ebenz	7.7	13.1	20.7	60.2	101.8	159.2	0.04	0.16
Α	930	848	13DM INDANE	5.3	10.3	17.9	31.3	43	57.3	0.01	0.18
	940	858	HEXYLbenz	9.8	15.1	21.9	61.2	96	141.8	0.01	0.13
Α	942	870	2Mnaphthalene	6.4	8.9	12.1	17	21.6	27	0.04	0.64
А	947	879	1Mnaphthalene	7.5	11.6	16.9	25	29.8	35.2	0.02	0.27

<sup>A</sup>Represents the components that have been checked by GCMS by one of the participants on one of the samples that was used in the 1996 ASTM round robin

A2.3 Caution for the Summary of Oxygenates (Table A2.3)—The statistical data could be done on the oxygenates but there was not an equal number of all oxygenates in the Round Robin. MTBE was the largest contributor to the statistical results. The number of samples that contained each oxygenate is as follows:

Oxygenate Type	No. of Samples	Approximate Concentration Range
oxygenate type	No. of Oumpies	range
Ethanol	2	1 %, and 12 %
t-butanol	2	.20 %, and 1.0 %
MTBE	6	1,2,4,4, 8 and 16 %
ETBE	1	0.50 %
TAME	1	15.00 %

A2.4 Precision statement for the olefins and cycloparaffins is determined by taking the square root of the value determined in the summary multiply; by the coefficient (r  $_{\rm coef})$  for repeatability and the coefficiencent ( $R_{coef}$ ) for the reproducibility. R<sub>min</sub> R<sub>coef</sub> 0.384 Name rmin rmax R<sub>max</sub> 0.586  $\begin{array}{cc} C_{min} & C_{max} \\ 2 & 10 \end{array}$ r<sub>coet</sub> cycloparaf 0.0726 0.098 0.08 0.286 0.555 2 olefins 0.1555 0.18 0.21 0.382 1.012 25

A2.4.1 Precision for the aromatics does not depend on level and is stated below in wt. %.

Name aromatics			rmax 1.155					
Δ25	Tables A	$2 \Lambda_{-} \Delta$	2 11 pr	esent (	lata fro	m the	ovva	nate

A2.5 Tables A2.4-A2.11 present data from the oxygenate linearity study.

TABLE A2.3 Group	Summaries for the	Gasolines Run in the	e 1996 ASTM Interlaborator	y Cooperative Study
------------------	-------------------	----------------------	----------------------------	---------------------

Name	r <sub>min</sub>	r <sub>est</sub>	r <sub>max</sub>	R <sub>min</sub>	R <sub>est</sub>	R <sub>max</sub>	C <sub>min</sub>	C <sub>max</sub>
Paraffin	0.0562	0.0646	0.08	0.125	0.186	0.373	1	20
Isoparaffin	0.0209	0.024	0.03	0.047	0.065	0.102	20	65
C <sub>2</sub> Benzene	0.0334	0.0384	0.05	0.057	0.073	0.102	3	20
Oxygenates	0.0418	0.0491	0.06	0.104	0.141	0.221	3	20

## 🕼 D 6623

### TABLE A2.4 Oxygenates Relative Response Factors

Note 1—A	all RRF relative to	N-C7=1.000.	This also applies	to the coop	erative study.

	Laboratory No. 1	Laboratory No. 2	Laboratory No. 3	Laboratory No. 4	Laboratory No. 5	Laboratory No. 6	Laboratory No. 7	Average Range	Standard Deviation	% Standard Deviation
Methanol	2.921	2.957	2.903	2.795	3.085	3.391	2.923	2.996	.194	6.465
Ethanol	1.997	2.043	2.003	2.057	2.138	2.354	2.014	2.087	.127	6.1
t-butanol	1.274	1.282	1.329	1.305	1.297	1.429	1.2	1.302	.069	5.281
MTBE	1.508	1.523	1.552	1.791	1.508	1.658	1.498	1.577	.109	6.932
ETBE	1.352	1.349	1.406	1.543	1.369	1.509	1.319	1.407	.086	6.108
TAME	1.308	1.323	1.342	1.451	1.336	1.471	1.264	1.356	.076	5.593

### 

TABLE A2.5 IHA Method Oxygenates linearity Cooperative Study Laboratory 1

Spl(mass%)						Avg RF	RRF
MEOH	1.01	5.05	10.02	20.01	29.83		
	37792	201545	406795	816960	1208524		
	38002	200204	409233	820596	1225686		
avg	37897	200874.5	408014	818778	1217105		
RF	2.67E-05	2.51E-05	2.46E-05	2.44E-05	2.45E-05	2.51E-05	2.92067
Spl(mass%)	L					Avg RF	RRF
ETOH	1	5	10.1	20.15	30.18		
	56107	288820	604107	1214248	1807248		
	52935	285869	597366	1223531	1830666		
avg	54521	287344.5	600736.5	1218890	1818957		
RF	1.83E-05	1.74E-05	1.68E-05	1.65E-05	1.66E-05	1.71E-05	1.99716
Spl(mass%)						Avg RF	RRF
TBA	0.964	4.9692	9.9583	19.8768	29.7953		
	89751	4.9092	899170	1830312	29.1955		
	92269	441843	893544	1820174	2765568		
	91010	442552.5	896357	1825243	2753954		
avg RF	1.06E-05	1.12E-05	1.11E-05	1.09E-05	1.08E-05	1.09E-05	1.27364
ĸr	1.00E-05	1.12E-05	1.11E-05	1.092-00	1.002-05	1.09E-05	1.27304
0-1/0/)							205
Spl(mass%)						Avg RF	RRF
MTBE	0.9992	5.0362	9.9724	20.0248	30.0471		
	76166	391956	765248	1537935	2332931		
	77640	399654	761273	1535598	2332734		
avg	76903	395805	763260.5	1536767	2332833		
RF	1.3E-05	1.27E-05	1.31E-05	1.3E-05	1.29E-05	1.29E-05	1.50799
Spl(mass%)						Avg RF	RRF
ETBE	0.9851	4.9255	9.8707	19.6724	29.5727		
	86770	420851	852468	1689595	2515456		
	85993	420221	867050	1690395	2506966		
avg	86381.5	420536	859759	1689995	2511211		
RF	1.14E-05	1.17E-05	1.15E-05	1.16E-05	1.18E-05	1.16E-05	1.352309
							a
Spl(mass%)						Avg RF	RRF
TAME	0.9997	4.9788	9.8883	19.153	29.7144		
	90368	443934	876234	1740744	2576420		
	88502	444981	874999	1762466	2584069		
avg	89435	444457.5	875616.5	1751605	2580245		
RF	1.12E-05	1.12E-05	1.13E-05	1.09E-05	1.15E-05	1.12E-05	1.308241
Spl(mass%)						Avg RF	RRF
Nc7	8.475	8.44	8.4525	8.4525	8.695		
		951197			1006023		
	994302		991971	982424			
	997469	983612	990664	1002009	1006083		
avg	995885.5	967404.5	991317.5	992216.5	1006053		
RF	8.51E-06	8.72E-06	8.53E-06	8.52E-06	8.64E-06	8.58E-06	

# 働 D 6623

Spl(mass	%)					Avg RF	RRF
MEOH	1.01	5.05	10.02	20.01	29.83		
	44097	236256	478801	985095	1454605	i	1
	44051	237455	480020	992190	1465533		1
avg	44074	236855.5	479410.5	988642.5	1460069		
RF	2.29E-05	2.13E-05	2.09E-05	2.02E-05	2.04E-05	2.12E-05	2.95677
Spl(mass	%)					Avg RF	RRF
ETOH	1	5	10.1	20.15	30.18		
	63749	332568	698238	1430974	2178293		
	62784	332799	701430	1431363	2204197		
avg	63266.5	332683.5	699834	1431169	2191245		
RF	1.58E-05	1.5E-05	1.44E-05	1.41E-05	1.38E-05	1.46E-05	2.0433
Spl(mass	%)					Avg RF	RRF
ТВА	0.964	4.9692	9.9583	19.8768	29.7953		
	108001	526541	1055347	2147710	3316200	l	l
	110407	524386	1061356	2163089	3322481		
avg	109204	525463.5	1058352	2155400	3319341	1	
RF	8.83E-06	9.46E-06	9.41E-06	9.22E-06	8.98E-06	9.18E-06	1.282428
	0.002.00		0.472-00	0.222-00	0.002-00	0.102.00	1.202420
Spl(mass	%)					Avg RF	RRF
MTBE	0.9992	5.0362	9.9724	20.0248	30.0471	Avg / (i	
MIDE	90887	473216		1794640			
			910349		2777855		
	91715	476896	904173	1794196	2780266		
avg	91301	475056	907261	1794418	2779061	1.09E-05	4 502002
RF	1.09E-05	1.06E-05	1.1E-05	1.12E-05	1.08E-05	1.09E-05	1.523223
Calimana						Avg RF	RRF
Spl(mass						AVGRF	KKF
ETBE	0.9851	4.9255	9.8707	19.6724	29.5727		
	103792	516002	1020170	2007710	2980345		
<u> </u>	104863	518258	1035091	2007448	2983391		
avg	104327.5	517130	1027631	2007579	2981868		
RF	9.44E-06	9.52E-06	9.61E-06	9.8E-06	9.92E-06	9.66E-06	1.349418
0-1/					-	A D.E.	005
Spl(mass		4 0700	0.0000	40.450	00 7444	Avg RF	RRF
TAME	0.9997	4.9788	9.8883	19.153	29.7144		
	103829	523120	1050222	2077446	3083066		
	104085	517930	1057409	2115710	3084788		
avg	103957	520525	1053816	2096578	3083927		4 000000
RF	9.62E-06	9.56E-06	9.38E-06	9.14E-06	9.64E-06	9.47E-06	1.322771
Spl(mass?						Avg RF	RRF
Nc7	8.475	8.44	8.4525	8.4525	8.695		
	1198960	1190806	1178498	1177607	1195493		
	1198844	1190899	1178015	1176611	1212114		
avg	1198902	1190853	1178257	1177109	1203804		
RF	7.07E-06	7.09E-06	7.17E-06	7.18E-06	7.22E-06	7.15E-06	1

TABLE A2.6 IHA Method Oxygenates Linearity Cooperative Study Laboratory #2

### 🕪 D 6623

<u>.</u>	3E+06 4E+06	4E+06 4E+06	312404 4E+06	4E+06 5E+06	4E+06 4E+06		
Nc7	8.475	8.44	8.4525	8.4525	8.695		
Spl(mass%						Avg RF	RRF
RF	2.71E-06	2.66E-06	2.51E-06	2.57E-06	2.97E-06	2.68E-06	1.342326
avg	369103	1872214	3931766	7455064	10000189		
	364642	1876735	4016568	7511412	10394700		· · · · · · · · ·
	373564	1867693	3846963	7398715	9605677		
TAME	0.9997	4.9788	9.8883	19.153	29.7144		
Spl(mass%	) )					Avg RF	RRF
RF	2.66E-06	2.52E-06	2.69E-06	2.97E-06	3.21E-06	2.81E-06	1.405891
avg	369692.5	1953716	3674731	6612620	9206687	0.045.00	1 40500
	370528	1990928	3698002	6858897	9781590		
	368857	1916504	3651460	6366342	8631784		
ETBË	0.9851	4.9255	9.8707	19.6724	29.5727		
Spl(mass%		1 0055		40.000		Avg RF	RRF
0-1/						Aug 05	005
RF	2.78E-06	2.92E-06	3.2E-06	3.5E-06	3.12E-06	3.1E-06	1.5519
avg	359636	1727084	3112078	5724782	9621280		
	365624	1734192	3207775	6049396	9486117		
	353648	1719976	3016380	5400167	9756443		
MTBE	0.9992	5.0362	9.9724	20.0248	30.0471		
Spl(mass%	6)					Avg RF	RRF
	+					·	
RF	2.38E-06	2.68E-06	2.94E-06	2.69E-06	2.58E-06	2.66E-06	1.3285
avg	404489.5	1851016	3381805	7381692	11546868		
	409171	1908282	3579163	7370104	11664000		
	399808	1793750	3184446	7393280	11429736		
TBA	0.964	4.9692	9.9583	19.8768	29.7953		
Spl(mass%	6)				<u> </u>	Avg RF	RRF
	+				0 12 00		
RF	3.97E-06	4.39E-06	4.01E-06	3.91E-06	3.74E-06		2.00279
avg	25/010	1138029	2516376	5150154	8079282		
	245820 257618	1078429 1197628	2521533 2511218	5099484 5200823	7899031 8259533	ļ	
ЕТОН	1	5	10.1	20.15	30.18		
Spl(mass?	-					Avg RF	RRF
RF	6.38E-06	5.87E-06	5.72E-06	5.46E-06	5.6E-06	5.81E-06	2.90328
avg	158198	859765	1750617	3667970	5330892		
	164863	854798	1759435	3746174	5368227		
	151533	864732	1741799	3589766	5293556	i	
MEOH	1.01	5.05	10.02	20.01	29.83		

TABLE A2.7 IHA Method Oxygenates Linearity Cooperative Study Laboratory #3

# 働 D 6623

TABLE A2.8 IHA Method Oxygenate Linearity Cooperative Study Laboratory #4
---

Spl(mass%)						Avg RF	RRF
MEOH	1.01	5.05	10.02	20.01	29.83		
	658639	3389850	6670376	13542502	18749414		
	601443	3019715	6368637	13051539	17165160		
avg	630041	3204783	6519507	13297021	17957287		
RF	1.6E-06	1.58E-06	1.54E-06	1.5E-06	1.66E-06	1.58E-06	2.794957
Spl(mass%)				[		Avg RF	RRF
ETOH	1	5	10.1	20.15	30,18		
	826854	4450557	9154374	18060524			
	734856	4082467	8580584	17505672	28072314		
avg	780855	4266512	8867479	17783098	28069455		
RF	1.28E-06	1.17E-06	1.14E-06	1.13E-06	1.08E-06	1.16E-06	2.056683
Spl(mass%)						Avg RF	RRF
TBA	0.964	4.9692	9.9583	19.8768	29.7953		
	1578407	4266396	14460028	29135138	43225116	<u> </u>	
	1435170	6337881	13565261	27794630	42612348		
avg	1506789	5302139	14012645	28464884	42918732		
RF	6.4E-07	9.37E-07	7.11E-07	6.98E-07	6.94E-07	7.36E-07	1.305022
0							
Spl(mass%)						Avg RF	RRF
MTBE	0.9992	5.0362	9.9724	20.0248	30.0471		
	1252485	5941164	10848222	17786018	23089928		
	1255790	6142349	10162313	17011562	22404206		
avg	1254138	6041757	10505268	17398790	22747067		
RF	7.97E-07	8.34E-07	9.49E-07	1.15E-06	1.32E-06	1.01E-06	1.791283
Spl(mass%)						Avg RF	RRF
ETBE	0.9851	4.9255	9.8707	19.6724	29.5727		
	1310455	6926229	12417871	20398546	27031106		
	1306372	7052557	12595757	19329114	26122426		
avg	1308414	6989393	12506814	19863830	26576766		
RF	7.53E-07	7.05E-07	7.89E-07	9.9E-07	1.11E-06	8.7E-07	1.542526
Spl(mass%)						Avg RF	RRF
TAME	0.9997	4.9788	9.8883	19.153	29.7144		
	1400316			22152636			
<b></b>	1357511	6857019	13936737	22286660			
avg	1378914	6838537	13805207	22219648			
RF	7.25E-07	7.28E-07	7.16E-07	8.62E-07	1.06E-06	8.18E-07	1.450677
	-						
Spl(mass%)						Avg RF	RRF
Nc7	8.475	8.44	8.4525	8.4525	8.695		
	15260819	15252480	14899327	15397626	14345822		
	14816484	14876828	14956987	15670374	15233576		
avg	15038652	15064654	14928157	15534000	14789699		
RF	5.64E-07	5.6E-07	5.66E-07	5.44E-07	5.88E-07	5.64E-07	1

### 

TABLE A2.9 IHA Method Oxygenate Linearity Cooperative Study Laboratory #5

Spl(mass	%)					Avg RF	RRF
MEOH	1.01	5.05	10.02	20.01	29.83		
							İ
avg	130.85	729.625	1474.483	3103.843	4600.484		
RF	0.007719	0.006921	0.006796	0.006447	0.006484	0.006873	3.0849
Spi(mass	%)					Avg RF	RRF
ETOH	1	5	10.1	20.15	30.18		<u> </u>
avg	195.402	1054.59	2115.254	4301.374	6707.759	·	
RF	0.005118	0.004741	0.004775	0.004685	0.004499	0.004763	2.13801
	1						<u> </u>
Spl(mass <sup>4</sup>	%)					Avg RF	RRF
TBA	0.964	4.9692	9.9583	19.8768	29.7953		
						[	
avg	347.107	1725.706	3442.236	6695.103	10183.1		
RF	0.002777	0.00288	0.002893	0.002969	0.002926	0.002889	1.296638
-							
Spl(mass?	%)					Avg RF	RRF
MTBE	0.9992	5.0362	9.9724	20.0248	30.0471		
		0.0002	0.0724				
avg	290.368	1518.529	3008.79	6043.303	8800.898		
RF	0.003441	0.003316	0.003314	0.003314	0.003414	0.00336	1.508054
Spl(mass?	<u>(</u> )					Avg RF	RRF
ETBE	0.9851	4.9255	9.8707	19.6724	29.5727		
	0.0001	1.0200	0.0701	10.01 24	20.0127		
avg	308.613	1630.908	3253.559	6580.098	9806.89		
RF	0.003192	0.00302	0.003034	0.00299	0.003016	0.00305	1.369041
				0.00200	0.0000.0		1.00004
Spl(mass%	<u> </u>					Avg RF	RRF
TAME	0.9997	4.9788	9.8883	19.153	29.7144		
	0.0007	4.5700	3.0000		23.7 144		
	<u> </u>						
avg	322.928	1631.466	3351.751	6693.316	10161.7		
RF	0.003096	0.003052	0.00295	0.002862	0.002924	0.002977	1.336026
				0.002002			
Spl(mass%	6					Avg RF	RRF
Nc7	8.475	8.44	8.4525	8.4525	8.695		
	0.415		0.4525	0.4525	0.095		
avg	3915.73	3733.39	3714.828	3835.85	3889.013		
avy RF	0.002164	0.002261	0.002275	0.002204	0.002236	0.002228	
	0.002104	0.002201	0.002270	0.002204	0.002230	0.004420	
	1						

## 側 D 6623

Spl(mass						Avg RF	RRF
MEOH	1.01	5.05	10.02	20.01	29.83	3	
						1	
avg	128.825	795.291	1607.186	3383.189	5800.591		
RF	0.00784	0.00635	0.006234	0.005915	0.005143	0.006296	3.39058
						<u> </u>	
Spl(mass	%)					Avg RF	RRF
ETOH	1	5	10.1	20.15	30.18		
avg	212.988	1149.503	2305.626	4688.498	7300.836		
RF	0.004695	0.00435	0.004381	0.004298	0.004134	0.004371	2.354003
Spl(mass	%)					Avg RF	RRF
TBA	0.964	4.9692	9.9583	19.8768	29.7953		
avg	378.347	1881.019	3752.037	7297.662	11045.72		
RF	0.002548	0.002642	0.002654	0.002724	0.002697		1.428645
		0.002012		0.002.24	0.002001	0.002000	1.420040
Spl(mass?	<u> </u>					Avg RF	RRF
MTBE	0.9992	5.0362	9.9724	20.0248	30.0471		
MIDE	0.9992	5.0302	3.3124	20.0240	30.0471		
avg	316.501	1655.196	3279.581	6587.2	9660.288		
	0.003157	0.003043	0.003041	0.00304	0.00311		1.657594
	0.003137	0.003043	0.003041	0.00304	0.00311	0.003070	1.007.094
Spl(mass?	<u> </u>					Avg RF	RRF
ETBE	0.9851	4.9255	9.8707	19.6724	00 5707	AVYINE	
	0.9001	4.9200	9.0707	19.0724	29.5727		
					·· <del>·</del> ····		
	336.388	4777.60	2546 270	7470 007	40000 54		
avg RF		1777.69	3546.379	7172.307	10609.51		4 500 470
	0.002928	0.002771	0.002783	0.002743	0.002787	0.002803	1.509178
<u></u>							
Spl(mass%	·					Avg RF	RRF
TAME	0.9997	4.9788	9.8883	19.153	29.7144		
		4					
avg	351.991	1778.298	3653.409	7295.715	11076.25		
RF	0.00284	0.0028	0.002707	0.002625	0.002683	0.002731	1.47059
Spl(mass%						Avg RF	RRF
Nc7	8.475	8.44	8.4525	8.4525	8.695		
avg	4698.033	4477.402	4454.942	4601.379	4665.706		
RF	0.001804	0.001885	0.001897	0.001837	0.001864	0.001857	1

TABLE A2.10 IHA Method Oxygenate Linearity Cooperative Study Laboratory #6

### 🕪 D 6623

Spl(mass%)						Avg RF	RRF
MEOH	1.01	5.05	10.02	20.01	29.83		
	35419	207968	408281	807253	1208115		
	36040	195967	408281	874729	1301947		
avg	35729.5	201967.5	408281	840991	1255031	1	
RF	2.83E-05	2.5E-05	2.45E-05	2.38E-05	2.38E-05		2.92250
Spl(mass%)						Avg RF	RRF
ETOH	1	5	10.1	20.15	30.18	<u> </u>	
	45510	292874	642031	1234541	1824287		
	50885	281463	594198	1259869	2005196		
21/0	48197.5	287168.5	618114.5	1233003	1914742		
avg RF	2.07E-05	1.74E-05	1.63E-05	1.62E-05	1.58E-05	1.73E-05	2.01439
	2.07 2-03	1.746-00	1.03E-05	1.022-05	1.302-03	1.732-00	2.01408
Spl(mass%)						Avg RF	RRF
TBA	0.964	4.9692	9.9583	19.8768	29.7953		
	93315	475528	979360	2031219	2865032		
	102421	476914	888766	1840517	2928378		
avg	97868	476221	934063	1935868	2896705		
RF	9.85E-06	1.04E-05	1.07E-05	1.03E-05	1.03E-05	1.03E-05	1.20045
Spl(mass%)						Avg RF	RRF
MTBE	0.9992	5.0362	9.9724	20.0248	30.0471		
	75952	405208	705631	1548681	2380261		
	77415	417553	757750	1580147	2408423		
avg	76683.5	411380.5	731690.5	1564414	2394342		<b></b> ,,.,.
RF	1.3E-05	1.22E-05	1.36E-05	1.28E-05	1.25E-05	1.29E-05	1.49769
Spl(mass%)						Avg RF	RRF
ETBE	0.9851	4.9255	9.8707	19.6724	29.5727		
	83107	436772	890514	1713524	2609194		
	85993	442601	917344	1720724	2604325		
avg	84550	439686.5	903929	1717124	2606760		
RF	1.17E-05	1.12E-05	1.09E-05	1.15E-05	1.13E-05	1.13E-05	1.3187
Spl(mass%)				·		Avg RF	RRF
TAME	0.9997	4.9788	9.8883	19.153	29.7144		
	89539	455171	900734	1836776	2713677		
	90145	461944	915196	1883508	2658665		
avg	89842	458557.5	907965	1860142	2686171		
RF	1.11E-05	1.09E-05	1.09E-05	1.03E-05	1.11E-05	1.08E-05	1.26419
Spl(mass%)	20%	5%	1%	10%	30%	Avg RF	RRF
Nc7	8.475	8.44	8.4525	8.4525	8.695		
	1034198	1392371	989383	983168	1077830		
	889948	935398	1051329	1067382	1010624		
avg	962073	1163885	1020356	1025275	1044227		
RF	8.81E-06	7.25E-06	8.28E-06	8.24E-06	8.33E-06	8.18E-06	

TABLE A2.11 IHA Method Oxygenate Linearity Cooperative Study Laboratory #7

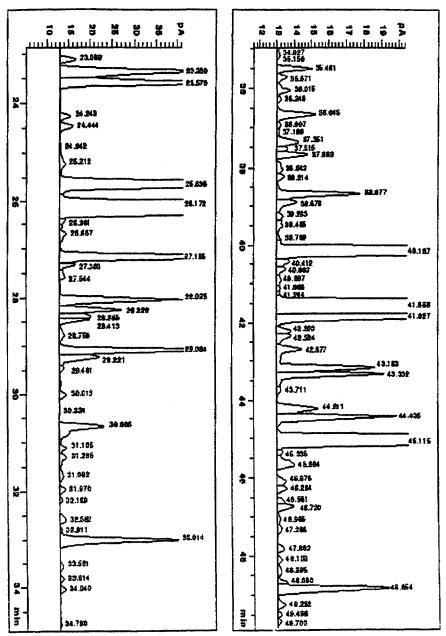
### A3. MANDATORY INFORMATION FOR PROCEDURE C

A3.1 Table A3.1 presents the retention time, response factor hydrocarbon type and carbon number for each component for Procedure C, Method 1. Table A3.2 presents identical data for Procedure C, Method 2.

A3.2 Fig. A3.1 and Fig. A3.2 present reference chromatograms for Procedure C, Methods 1 and 2.


100 11 1 P 10 20 20 A بىلىسىلىسلىسلىسىلى 0 12.785 12.984 13.979 4.145 4.455 13.457 13.561 4.456 A.841 A.998 4.745 8 \* ⇒\$.178 4.977 14.221 - 5.447 14.518 14.772 14.821 14.821 15.445 = 5.261 6.050 ø .is, 189 = 6.51 3 6.422 - \$492 15.080 - 5.599 15.838 - 6.704 -15.145 . • 6.6K3 1.000 518.842 -15.439 1.985 P 7.987 16.007 517.84 17.323 7.9% 8.122 8.199 . 17.818 512.782 517.815 CE.48? 1.524 2 2.812 18.157 - 8.764 ø 9.845 -----19.154 -19.060 > 1.865 518.574 >19.6 (E,655 >15.940 >20.049 ö 20 15.525 15,485 -210.514 20.471 > 16.834 18.545 11.185 11.199 11.356 **1** ->20.865 21.303 11.485 1.485 11.622 **21.611** > 2.11 # N9 75 12 12.668 10.225 22 493 en ko min **≫1252€** 22.701

FIG. A3.1 Reference Chromatogram (a and b) Method 1



御 D 6623

FIG. A3.1 Reference Chromatogram (c and d) Method 1 (continued)



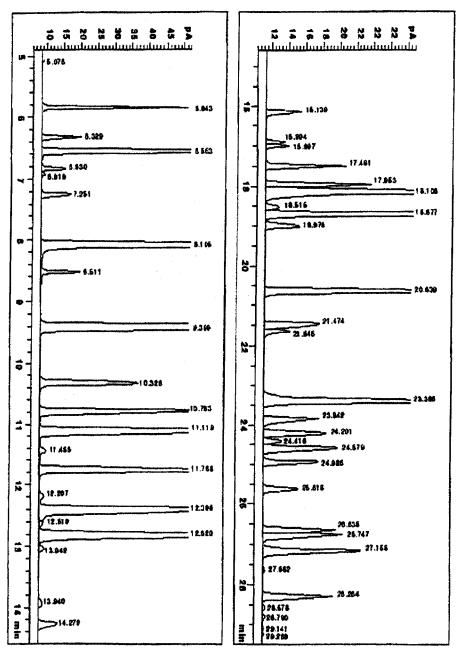
(III) D 6623

FIG. A3.1 Reference Chromatogram (e and f) Method 1 (continued)

pA 12 L Ь <u>\_\_\_\_101.638</u> 85 101.867 102 198.202 102.549 \$7.519 \$7.649 192.64 103.161 88 153.6B2 153.813 6.307 86.523 86.523 99.149 98.391 82.607 10-101.000 BL 41 184.795 104.865 105.028 89.543 90.113 20.402 90.718 90 125.400 108 105.853 Das.100 106.171 91.487 P1.193 106.895 82 107.178 <u>\$2.153</u> 107.44 Sec. 780 9 53.199 ŧ. 198.270 5 63.500 68.813 5106.4M **8**4 N.227 101.09 94.520 95.007 95.015 95.309 95.445 95.540 186.368 109 525 10-109.864 110.378 0110.545 38 996.276 110.823 5111.175 5111.454 H1554 S111.811 \$7.057 P.41 112 88 96.598 112.484 112.455 112.455 112.571 \$ 99.230 113.502 016.49E 114.113 114.113 114.214 114.565 114.778 114.555 114 180 168.220 100.511 100.769 100.907 im Fat in in

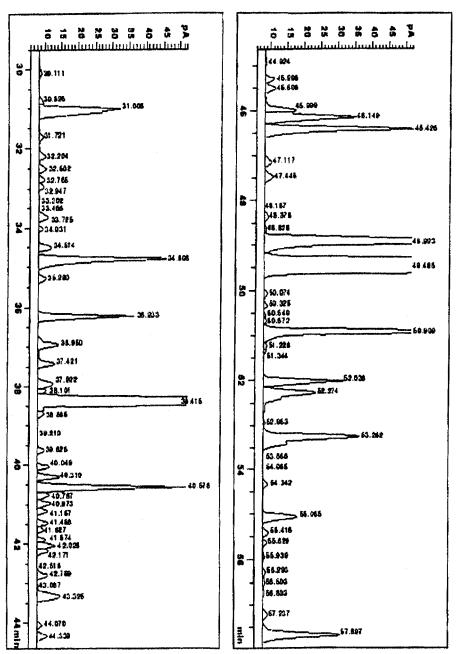
FIG. A3.1 Reference Chromatogram (g and h) Method 1 (continued)

(III) D 6623



🕼 D 6623

FIG. A3.2 Reference Chromatogram (a and b) Method 2



(III) D 6623


FIG. A3.2 Reference Chromatogram (c and d) Method 2 (continued)

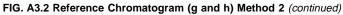
₹ # 5 # 6 # 6 # 5 # 5 abactantantantantantantantan 8 71.994 72.200 72.471 5 68.516 58.500 58.510 58.516 72.875 73.846 75.877 68.592 40 3 - 74.234 \$ 50.278 74.714 75.185 69.815 51.058 61.310 75.466 à 76.188. 278.409 ) 61,541 61.778 34 577.045 bein. 62.418 52.586 5 77.584 8 63.016 78.145 78.51 2 30.508 55.787 78.162 a 64 098 64.331 = 79.422 5. 50 143 85.024 60.415 61.006 65.397 = 11.309 \$5.775 11.277 岩 8-5 62.154 65.458 12.633 288.693 82.755 558.970 2 13.249 \$3.595 \$3.721 \$ \$7.417 4 S SLAN 5 84.525 85.069 95.371 85.640 > 44.076 2 59.847 **⇒ \$5.42**0 -\* 66. 546 \$-5 65.667 D 70.117 \$7.456 70.616 a 87.707 0 70.643 66.020 90 -90 -D 71.046 SH.346 경험 min - 66.768 71.580

🚯 D 6623

FIG. A3.2 Reference Chromatogram (e and f) Method 2 (continued)

🕪 D 6623





### 働 D 6623

### TABLE A3.1 Retention Time, Response Factor, Hydrocarbon Type and Carbon Number for Each Component for Procedure C-1

NOTE 1-Legend for Hydrocarbon types: NP-normal paraffins; IP-iso paraffins; NA-naphthenes; OL-olefins; AR-aromatics; Ox-oxygenates.

Compounds	Retention Time, min.	Response Factor	Hydrocarbon Type	Carbon No.
Propane	4.14	1.125	IP	3
sobutane <sup>A</sup>	4.47	1.112	IP	4
Vethanol <sup>A</sup>	4.47	2.850	OX	1
sobutene+1-butene	4.66	1.075	OL	4
			NP	
V-butane	4.74	1.112		4
Trans-2-butene	4.84	1.075	OL	4
C₄-diolefin	4.88	1.045	OL	4
CIS-2-butene	5.00	1.075	OL	4
Ethanol	5.17	2.300	OX	2
B-Methyl-1-butene	5.45	1.075	OL	5
-	5.76		IP	5
sopentane		1.105		
-pentene	6.05	1.075	OL	5
2-methyl-1-butene	6.20	1.075	OL	5
V-pentane	6.31	1.105	NP	5
soprene	6.43	1.045	OL	5
Frans-2-pentene	6.49	1.075	OL	5
•				
ertiobutyl alcohol	6.60	1.490	OX	5
CIS-2-pentene	6.70	1.075	OL	5
-methyl-2-butene	6.84	1.075	OL	5
,trans-3-pentadiene	6.91	1.045	OL	5
,CIS-3-pentadiene	7.28	1.045	OL	5
•				
2,2-dimethylbutane	7.36	1.100	IP	6
-cyclopentene	7.99	1.075	OL	5
-methyl-1-pentene	8.12	1.075	OL	6
B-methyl-1-pentene	8.19	1.075	OL	6
Cyclopentane <sup>A</sup>	8.46	1.075	NA	5
MTBE <sup>A</sup>	8.46	1.520	OX	5
2,3-dimethylbutane	8.52	1.100	IP	6
-methyl-cis-2-pentene	8.61	1.075	OL	6
2-methylpentane	8.70	1.100	IP	6
-methyl-trans-2-pentene	9.04	1.075	OL	6
B-methylpentane	9.41	1.100	IP	6
2-methyl-1-pentene	9.66	1.075	OL	6
-hexene	9.70	1.075	OL	6
2-ethyl-1-butene	10.32	1.075	OL	6
V-hexane	10.40	1.110	NP	6
Trans-3-hexene	10.51	1.075	OL	6
CIS-3-hexene	10.59	1.075	OL	6
rans-2-hexene	10.69	1.075	OL	6
2-methyl-2-pentene	10.84	1.075	OL	6
-methyl-1-cyclopentene	10.99	1.075	OL	6
-methyl-trans-2-pentene	11.06	1.075	OL	6
-methyl-1-cyclopentene	11.19	1.075	OL	6
CIS-2-hexene	11.31	1.075	OL	6
C <sub>e</sub> -olefin	11.46	1.075	OL	6
TBE	11.62	1.520	OX	6
-methyl-CIS-2-pentene	11.74	1.075	OL	6
		1.099	IP	7
,2-dimethylpentane	12.06			
-methylcyclopentane	12.23	1.075	NA	6
,4-dimethylpentane	12.53	1.099	IP	7
e-olefin	12.78	1.075	OL	6
,2,3-trimethylbutane	13.93	1.099	IP	7
				6
Ce-olefin	13.08	1.075	OL	
7-olefin	13.45	1.075	OL	7
C <sub>7</sub> -olefin	13.56	1.075	OL	7
- 	13.84	1.075	OL	7
	13.93	1.075	OL	7
enzene <sup>A</sup>	14.08	1.000	AR	6
-methyl-1-cyclopentene <sup>A</sup>	14.08	1.075	OL	6
	14.23	1.075	OL	7
	14.36	1.075	OL	7
,3-dimethylpentane	14.61	1.099	IP	7
C <sub>7</sub> -olefin	14.77	1.075	OL	7
cyclohexane	14.93	1.075	NA	6
	15.13	1.075	OL	7
-olefin	15.24	1.075	OL	7
C7-olefin	15.44	1.075	OL	7
-olefin	15.68	1.075	OL	7
-methylhexane	15.84	1.099	IP	7
2,3-dimethylpentane	15.99	1.099	IP	7

## 🕼 D 6623

TABLE A3.1 Continued

	TABLE AJ.I COMUNDED			
Compounds	Retention Time, min.	Response Factor	Hydrocarbon Type	Carbon No.
Cyclohexene	16.44	1.075	OL	6
-methylhexane	16.70	1.099	IP OP	7 7
C <sub>7</sub> -olefin	17.04	1.075	NA	7
CIS-1,3-dimethylcyclopentane	17.32	1.075		
rans-1,3-dimethylcyclopentane	17.61	1.075	NA	7
-ethylpentane	17.76	1.099	IP	7
rans-1,2-dimethylcyclopentane	17.92	1.075	NA	7
,2,4-trimethylpentane	18.16	1.096	IP	8
olefin	18.16	1.075	OL	7
	18.74	1.075	OL	7
<sub>7</sub> -olefin	19.13	1.075	OL	7
-heptane	19.36	1.099	NP	7
7-olefin	19.57	1.075	OL	7
7-olefin	19.69	1.075	OL	7
	19.90	1.075	OL	7
z-olefin	20.08	1.075	OL	7
7-olefin	20.47	1.075	OL	7
<sub>7</sub> -olefin	20.87	1.075	OL	7
<sub>7</sub> -olefin	21.30	1.075	OL	7
7-olefin	21.53	1.075	OL	7
-methylcyclohexane	21.61	1.075	NA	7
IS-1,2-dimethylcyclopentane	21.61	1.075	NA	7
,1,3-trimethylcyclopentane	22.02	1.075	NA	8
,2-dimethylhexane	22.02	1.096	IP	8
ia-olefin	22.49	1.075	ÖL	8
a-olefin	22.70	1.075	OL	8
-ethylcyclopentane	23.09	1.075	NA	7
.2.3-trimethylpentane	23.33	1.096	IP	8
,5-dimethylhexane	23.33	1.096	IP	8
,4-dimethylhexane	23.53	1.096	IP	8
trans2,CIS4-trimethylcyclopentane	23.37	1.075	NA	8
	24.24 24.44		IP	8
3-dimethylhexane		1.096		
Re-olefin	24.94	1.075	OL	8
trans2,CIS3-trimethylcyclopentane	25.21	1.075	NA	8
,3,4-trimethylpentane	25.64	1.096	IP	8
,3,3-trimethylpentane <sup>A</sup>	26.17	1.096	IP	8
oluene <sup>A</sup>	26.17	1.008	AR	7
<sub>8</sub> -olefin	26.38	1.075	OL	8
C <sub>8</sub> -olefin	26.67	1.075	OL	8
C <sub>8</sub> -olefin	26.79	1.075	OL	8
,3-dimethylhexane	27.16	1.096	IP	8
-methyl-3-ethylpentane	27.30	1.096	IP	8
S <sub>8</sub> -olefin	27.54	1.075	OL	8
-methylheptane	28.02	1.096	IP	8
methylheptane	28.23	1.096	IP	8
,4-dimethylhexane	28.36	1.096	IP	8
,CIS2,trans4-trimethylcyclopentane	28.41	1.075	NA	8
$C_{a}$ -olefin	28.76	1.075	OL	8
-methylheptane	29.08	1.096	IP	8
-ethylhexane	29.22	1.096	IP	8
CIS-3-dimethylcyclohexane	29.46	1.075	NA	8
trans-4-dimethylcyclohexane	29.46	1.075	NA	8
CIS2,trans3-trimethylcyclonexane	29.40	1.075	NA	8
	29.46	1.075	OL	8
<sub>8</sub> -olefin 1 dimethyleveleboyano				
1-dimethylcyclohexane	30.01	1.075	NA	8
<sub>8</sub> -olefin	30.24	1.075	OL	8
2,5-trimethylhexane	30.67	1.093	IP	8
ME-T3-ethylcyclopentane	30.81	1.075	NA	8
<sub>8</sub> -olefin	30.81	1.075	OL	8
methyl-CIS-3-ethylcyclopentane	31.11	1.075	NA	8
<sub>3</sub> -olefin	31.11	1.075	OL	8
methyl-trans-2-ethylcyclopentane	31.29	1.075	NA	8
<sub>3</sub> -olefin	31.29	1.075	OL	8
methyl-1-ethylcyclopentane	31.43	1.075	NA	8
<sub>8</sub> -olefin	31.43	1.075	OL	8
trans-2-dimethylcyclopentane	31.68	1.075	OL	7
<sub>a</sub> -olefin	31.97	1.075	OL	8
8-olefin	32.17	1.075	OL	8
8-olefin	32.58	1.075	OL	8
0	32.81	1.075	OL	8
C <sub>8</sub> -olefin				
	33.01 33.01	1.075	NA NP	8

TABLE A3.1 Continued

	TABLE AS.I Continueu			
	Retention	Response	Hydrocarbon	Carbon
Compounds	Time, min.	Factor	Туре	No.
C <sub>8</sub> -olefin	33.81	1.075	OL	8
2,2,4-trimethylhexane	34.04	1.093	IP	
C <sub>8</sub> -olefin	34.76	1.075	OL	8
C <sub>8</sub> -olefin	34.93	1.075	OL	8
	35.15	1.075	OL IP	8
,3,5-trimethylhexane	35.46	1.093	IP	9 9
,2-dimethylheptane ,CIS-2-dimethylcyclohexane	35.67 36.02	1.093 1.075	NA	8
	36.25	1.075	OL	9
,4-dimethylheptane	36.65	1.093	IP	9
,4-dimethylheptane	36.91	1.093	IP	9
S <sub>9</sub> -olefin	37.17	1.075	ÖL	9
ethylcyclohexane	37.35	1.075	NA	8
c <sub>a</sub> -olefin	37.52	1.075	OL	9
,6-dimethylheptane	37.66	1.093	IP	8
e-naphthene	37.93	1.075	NA	9
g-naphthene	38.05	1.075	NA	9
e-naphthene	38.21	1.075	NA	9
,5-dimethylheptane	38.68	1.093	IP	9
S <sub>8</sub> -olefin	38.87	1.075	OL	8
-olefin	39.05	1.075	OL	8
8-olefin	39.23	1.075	OL	8
s-olefin	39.46	1.075	OL	8
e-olefin	39.80	1.075	OL	8
thylbenzene	40.19	1.018	AR	8
<sub>8</sub> -olefin	40.41	1.075	OL	8
eg-naphthene	40.60	1.075	NA	9
c <sub>9</sub> -naphthene	40.89	1.075	NA	9
C <sub>8</sub> -olefin	41.09	1.075	OL	8
<sub>8</sub> -olefin	41.24	1.075	OL	8
letaxylene	41.69	1.018	AR	8
araxylene	41.83	1.018	AR	8
C <sub>9</sub> -naphthene	42.20	1.075	NA	9
,4-dimethylheptane	42.32	1.093	IP IP	9 9
-ethylheptane	42.68	1.093		
	42.91	1.075 1.093	OL IP	8
-methyloctane -methyloctane	43.16 43.33	1.093	IP	9 9
$S_9$ -naphthene	43.53	1.095	NA	9
S <sub>9</sub> -naphthene	43.31	1.075	NA	9
-ethylheptane	44.21	1.093	IP	9
-methyloctane	44.43	1.093	IP	9
Drthoxylene	45.12	1.018	AR	8
S <sub>a</sub> -naphthene	45.33	1.075	NA	9
g-naphthene	45.66	1.075	NA	9
2 <sub>9</sub> -naphthene	46.08	1.075	NA	9
on the second se	46.26	1.086	IP	10
2 <sub>10</sub> -isoparaffin	46.58	1.086	IP	10
isoparaffin	46.72	1.086	IP	10
io-isoparaffin	46.98	1.086	IP	10
C <sub>10</sub> -isoparaffin	47.29	1.086	IP	10
g-naphthene	47.80	1.075	NA	9
9-naphthene	48.10	1.075	NA	9
9-naphthene	48.40	1.075	NA	9
e <sub>9</sub> -naphthene	48.68	1.075	NA	9
-nonane	48.85	1.093	NP	9
9-olefin	49.25	1.075	OL	9
9-olefin	49.50	1.075	OL	9
<sub>9</sub> -olefin	49.70	1.075	OL	9
opropylbenzene	50.34	1.025	AR	9
9-olefin	50.59	1.075	OL	9
9-naphthene	50.81	1.025	NA	9
9-olefin	51.01	1.075	OL	9
g-olefin	51.24	1.075	OL IP	9
r <sub>10</sub> -isoparaffin	51.59	1.086		10
c <sub>10</sub> -isoparaffin	51.93	1.086	IP IP	10 10
c <sub>10</sub> -isoparaffin	52.18 52.62	1.086	IP NA	9
S <sub>9</sub> -naphthene S <sub>10</sub> -isoparaffin	52.62 52.85	1.075 1.086	IP	9 10
	52.85 53.08	1.086	IP IP	10
C <sub>10</sub> -isoparaffin	53.08	1.086	IP NA	10
C <sub>10</sub> -naphthene	53.78	1.025	IP	9
2,7-dimethyloctane				

TABLE A3.1 Continued

		J.I Continued	1		
		Retention	Response	Hydrocarbon	Carbon
Compounds		Time, min.	Factor	Туре	No.
2,6-dimethyloctane		54.51	1.086	IP	9
3,3-dimethyloctane		54.80	1.086	IP	9
<i>N</i> -propylbenzene		55.07	1.025	AR	9
3,6-dimethyloctane		55.34	1.086	IP	9
C <sub>10</sub> -isoparaffin		55.41	1.086	IP	10
C <sub>10</sub> -isoparaffin		55.66	1.086	IP	10
1-methyl,3-ethylbenzene		56.40	1.025	AR	9
1-methyl,4-ethylbenzene		56.68	1.025	AR	9
C <sub>10</sub> -isoparaffin		57.30	1.086	IP	10
1,3,5-trimethylbenzene		57.61	1.025	AR	9
4-ethyloctane		57.94	1.086	IP	10
C <sub>10</sub> -isoparaffin		58.20	1.086	IP	10
C <sub>10</sub> -isoparaffin		58.28	1.086	IP IP	10
5-methylnonane		58.64 59.03	1.086 1.025	AR	10 9
1-methyl,2-ethylbenzene 4-methylnonane		59.03	1.086	IP	9 10
2-methylnonane		59.34	1.086	IP	10
$C_{10}$ -naphthene		59.56	1.075	NA	10
3-ethyloctane		59.84	1.086	IP	10
$C_{10}$ -isoparaffin		60.19	1.086	IP	10
3-methylnonane		60.41	1.086	IP	10
$C_{10}$ -naphthene		60.61	1.075	NA	10
$C_{10}$ -naphthene		61.06	1.075	NA	10
1,2,4-trimethylbenzene		61.55	1.025	AR	9
$C_{11}$ -isoparaffin	from	62.00	1.086	IP	11
	to	64.10	1.000	"	
C <sub>10</sub> -aromatic		64.29	1.025	AR	10
C <sub>10</sub> -aromatic		64.64	1.025	AR	10
<i>N</i> -decane		64.86	1.086	NP	10
C <sub>11</sub> -isoparaffin		65.22	1.086	IP	11
1,2,3-trimethylbenzene		65.63	1.025	AR	9
1-methy,4-isopropylbenzene		66.08	1.025	AR	10
1-methyl,3-isopropylbenzene		66.47	1.025	AR	10
C <sub>11</sub> -isoparaffin		66.95	1.086	IP	11
Indan		67.24	1.025	AR	9
C <sub>11</sub> -isoparaffin		67.53	1.086	IP	11
C <sub>11</sub> -isoparaffin		67.74	1.086	IP	11
1-methyl,2-isopropylbenzene		68.13	1.025	AR	10
2,6-dimethylnonane		68.43	1.025	IP	10
C <sub>11</sub> -isoparaffin		68.65	1.086	IP	11
C <sub>11</sub> -isoparaffin		69.19	1.086	IP	11
C <sub>11</sub> -isoparaffin		69.98	1.086	IP	11
1,3-diethylbenzene		70.16	1.030	AR	10
1-methyl,3N-propylbenzene		70.58	1.030	AR	10
C <sub>10</sub> -aromatic		70.76	1.025	AR	10
1-methyl,4 <i>N</i> -propylbenzene		71.13	1.030	AR	10 10
C <sub>10</sub> -aromatic 1,3-dimethyl,5-ethylbenzene		71.43 71.64	1.025 1.030	AR AR	10
1,4-diethylbenzene		71.89	1.030	AR	10
C <sub>12</sub> -isoparaffine		72.36	1.086	IP	12
1-methyl,2 <i>N</i> -propylbenzene		72.84	1.030	AR	10
$C_{12}$ -isoparaffin		73.18	1.086	IP	12
$C_{12}$ -isoparaffin		73.71	1.086	IP	12
$C_{12}$ -isoparaffin		73.99	1.086	 IP	12
1,4-dimethyl,2-ethylbenzene		74.44	1.030	AR	10
1,3-dimethyl,4-ethylbenzene		74.69	1.030	AR	10
C <sub>12</sub> -isoparaffin		75.13	1.086	IP	12
1-methylindan		75.35	1.030	AR	10
1,2-dimethyl,4-ethylbenzene		75.61	1.030	AR	10
1,3-dimethyl-2-ethylbenzene		76.08	1.030	AR	10
C <sub>11</sub> -isoparaffin		76.45	1.086	IP	11
C <sub>12</sub> -isoparaffin	from	76.64	1.086	IP	12
	to	78.20			
1,2-dimethyl-3-ethylbenzene		78.51	1.030	AR	10
C <sub>10</sub> -naphthene		78.73	1.075	NA	10
C <sub>12</sub> -isoparaffin		78.92	1.086	IP	12
C <sub>12</sub> -isoparaffin		79.32	1.086	IP	12
C <sub>12</sub> -isoparaffin		79.62	1.086	IP	12
N-undecane		80.17	1.086	NP	11
1,2,4,5-tetramethylbenzene		80.39	1.030	AR	10
1,2,3,5-tetramethylbenzene		80.89	1.030	AR	10
C <sub>12</sub> -isoparaffin	,	81.28	1.086	IP	12
C <sub>11</sub> -naphthene	from	81.53	1.075	NA	11

TABLE A3.1 Continued

		Retention	Response	Hydrocarbon	Carbon
Compounds		Time, min.	Factor	Туре	No.
	to	83.00			
5-methylindan		83.21	1.030	AR	10
C <sub>11</sub> -aromatic		83.45	1.030	AR	11
C <sub>11</sub> -aromatic		83.90	1.033	AR	11
C <sub>11</sub> -aromatic		84.26	1.033	AR	11
4-methylindan		84.60	1.030	AR	10
C <sub>11</sub> -aromatic		84.83	1.033	AR	11
C <sub>11</sub> -aromatic		85.07	1.033	AR	11
1,2,3,4-tetramethylbenzene		85.28	1.030	AR	10
C <sub>11</sub> -aromatic	from	85.64	1.033	AR	11
	to	87.70			
C <sub>12</sub> -isoparaffin		87.86	1.086	IP	12
C <sub>12</sub> -isoparaffin		88.09	1.086	IP	12
Naphthalene		88.33	1.030	AR	10
C <sub>12</sub> -isoparafin		88.52	1.086	IP	12
C <sub>12</sub> -isoparafin		88.92	1.086	IP	12
C <sub>11</sub> -aromatic		89.15	1.033	AR	11
C <sub>12</sub> -isoparafin		89.39	1.086	IP	12
C <sub>12</sub> -isoparafin		89.61	1.086	IP	12
C <sub>11</sub> -aromatic		89.94	1.033	AR	11
C <sub>12</sub> -isoparaffin		90.12	1.086	IP	12
C <sub>11</sub> -aromatic	from	90.40	1.033	AR	11
	to	93.30			
<i>N</i> -dodecane		93.50	1.086	NP	12
C <sub>13</sub> -isoparaffin		93.81	1.033	IP	13
C <sub>11</sub> -aromatic	from	94.23	1.033	AR	11
	to	98.06			
C <sub>11</sub> +-aromatic	from	98.30	1.033	AR	11+
	to	99.30			
C <sub>13</sub> -isoparaffin	from	99.46	1.033	AR	11+
	to	101.30			
2-methylnaphthalene		101.54	1.033	AR	11
C <sub>11</sub> +-aromatic	from	101.70	1.033	AR	11+
	to	103.00			
1-methylnaphthalene		103.15	1.033	AR	11
Hydrocarbon C <sub>12</sub> +	>	103.20	1.035		

<sup>A</sup>Co-eluted compounds.

## 

### TABLE A3.2 Method C2, Retention Time, Response Factor, Hydrocarbon Type and Carbon Number for Each Component

Compounds	Retention Time, min.	Response Factor	Hydrocarbon Type	Carbon No.
Propane	5.08	1.125	IP	3
sobutane	5.84	1.112	IP	4
lethanol	6.06	2.850	OX	1
sobutene+1-butene	6.33	1.075	OL	4
			NP	
-butane	6.55	1.112		4
rans-2-butene	6.83	1.075	OL	4
C <sub>4</sub> -diolefin	6.92	1.045	OL	4
IS-2-butene	7.25	1.075	OL	4
thanol	8.10	2.300	OX	2
-methyl-1-butene	8.51	1.075	OL	5
opentane	9.40	1.105	IP	5
-pentene	10.33	1.075	OL	5
-methyl-1-butene	10.78	1.075	OL	5
	11.12	1.105	NP	5
I-pentane				
soprene	11.45	1.045	OL	5
ans-2-pentene	11.77	1.075	OL	5
2 <sub>5</sub> -diene	12.20	1.045	OL	5
			OL	
CIS-2-pentene <sup>A</sup>	12.40	1.075		5
ertiobutylalcohol <sup>A</sup>	12.40	1.490	OX	5
-methyl-2-butene	12.82	1.075	OL	5
,trans-3-pentadiene	13.04	1.075	OL	5
			OL	5
,CIS-3-pentadiene	13.94	1.075		
2,2-dimethylbutane	14.28	1.100	IP	6
-cyclopentene	16.14	1.075	OL	5
-methyl-1-pentene	16.90	1.075	OL	6
-methyl-1-pentene	17.00	1.075	OL	6
Cyclopentane	17.49	1.075	NA	5
2,3-dimethylbutane	17.95	1.100	IP	6
ЛТВЕ	18.11	1.520	OX	5
-methyl-CIS-2-pentene	18.52	1.075	OL	6
P-methylpentane	18.68	1.100	IP	6
-methyl-trans-2-pentene	18.98	1.075	OL	6
B-methylpentane	20.64	1.100	IP	6
	21.47		OL	6
2-methyl-1-pentene		1.075		
-hexene	21.64	1.075	OL	6
2-ethyl-1-butene	23.30	1.075	OL	6
V-hexane	23.39	1.110	NP	6
rans-3-hexene	23.84	1.075	OL	6
CIS-3-hexene	23.84	1.075	OL	6
rans-2-hexene	24.20	1.075	OL	6
-methyl-1-cyclopentene	24.42	1.075	OL	6
-methyl-2-pentene	24.58	1.075	OL	6
-methyl-trans-2-pentene	24.92	1.075	OL	6
-methyl-1-cyclopentene	24.92	1.075	OL	6
CIS-2-hexene	25.62	1.075	OL	6
2 <sub>6</sub> -olefin	25.93	1.075	OL	6
-methyl-CIS-2-pentene	26.64	1.075	OL	6
TBE	26.75	1.520	OX	6
,2-dimethylpentane	27.15	1.099	IP	6
-methylcyclopentane	27.15	1.075	NA	6
C <sub>e</sub> -olefin	27.66	1.075	OL	6
,4-dimethylpentane	28.28	1.099	IP	7
C <sub>6</sub> -olefin	28.28	1.075	OL	6
C <sub>6</sub> -olefin	28.58	1.075	OL	6
,2,3-trimethylbutane	28.79	1.099	IP	7
e-olefin	29.14	1.075	OL	6
	29.27	1.075	OL	7
	30.11	1.075	OL	7
<sub>7</sub> -olefin	30.82	1.075	OL	7
enzene <sup>A</sup>	31.01	1.000	AR	6
-methyl-1-cyclopentene <sup>A</sup>	31.01	1.075	OL	6
7-olefin	31.72	1.075	OL	7
,3-dimethylpentane	32.20	1.075	IP	7
yclohexane	32.50	1.075	NA	6
•	32.76			7
7-olefin		1.075	OL	
<sub>7</sub> -olefin	32.95	1.075	OL	7
, <sub>7</sub> -olefin	33.30	1.075	OL	7
	33.46	1.075	OL	7
	33.72	1.075	OL	7
-olefin	34.03	1.075	OL	7
2 <sub>7</sub> -olefin	34.51	1.075	OL	7
-methylhexane				
-memyinexane	34.81	1.099	IP	7
2,3-dimethylpentane	34.81	1.099	IP	7

## 🕼 D 6623

TABLE A3.2 Continued

Compounds	Retention	Response Factor	Hydrocarbon	Carbon No.
Compounds	Time, min. 34.81	1.075	Туре NA	7
Cyclohexene	34.01	1.075	OL	7
B-methylhexane	36.23	1.075	IP	7
	36.25	1.075	OL	7
CIS-1,3-dimethylcyclopentane	36.95	1.075	NA	7
	37.42	1.075	NA	7
Trans-1,3-dimethylcyclopentane	37.42	1.075	IP	7
B-ethylpentane				7
Trans-1,2-dimethylcyclopentane	38.10	1.075	NA IP	8
2,2,4-trimethylpentane	38.42	1.096		
	38.58	1.075	OL	7
C <sub>7</sub> -naphthene	38.68	1.075	NA	7
C <sub>7</sub> -olefin	39.21	1.075	OL	7
C <sub>7</sub> -olefin	39.63	1.075	OL	7
C <sub>7</sub> -olefin	40.05	1.075	OL	7
C <sub>7</sub> -olefin	40.31	1.075	OL	7
V-heptane	40.58	1.099	NP	7
C <sub>7</sub> -olefin	40.77	1.075	OL	7
C <sub>7</sub> -olefin	40.97	1.075	OL	7
C <sub>7</sub> -olefin	41.17	1.075	OL	7
, C <sub>7</sub> -olefin	41.46	1.075	OL	7
C <sub>7</sub> -olefin	41.63	1.075	OL	7
C <sub>7</sub> -olefin	41.87	1.075	OL	7
C <sub>7</sub> -olefin	42.03	1.075	OL	7
C <sub>7</sub> -olefin	42.17	1.075	OL	7
C <sub>7</sub> -olefin	42.62	1.075	OL	7
C <sub>7</sub> -olefin	42.02	1.075	OL	7
Z <sub>7</sub> -olefin	42.79 43.09	1.075	OL	7
1				
-methylcyclohexane	43.32	1.075	NA	7
CIS-1,2-dimethylcyclopentane	43.32	1.075	NA	7
,1,3-trimethylcyclopentane	44.07	1.075	NA	8
2,2-dimethylhexane	44.34	1.096	IP	8
C <sub>8</sub> -olefin	44.92	1.075	OL	8
C <sub>8</sub> -olefin	45.30	1.075	OL	8
-ethylcyclopentane	45.51	1.075	NA	7
2,2,3-trimetylpentane	46.00	1.096	IP	8
2,5-dimethylhexane	46.15	1.096	IP	8
2,4-dimethylhexane	46.43	1.096	IP	8
,trans2,CIS4-trimethylcyclopentane	47.12	1.075	NA	8
3,3-dimethylhexane	47.44	1.096	IP	8
C <sub>a</sub> -olefin	47.64	1.075	OL	8
$C_8$ -olefin	48.19	1.075	OL	8
,trans2,CIS3-trimethylcyclopentane	48.38	1.075	NA	8
$R_{\rm s}$ -olefin	48.63	1.075	OL	8
2,3,4-trimetylpentane	48.92	1.096	IP	8
2,3,3-trimetylpentane <sup>A</sup>	40.52	1.096	IP	8
oluene <sup>A</sup>	49.50	1.098	AR	o 7
	50.07	1.075	OL	8
C <sub>8</sub> -olefin	50.32	1.075	OL	8
C <sub>8</sub> -olefin	50.54	1.075	OL	8
	50.67	1.075	OL	8
2,3-dimethylhexane	50.91	1.096	IP	8
-methyl-3-ethylpentane	51.23	1.096	IP	8
C <sub>8</sub> -naphthene	51.34	1.075	NA	8
e-methylheptane	52.04	1.096	IP	8
-methylheptane	52.27	1.096	IP	8
,4-dimethylhexane	52.34	1.096	IP	8
S <sub>8</sub> -olefin	52.60	1.075	OL	8
Ca-olefin	52.95	1.075	OL	8
B-methylheptane	53.26	1.096	IP	8
,CIS-3-dimethylcyclohexane	53.40	1.075	NA	8
,trans-4-dimethylcyclohexane	53.40	1.075	NA	8
,CIS2,trans3-trimethylcyclopentane	53.40	1.075	NA	8
$C_{R}$ -olefin	53.87	1.075	OL	8
	54.08	1.075	OL	8
C <sub>8</sub> -olefin				
C <sub>8</sub> -olefin	54.34	1.075	OL	8
C <sub>8</sub> -olefin	54.73	1.075	OL	8
2,2,5-trimethylhexane	55.06	1.093	IP	9
-me-T3-ethylcyclopentane	55.42	1.075	NA	8
C <sub>8</sub> -olefin	55.42	1.075	OL	8
-methyl-CIS-3-ethylcyclopentane	55.63	1.075	NA	8
N	55.63	1.075	OL	8
C <sub>8</sub> -olefin	88.88			
-methyl-trans-2-ethylcyclopentane	55.84	1.075	NA	8

## 🕼 D 6623

TABLE A3.2 Continued

	Retention	Response	Hydrocarbon	Carbon
Compounds	Time, min.	Factor	Туре	No.
-methyl-1-ethylcyclopentane	55.94	1.075	NA	8
C <sub>8</sub> -olefin	55.94	1.075	OL	8
,trans-2-dimethylcyclopentane	56.29	1.075	NA	8
C <sub>8</sub> -olefin	56.50	1.075	OL	8
C <sub>8</sub> -olefin	56.80	1.075	OL	8
C <sub>8</sub> -olefin	57.24	1.075	OL	8 8
C <sub>8</sub> -naphthene √-octane	57.70 57.70	1.075 1.096	NA NP	8 8
	58.32	1.090	OL	8
	58.50	1.075	OL	8
	58.66	1.075	OL	8
,2,4-trimethylhexane	58.82	1.093	IP	9
Ca-olefin	59.59	1.075	OL	8
,3,5-trimethylhexane	60.28	1.093	IP	9
a-olefin	60.40	1.075	OL	8
,2-dimethylheptane	60.89	1.093	IP	9
C <sub>8</sub> -olefin	61.07	1.075	OL	8
,CIS-2-dimethylcyclohexane	61.31	1.075	NA	8
,4-dimethylheptane	61.54	1.093	IP	9
S <sub>8</sub> -olefin	60.40	1.075	OL	8
ethylcyclohexane	62.17	1.075	NA	8
C <sub>9</sub> -naphthene	62.42	1.075	NA	9
,6-dimethylheptane	62.59	1.093	IP	9
C <sub>9</sub> -naphthene	63.02	1.075	NA	9
,5-dimethylheptane	63.60	1.093	IP	9
e <sub>8</sub> -olefin	63.79	1.075	IP	9
e-olefin	64.10	1.075	OL	8
2 <sub>8</sub> -olefin	64.33	1.075	OL	8
thylbenzene	65.02	1.018	OL	8
eg-naphthene	65.40	1.075	AR	8
<sub>8</sub> -olefin	65.77	1.075	OL	8
letaxylene	66.46	1.018	AR	8
Paraxylene	66.60	1.018	AR	8
C <sub>9</sub> -naphthene	66.97	1.075	NA	9
,4-dimethylheptane	67.08	1.093	IP	9
-ethylheptane	67.42	1.093	IP IP	9
-methyloctane	67.89 68.04	1.093	IP	9 9
-methyloctane	68.78	1.093 1.075	IP	9
S₀-isoparaffin ethylheptane	68.97	1.093	IP	9
-methyloctane	68.97	1.093	IP	9
Drthoxylene	69.65	1.018	AR	8
C <sub>a</sub> -naphthene	70.12	1.075	NA	9
S <sub>9</sub> -naphthene	70.12	1.075	NA	9
	70.68	1.086	IP	10
	71.05	1.086	IP	10
$S_{10}$ -isoparaffin	71.58	1.086	IP	10
S <sub>9</sub> -olefin	71.99	1.075	OL	9
g-olefin	72.23	1.075	OL	9
g-naphthene	72.47	1.075	NA	9
g-naphthene	72.88	1.075	NA	9
-nonane	72.88	1.093	NP	9
9-naphthene	73.29	1.075	NA	9
9-olefin	73.68	1.075	OL	9
opropylbenzene	74.23	1.025	AR	9
10-isoparaffin	74.71	1.025	IP	10
<sub>10</sub> -isoparaffin	75.19	1.086	IP	10
10-isoparaffin	75.46	1.086	IP	10
10-isoparaffin	76.20	1.086	IP	10
10-isoparaffin	76.41	1.086	IP	10
7-dimethyloctane	77.05	1.086	IP	10
6-dimethyloctane	77.56	1.086	IP	10
-propylbenzene	78.15	1.025	AR	9
10-isoparaffin	78.51	1.086	IP	10
-methyl,3-ethylbenzene	79.18	1.025	AR	9
-methyl,4-ethylbenzene	79.42	1.025	AR	9
,3,5-trimethylbenzene	80.14	1.025	AR	9
C <sub>10</sub> -isoparaffin	80.81	1.086	IP	10
C <sub>10</sub> -isoparaffin	81.04	1.086	IP AB	10
	81.31	1.025	AR	9
-methyl,2-ethylbenzene 9 <sub>10</sub> -isoparaffin 9 <sub>10</sub> -isoparaffin	81.78 82.15	1.086 1.086	IP IP	10 10

## 働 D 6623

TABLE A3.2 Continued

Compounds		Retention	Response	Hydrocarbon	Carbon
Compounds		Time, min.	Factor	Туре	No.
c <sub>10</sub> -isoparaffin		82.76	1.086	IP	10
,2,4-trimethylbenzene		83.25	1.025	AR	9
C10-naphthene		83.60	1.086	NA	10
an-isoparaffin		83.72	1.086	IP	10
C <sub>10</sub> -aromatic		84.82	1.025	AR	10
aromatic		85.05	1.025	AR	10
2 <sub>10</sub> -aromatic		85.37	1.025	AR	10
l-decane		85.54	1.086	NP	10
2 <sub>10</sub> -aromatic		85.87	1.025	AR	10
,2,3-trimethylbenzene		86.42	1.025	AR	9
-methyl,4-isopropylbenzene		86.59	1.025	AR	10
					10
-methyl,3-isopropylbenzene		86.97	1.025	AR	
11-isoparaffin		87.45	1.025	IP	10
ndan		87.71	1.025	AR	9
c <sub>11</sub> -isoparaffin		88.02	1.025	IP	10
-methyl,2-isopropylbenzene		88.40	1.025	AR	10
11-isoparaffin		88.77	1.025	IP	10
,3-diethylbenzene		89.68	1.030	AR	10
-methyl,3N-propylbenzene		89.99	1.030	AR	10
-methyl,4 <i>N</i> -propylbenzene		90.43	1.030	AR	10
,3-dimethyl,5-ethylbenzene		90.74	1.030	AR	10
		91.02	1.030	AR	10
		91.71	1.030	AR	10
-methyl,2N-propylbenzene					
12-isoparaffin		92.21	1.086	IP	12
12-isoparaffin		92.51	1.086	IP	12
4-dimethyl,2-ethylbenzene		92.83	1.030	AR	10
3-dimethyl,4-ethylbenzene		93.02	1.030	AR	10
12-isoparaffin		93.45	1.086	IP	12
methylindan		93.68	1.030	AR	10
,2-dimethyl,4-ethylbenzene		93.68	1.030	AR	10
		94.15	1.086	IP	12
		94.35	1.086	 IP	12
3-dimethyl-2-ethylbenzene		94.53		AR	10
			1.030		
		95.09	1.086	IP	11
12-isoparaffin		95.53	1.086	IP	12
,2-dimethyl-3-ethylbenzene		95.85	1.030	AR	10
c <sub>10</sub> -naphthene		96.17	1.075	NA	10
12-isoparaffin		96.41	1.086	IP	12
-undecane		96.59	1.086	NP	11
12-isoparaffin		96.80	1.086	IP	12
2,4,5-tetramethylbenzene		97.15	1.030	AR	10
2,3,5-tetramethylbenzene		97.51	1.030	AR	10
					10
11-naphthene		98.11	1.075	NA	
11-isoparaffin		98.53	1.025	IP	10
methylindan		99.27	1.030	AR	10
11-aromatic		99.75	1.033	AR	11
11-aromatic		100.05	1.033	AR	11
methylindan		100.32	1.030	AR	10
11-aromatic		100.57	1.033	AR	11
2,3,4-tetramethylbenzene		100.77	1.030	AR	10
	from	101.25	1.033	AR	11
11	to	103.20			
anhthalana	10		1 020	AR	10
aphthalene		103.30	1.030		
12-isoparaffin		103.85	1.086	IP	12
11-aromatic	from	104.10	1.030	AR	11
	to	107.50			
-dodecane		107.81	1.086	NP	12
11+-aromatic	from	107.90	1.033	AR	11+
	to	114.00			
-methylnaphthalene		114.09	1.033	AR	11
-methylnaphthalene		115.54	1.033	AR	11
		110.04	1.000	7.41	

<sup>A</sup>Co-eluted compounds.

### **APPENDIXES**

### (Nonmandatory Information)

### **X1. COMPARISON TABLES**

X1.1 The following tables (see Tables X1.1-X1.6) show comparisons between Procedures A and B and other test methods for several compound types. Multidimensional PIONA is included since it tends to give reasonable peak compound type groupings for total olefins, total paraffins and total naphthenes. The differences for benzene and toluene among the indicated test methods are well within the reproducibilities of the test methods. The sample numbers refer to the interlaboratory cooperative study samples. It should be noted that the interlaboratory cooperative study samples included only spark ignition fuels and different results may be obtained with pure blending components.

TABLE X1.1 Comparison of Benzene Results Between Procedure A and B, and Test Method D 5580

	Benzene (wt %)						
Sample	Test Method D 5580	Procedure A	Procedure B				
2	1.52	1.58	1.61				
6	1.05	1.12	1.12				
8	1.10	1.15	1.16				
10	1.13	1.19	1.18				
13	0.14	0.17	0.16				
14	0.62	0.69	0.70				
Average	0.93	0.98	0.99				

### TABLE X1.2 Comparison of Toluene Results Between Procedure A and B, and Test Method D 5580

	Toluene (wt %)					
Sample	Test Method D 5580	Procedure A	Procedure B			
2	4.3	4.5	4.6			
6	2.1	2.0	1.9			
8	10.1	10.3	11.4			
10	5.0	5.2	6.1			
13	3.3	3.3	2.9			
14	4.4	4.7	5.3			
Average	4.9	5.0	5.4			

TABLE X1.3 Comparison of Total Aromatic Results Between Procedure A and B, Test Method D 5580, and PIONA Method

	Total Aromatics (wt %)					
Sample	Test Method D 5580	PIONAA	Procedure A	Procedure B		
2	30.3	28.2	30.2	32.6		
6	18.9	18.7	18.3	20.0		
8	49.1	49.0	47.6	51.0		
10	23.9	24.5	23.1	25.4		
13	19.7	19.8	19.3	22.4		
14	23.8	24.6	24.2	27.5		
Average	27.6	27.5	27.1	29.8		
4						

<sup>A</sup> Multidimentional PIONA

### TABLE X1.4 Comparison of Total Olefin Results Between Procedure A and B, and PIONA Method

	Total Olefins (wt %)					
Sample	PIONA <sup>A</sup>	Procedure A	Procedure B			
2	7.1	4.5	4.4			
6	9.8	8.7	9.4			
8	6.6	6.1	6.2			
10	15.1	12.9	13.7			
13	11.1	10.6	11.1			
14	24.6	19.5	22.2			
Average	12.4	10.9	11.2			

<sup>A</sup> Multidimentional PIONA

### TABLE X1.5 Comparison of Total Oxygenate Results Between Procedure A and B, and PIONA Method

	Total Oxygenates (wt %)					
Sample	PIONA <sup>A</sup>	Procedure A	Procedure B			
2 <sup><i>B</i></sup>	15.3	15.1	16.1			
6 <sup><i>B</i></sup>	7.0	7.8	8.1			
8 <sup><i>B</i></sup>	4.2	4.3	4.5			
10 <sup>C</sup>	>8	10.5	10.0			
13 <sup><i>B</i></sup>	20.5	20.2	19.9			
14 <sup><i>B</i></sup>	2.8	2.9	3.2			
Average	N/A	10.1	10.3			

<sup>A</sup> Multidimentional PIONA

<sup>B</sup> Major oxygenate=Ethanol

🖤 D 6623

	Total Paraffins (wt %)			Total Naphthenes (wt %)		
Sample	PIONAA	Procedure A	Procedure B	PIONA <sup>A</sup>	Procedure A	Procedure B
8	35.6	38.0	35.0	2.2	2.7	2.8
10	41.1	45.5	42.3	5.6	6.5	6.7
13	42.6	46.0	43.0	1.3	2.1	3.5
14	34.1	41.3	37.9	5.9	9.3	7.6
Average	38.4	42.7	39.6	3.8	5.2	5.2

<sup>A</sup> Multidimentional PIONA

#### **X2. BIBLIOGRAPHY**

X2.1 The following publications in DHA analyses may be useful as background and are recommended to the user of these test procedures.

Johansen, N.G. and Ettre, L.S., "Retention Index Values of Hydrocarbons on Open Tubular Columns Coated with Methyl Silicone Liquid Phases," Chromatographia, Vol. 5, No. 10, October 1982.

Johansen, N.G., Ettre, L.S., and Miller, R.L. "Quantitative Analysis of Hydrocarbons by Structural Group Type in Gasolines and Distillates. Part 1," *Journal of Chromatography*, 256(1983), pp. 393-417.

Kopp, V.R., Bones, C.J., Doerr, D.G., Ho, S.P., and Schubert, A.J. "Heavy Hydrocarbon/Volatility Study: Fuel Blending and Analysis for the Auto/Oil Air Quality Improvement Research Program", SAE Paper No. 930143, March 1993.

Schubert, A.J. and Johansen, N.J. "Cooperative Study to Evaluate a Standard Test Method for the Speciation of Gasolines by Capillary Gas Chromatography", SAE Paper No. 930144, March 1993.

Di Sanzo, F. P. and Giarrocco, V. G., "Analysis of Pressurized Gasoline-Range Liquid Hydrocarbon Samples by Capillary Column and PIONA Analyzer Gas Chromatography," *Journal of Chromatographic Science*, Vol 26, June 1988, pp 258-266.

Durand, J. P., Beboluene, J. J. and Ducrozet, A., "Detailed Characterization of Petroleum Products with Capillary GC Analyzers," Analusis, 23 (1995), pp 481-483.

The American Society for Testing and Materials takes no position respecting the validity of any patent rights asserted in connection with any item mentioned in this standard. Users of this standard are expressly advised that determination of the validity of any such patent rights, and the risk of infringement of such rights, are entirely their own responsibility.

This standard is subject to revision at any time by the responsible technical committee and must be reviewed every five years and if not revised, either reapproved or withdrawn. Your comments are invited either for revision of this standard or for additional standards and should be addressed to ASTM Headquarters. Your comments will receive careful consideration at a meeting of the responsible technical committee, which you may attend. If you feel that your comments have not received a fair hearing you should make your views known to the ASTM Committee on Standards, at the address shown below.

This standard is copyrighted by ASTM, 100 Barr Harbor Drive, PO Box C700, West Conshohocken, PA 19428-2959, United States. Individual reprints (single or multiple copies) of this standard may be obtained by contacting ASTM at the above address or at 610-832-9585 (phone), 610-832-9555 (fax), or service@astm.org (e-mail); or through the ASTM website (www.astm.org).