

### Standard Test Method for Determination of Individual Components in Spark Ignition Engine Fuels by 100 Meter Capillary High Resolution Gas Chromatography<sup>1</sup>

This standard is issued under the fixed designation D 6729; the number immediately following the designation indicates the year of original adoption or, in the case of revision, the year of last revision. A number in parentheses indicates the year of last reapproval. A superscript epsilon ( $\epsilon$ ) indicates an editorial change since the last revision or reapproval.

### 1. Scope

1.1 This test method covers the determination of individual hydrocarbon components of spark-ignition engine fuels and their mixtures containing oxygenate blends (MTBE, ETBE, ethanol, and so forth) with boiling ranges up to 225°C. Other light liquid hydrocarbon mixtures typically encountered in petroleum refining operations, such as blending stocks (naph-thas, reformates, alkylates, and so forth) may also be analyzed; however, statistical data was obtained only with blended spark-ignition engine fuels.

1.2 Based on the cooperative study results, individual component concentrations and precision are determined in the range of 0.01 to approximately 30 mass %. The procedure may be applicable to higher and lower concentrations for the individual components; however, the user must verify the accuracy if the procedure is used for components with concentrations outside the specified ranges.

1.3 The test method also determines methanol, ethanol, t-butanol, methyl t-butyl ether (MTBE), ethyl t-butyl ether (ETBE), t-amyl methyl ether (TAME) in spark ignition engine fuels in the concentration range of 1 to 30 mass %. However, the cooperative study data provided sufficient statistical data for MTBE only.

1.4 Although a majority of the individual hydrocarbons present are determined, some co-elution of compounds is encountered. If this test method is utilized to estimate bulk hydrocarbon group-type composition (PONA) the user of such data should be cautioned that some error will be encountered due to co-elution and a lack of identification of all components present. Samples containing significant amounts of olefinic or naphthenic (for example, virgin naphthas), or both, constituents above *n*-octane may reflect significant errors in PONA type groupings. Based on the gasoline samples in the interlaboratory cooperative study, this procedure is applicable to samples containing less than 25 mass % of olefins. However, some interfering coelution with the olefins above  $C_7$  is possible, particularly if blending components or their higher

<sup>1</sup> This test method is under the jurisdiction of ASTM Committee D02 on Petroleum Products and Lubricantsand is the direct responsibility of Subcommittee D02.04 on Hydrocarbon Analysis.

boiling cuts such as those derived from fluid catalytic cracking (FCC) are analyzed, and the total olefin content may not be accurate.

1.4.1 Total olefins in the samples may be obtained or confirmed, or both, if necessary, by Test Method D 1319 (volume %) or other test methods, such as those based on multidimensional PONA type of instruments.

1.5 If water is or is suspected of being present, its concentration may be determined, if desired, by the use of Test Method D 1744, or equivalent. Other compounds containing oxygen, sulfur, nitrogen, and so forth, may also be present, and may co-elute with the hydrocarbons. If determination of these specific compounds is required, it is recommended that test methods for these specific materials be used, such as Test Methods D 4815 and D 5599 for oxygenates, and D 5623 for sulfur compounds, or equivalent.

1.6 Annex A1 of this test method compares results of the test procedure with other test methods for selected components, including olefins, and several group types for several interlaboratory cooperative study samples. Although benzene, toluene, and several oxygenates are determined, when doubtful as to the analytical results of these components, confirmatory analyses can be obtained by using specific test methods.

1.7 The values stated in SI units are to be regarded as the standard. The values given in parentheses are provided for information purposes only.

1.8 This standard does not purport to address all of the safety concerns, if any, associated with its use. It is the responsibility of the user of this standard to establish appropriate safety and health practices and determine the applicability of regulatory limitations prior to use.

### 2. Referenced Documents

2.1 ASTM Standards:

- D 1319 Test Method for Hydrocarbon Types in Liquid Petroleum Products by Fluorescent Indicator Adsorption<sup>2</sup>
- D 1744 Test Method for Determination of Water in Liquid Petroleum Products by Karl Fisher Reagent<sup>3</sup>

D 4815 Test Method for Determination of MTBE, ETBE,

Copyright © ASTM International, 100 Barr Harbor Drive, PO Box C700, West Conshohocken, PA 19428-2959, United States.

Current edition approved Nov. 10, 2001. Published January 2002.

<sup>&</sup>lt;sup>2</sup> Annual Book of ASTM Standards, Vol 05.01.

<sup>&</sup>lt;sup>3</sup> Discontinued; see 1999 Annual Book of ASTM Standards, Vol 05.01.

TAME, DIPE, *t*-Amyl Alcohol and  $C_1$  to  $C_4$  Alcohols in Gasoline by Gas Chromatography<sup>4</sup>

- D 5599 Test Method for Determination of Oxygenates in Gasoline by Gas Chromatography and Oxygen Selective Flame Ionization Detection<sup>4</sup>
- D 5623 Test Method for Sulfur Compounds in Light Petroleum Liquids by Gas Chromatography and Sulfur Selective Detection<sup>4</sup>
- $E\ 355\ Practice\ for\ Gas\ Chromatography\ Terms\ and\ Relationships^5$

### 3. Terminology

3.1 *Definitions*—This test method makes reference to many common gas chromatographic procedures, terms, and relationships. Detailed definitions can be found in Practice E 355.

### 4. Summary of Test Method

4.1 Representative samples of the petroleum liquid are introduced into a gas chromatograph equipped with an open tubular (capillary) column coated with the specified stationary phase. Helium carrier gas transports the vaporized sample through the column, in which it is partitioned into individual components which are sensed with a flame ionization detector as they elute from the end of the column. The detector signal is recorded digitally by way of an integrator or integrating computer. Each eluting component is identified by comparing its retention time to that established by analyzing reference standards or samples under identical conditions. The concentration of each component in mass % is determined by normalization of the peak areas after correction of selected components with detector response factors. The unknown components are reported individually and as a summary total.

#### 5. Significance and Use

5.1 Knowledge of the specified individual component composition (speciation) of gasoline fuels and blending stocks is useful for refinery quality control and product specification. Process control and product specification compliance for many individual hydrocarbons may be determined through the use of this test method.

### 6. Apparatus

6.1 Gas Chromatograph, a gas chromatograph equipped with cryogenic column oven cooling and capable of producing repeatable oven ramps from  $0^{\circ}$  to at least 300°C is required. The following features are useful during the sample analysis phase: electronic flow readout, electronic sample split-ratio readout, and electronic pneumatic control of flow. Though their use is not required, careful review of this test method will demonstrate the usefulness of a gas chromatograph equipped with these features. These features will replace the need to carry out the manual calculations that must be performed as listed in 8.1 and 8.2.

6.2 *Inlet*—a capillary split/splitless inlet system operated in the split mode is recommended. It must be operated in its linear range. Refer to 8.4 to determine the proper split ratio.

6.2.1 *Carrier Gas Pneumatic Control*—Constant carrier gas pressure control was used by all cooperative study participants. This may be either direct pressure to the inlet (injector) or by using a total flow/back pressure system.

6.2.2 *Pneumatic Operation of the Chromatograph*—The use of constant pressure was the mode of operating the gas chromatography used by the participants in the interlaboratory cooperative study. Other carrier gas control methods such as constant flow (pressure programming) may be used, but this may change the chromatography elution pattern unless the temperature programming profile is also adjusted to compensate for the flow differences.

6.2.3 *Temperature Control*—The injector operated in the split mode shall be heated by a separate heating zone and heated to temperatures of 200 to 275°C.

6.3 *Column*, a fused silica capillary column, 100 m in length by 0.25 mm inside diameter, coated with a 0.5 mm film of bonded dimethylpolysiloxane. The column must meet the resolution requirements expressed in 8.3. Columns from two different commercial sources were used in the interlaboratory cooperative study.

6.4 *Data System*, a computer based chromatography data system capable of accurately and repeatedly measuring the retention time and areas of eluting peaks. The system shall be able to acquire data at a rate of at least 10 Hz. Although it is not mandatory, a data system which calculates column resolution (R) is extremely useful as it will replace the need to carry out the manual calculations which must be performed as listed in 8.3.

6.4.1 *Electronic Integrators*, shall be capable of storing up to 400 components in the peak table and shall be able to acquire the data at 10 Hz or faster speeds. They shall be capable of integrating peaks having peak widths at half height which are 1.0s wide. The integrator must be capable of displaying the integration mode of partially resolved peaks. In addition, these integrators should be able to download a commonly readable format of data (that is, ASCII) to a computer in order to facilitate data processing.

6.5 *Sample Introduction*—Sample introduction by way of a valve, automatic injection device, robotic arm or other automatic means is highly recommended. An automatic sample introduction device is essential to the reproducibility of the analysis. Manual injections are not recommended. All of the reproducibility data reported by this test method for the samples analyzed were gathered using automatic injection devices.

6.6 Flame Ionization Detector (FID)—The gas chromatograph should possess a FID having a sensitivity of 0.005 coulombs/g for *n*-butane. The linear dynamic range of the detector should be  $10^6$  or better. The detector is heated to  $300^{\circ}$ C.

### 7. Reagents and Materials

7.1 *Calibrating Standard Mixture*—A spark ignition engine fuel standard of known composition and concentration by mass can be used. In order to corroborate the identification of the sample, a typical chromatogram (Fig. 1) was obtained from

<sup>&</sup>lt;sup>4</sup> Annual Book of ASTM Standards, Vol 05.03.

<sup>&</sup>lt;sup>5</sup> Annual Book of ASTM Standards, Vol 14.02.



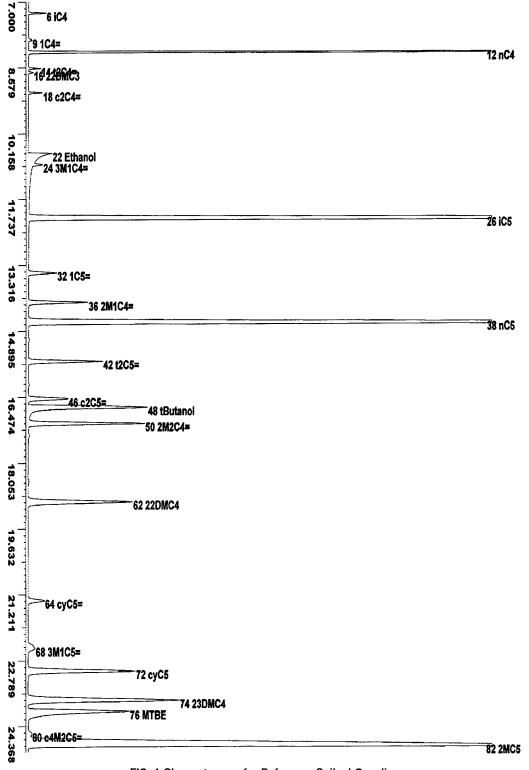


FIG. 1 Chromatogram for Reference Spiked Gasoline

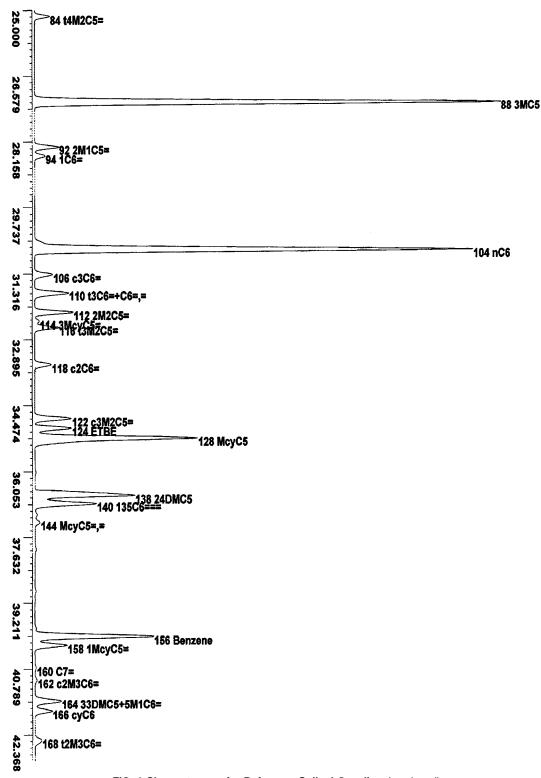
reference sample ARC96OX.6

7.2 *Gas Chromatograph Gases*—All of the following gases shall have a purity of 99.999 % (V/V) or greater.

NOTE 1—Warning: Gases are compressed. Some are flammable and all gases are under high pressure.

7.2.1 *Helium*—The test data was developed with helium as the carrier gas. It is possible that other carrier gases may be used for this test method. At this time, no data is available from this test method with other carrier gases.

<sup>&</sup>lt;sup>6</sup> Reference spark ignition sample No. ARC 960X obtained from the Alberta Research Council, Edmonton, Alberta, Canada. Other samples are available from suppliers.



🖙 D 6729

FIG. 1 Chromatogram for Reference Spiked Gasoline (continued)

7.2.2 Air, Hydrogen and Make-up Gas (Helium or Nitrogen), shall have a purity of 99.999 % (V/V) or greater.

### 8. Instrument Check Out Prior to Analysis

8.1 Setting:

8.1.1 *Linear Gas Velocity*—If the gas chromatograph is equipped with an electronic flow readout device, set the flow to

1.8 mL/min. This is achieved by setting the carrier gas flow rate by injection of methane or natural gas at 35°C. Ensure that the retention time is  $7.00 \pm 0.05$  min. This corresponds to a linear velocity of 25 to 26 cm/s. This is equivalent to retention times of methane at 0°C ranging from 6.5 to 6.8 min.

8.1.2 If the gas chromatograph is not equipped with an




FIG. 1 Chromatogram for Reference Spiked Gasoline (continued)


electronic flow readout device, calculate the linear gas velocity in cm/s using Eq 1.

linear gas velocity = 
$$V = \frac{\text{column length (cm)}}{\text{retention time of methane(s)}}$$
 (1)

8.1.3 The typical retention times for methane and linear gas

velocity for helium are 6.5 to 6.8 and 24 to 26 cm/s, respectively.

8.2 *Setting the Split Ratio*—If the gas chromatograph is equipped with an electronic split-ratio readout device, set the split ratio to a sample split of 200:1. If the gas chromatograph



304 Tolue

FIG. 1 Chromatogram for Reference Spiked Gasoline (continued)

is not equipped with an electronic split-ratio readout device, one must first calculate column flow rate and then proceed to calculating split ratio using Eq 2 and 3.

column flow rate = 
$$F = \frac{(60 \pi r^2) L(T_{ref}) 2(P_i - P_o)}{(T)3(P_{ref})(P_i^2 - P_o^2)\mu}$$
 (2)


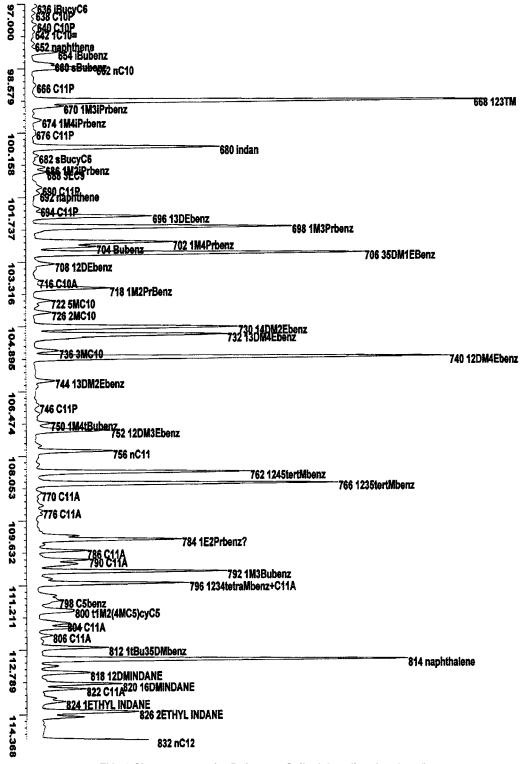
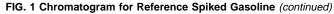


FIG. 1 Chromatogram for Reference Spiked Gasoline (continued)

🖽 D 6729










FIG. 1 Chromatogram for Reference Spiked Gasoline (continued)

where:

- F = flow rate as calculated by using the equation,
- r = column radius, cm,
- = column length, cm, L
- $P_i$ = inlet pressure,

- $P_o$  = outlet pressure,  $P_{ref}$  = reference pressure, 1 atm, T = temperature of the column oven,  $T_{ref}$  = temperature at the column outlet, and = linear unlocity on  $f_o$
- = linear velocity, cm/s. μ

split ratio = 
$$S = \frac{\text{split vent flow} + F}{F}$$
 (3)

8.2.1 The column flow rate is calculated by the use of Eq 2. Use the results obtained from Eq 3 to adjust the split flow until a split flow of approximately 200:1 is achieved.

8.3 Evaluation of Column Performance:

8.3.1 Prior to using the column described in Table 1, measure the resolution of the column under the conditions of Table 2. Check that the resolution for the following pairs of components is obtained using Eq 4 to calculate the resolution of a pair of components:

$$R = \frac{(t_{R2} - t_{R1})^2}{1.699 (W_{h1} + W_{h2})}$$
(4)

where:

R = resolution,

- $t_{R2}$  = retention time of the first member of the pair,
- $t_{RI}$  = retention time of the second member of the pair,
- $W_{hI}$  = peak width at half height of the first member of the pair, and
- $W_{h2}$  = peak width at half height of the second member of the pair.

8.3.1.1 Column resolution should be checked frequently by examining the resolution of these compounds.

8.3.2 *Evaluation of the Baseline*—Carry out a blank baseline run utilizing no solvent injection, by setting the GC in accordance with the conditions of Table 1.

8.3.3 Subtract the baseline from a sample chromatogram

**TABLE 2** Resolution Performance Requirements

Component Pair	Minimum Resolution	Concentration of Each Component, W/W
Benzene 1-Methyl-cyclopentene	1.0	0.5 %-0.5 %
m-Xylene p-Xylene	0.4	2.0 %-2.0 %
<i>n</i> -Tridecane 1-Methylnaphthalene	1.0	0.5 %-0.5 %

and verify that the residual signal at the beginning of the chromatogram does not differ from the end of the chromatogram by more than 2 %.

8.4 *Evaluation of Splitter Linearity*—Using the reference gasoline sample, inject this sample according to the schedule listed in Table 3.

8.4.1 Select from the chromatogram about 10 to 15 components, which have concentrations in the range of .01 to 30 weight %. Tabulate for each split ratio the concentrations of the 10 to 15 components. Verify that for each component selected, its concentration does not vary by more than 3 %.

### 9. Procedure

9.1 Set the operating conditions of the gas chromatograph as shown in Table 1. These conditions will elute all components up to and including pentadecane  $(nC_{15})$ .

9.2 All of the parameters in Table 1 can be marginally changed to optimize for sample types and optimize for characteristics of each gas chromatographic system. The final

TABLE 1 Chromatographic Operating Conditions, Column Requirements and Data Acquisition Requirements

Chromatographic Conditions	Requirements		
Injector settings			
Injector temperature, °C	250		
Split ratio	175:1 - 275:1		
Liner	deactivated glass		
Injection volume, µL	0.2–0.5		
Detector settings			
FID detector temperature, °C <sup>A</sup>	300-350		
Gas flows			
Hydrogen, mL/min <sup>B</sup>	30–40		
Air, mL/min	300–450		
Nitrogen make up, mL/min	30		
Column oven settings			
Initial temperature, °C	0		
Initial time, min	15		
1st ramp rate, °C/min	1		
Final temperature, °C	50		
Final time, min	0		
2nd ramp rate, °C/min	2		
Final temperature, °C	130		
Final time, min	0		
3rd ramp rate, °C/min	4		
Final temperature, °C	270		
Final time, min <sup>C</sup>	0		
Column Requirements			
Length, m	100		
Inside diameter, mm	0.25		
Liquid phase	100 % dimethylpolysiloxane		
Film thickness, µ	0.5		
Pressure, psig	40–50		
Flow, mL/min	1.7–2.0		
Linear gas velocity, cm/s	24.5		
Data acquisition, Hz	10-20		
Total analysis time, min	140–150		

<sup>A</sup> Set to 25–50°C above the highest column temperature.

<sup>B</sup> Values to be set as recommended by instrument manufacturer.

<sup>C</sup> Final temperature or time may be adjusted to ensure complete elution of the sample components.



**TABLE 3** Injection Schedule

	,	
Split Ratio	Injection Volume, µL	Injection Temperature, °C
100:1	0.1	250
200:1	0.5	250
300:1	1.0	250

boiling point of samples should not exceed  $nC_{15}$  and the column resolution (R) performance requirements listed in Table 2 should not be compromised.

9.3 Obtain a representative sample following the guidelines of Practice D 4057 and any other applicable guidelines. Take precautions to minimize the loss of light ends from volatile samples. The sample container may be cooled prior to transfer of sample into it. Cool the sample to less than 4°C, maintain at that approximate temperature until the autosampler is loaded and analysis begins.

9.4 Preparation/Storage:

9.4.1 *Samples Stored in Vials*—Cool the original sample to less than 4°C prior to taking a sample aliquot or prior to filling the sample vials. The sample aliquot container, or the vial, or both, can also be cooled prior to the transfer of the original sample. Syringes may also be cooled along with the sample for manual injections.

9.4.2 Samples Stored in Pressurized Containers—It is recommended that they be kept away from direct heat or light. No other sample preparations are necessary for samples stored in pressurized containers. Avoid storage at temperatures greater than 25°C. Store pressure containers in accordance with the manufacturer's instructions.

9.5 It is recommended that a quality assurance (QA) sample similar to the reference material gasoline sample be run at regular intervals (see Fig. 1). An interval of once per week or after every 15 samples is recommended. The quantitation results use statistical quality control charts can track benzene. Other components of interest in the reference sample can be tracked in a similar manner. By monitoring these components over an extended period of time, the performance of the column and the chromatographic system can be determined.

### 10. Data Analysis

10.1 *Compound Identification*—Prepare a table listing all of the retention times of the components in the sample. Compare the retention time of each peak with that of the reference gasoline. Pay particular attention to the fact that columns can be overloaded, and peaks can shift in retention time. Observe the peak pattern so that proper identification is made by comparison with the reference material.

10.2 Consistency in peak identification can be achieved by using software (data handling software, spreadsheet software, and so forth). Alternatively, a retention index system can be used.

$$(R1)_{i} = 100n + 100 \left[ \frac{\log (T_{i}) - \log (T_{n})}{\log (TN) - \log (T_{n})} \right]$$
(5)

where:

- $(R1)_i$  = retention index of component I bracketed by the *N*-paraffin, n in its lower boundary and *N*-paraffin N in its upper boundary,
- $T_i$  = adjusted retention time of component *i* (retention time of component *i* minus the retention time of methane),

 $T_n$  = adjusted retention time of N-paraffin n, and

TN = retention time of *N*-paraffin N.

10.3 Determine the hydrocarbon response factors by using the following equation.<sup>7</sup>

$$RRF_{CH4} = \frac{MW_i}{N_c} \times \frac{1}{MW_{CH4}} \tag{6}$$

where:

 $RRF_{CH4}$  = relative response factor of each component with respect to methane ( $RRF_{CH4}$ =1.000),  $MW_i$  = molecular weight of the component, *i*,

 $N_{c}$  = number of carbon atoms in the molecule, and

 $MW_{CH4}$  = molecular weight of methane (16.04276).

10.4 Convert the acquired areas to corrected areas by multiplying each area by its corresponding relative response factor as indicated in the following equation.

$$A_{c_i} = (A)_I (RRF)_I \tag{7}$$

where:

 $(A_c)_i$  = corrected area,

 $A_i$  = acquired area for an individual component, and

RRF = relative response factor (weight basis).

10.4.1 The percent weight (% W) is calculated as follows:

<sup>7</sup> Sevcik, J., Detectors in Gas Chromatography, Elsevier, NY, 1976, p 94.

Note—The response factor of the predominant compound will be used for the analyte and this analyte will be used for the calculations.

Peak Number (from Annex A1)	Predominant Compound	Coeluting Compound(s)
164	3,3-dimethylpentane	5-methyl-1-hexene
186	2-methylhexane	C <sub>7</sub> -olefin
278	2,5-dimethylhexane	C <sub>8</sub> -olefin
286	3.3-dimethylhexane	C <sub>8</sub> -olefin
304	toluene	2,3,3-trimethylpentane <sup>B</sup>
324	1,1,2-trimethylcyclopentane	C <sub>7</sub> -triolefin
326	C <sub>8</sub> -diolefin	C <sub>8</sub> -paraffin
492	4-methyloctane	C <sub>o</sub> -olefin
796	1.2.3.4-tetramethylbenzene	C <sub>11</sub> -aromatic

<sup>A</sup> This is not an exhaustive list. Due to the possibility of coeluting peaks in other areas, the user is cautioned in the interpretation of the data.

<sup>B</sup> In most alkylated gasolines, a split may occur between toluene and 233 TMC5.

 TABLE 5 Response Factors of Oxygenated Compounds

Analytes	Relative Res	sponse Factors
Analytes	RRF C <sub>7</sub> = 1.000	RRF CH <sub>4</sub> = 1.000
Methanol	2.996	2.672
Ethanol	2.087	1.862
t-Butanol (TBA)	1.302	1.161
Methyl-t-butyl ether (MTBE)	1.577	1.407
Ethyl-t-butyl ether (ETBE)	1.407	1.255
t-Amyl methyl ether (TAME)	1.356	1.210

% 
$$W_i = \frac{(A_C)_i}{\sum\limits_{i=1}^{i=n} A_{c_i}} \times 100$$
 (8)

where:

=	percent weight of the component <i>i</i> in the
	mixture, and
=	summation of all the corrected areas for
	the components analyzed.

10.4.1.1 The subscript i indicates that the operations are carried out for each individual component in the matrix.

10.5 In the case of unidentified components, utilize a relative response factor of 0.800 (relative to methane).

#### 11. Oxygenates

11.1 A cooperative study for linearity was performed for methanol, ethanol, t-butanol, methyl-t-butyl ether (MTBE), ethyl-t-butyl ether (ETBE), and t-amyl methyl ether (TAME) in concentration ranges from 1.0 mass % up to 30 mass % (Annex A2). The average relative response factors for the oxygenates were calculated from the study and are listed in Table A2.1. They have been incorporated into the IHA Method. The percent standard deviation of these relative response values was as high as 7 %. MTBE was the only oxygenate that was present in sufficient number of samples to meet the ASTM requirements for round robin testing in accordance with RR: D02-1007. Therefore the statistical data for MTBE should be taken from Table A1.2.

#### 12. Expression of Results

12.1 Report the concentration of each components as mass % (m/m) to the nearest 0.001 %.

12.2 The data for individual components may by grouped by summing the concentration of compounds in each particular group type such as paraffin, isoparaffin, olefin, aromatic, naphthene, oxygenates, and unknowns. Commercially available software may be used to provide this function, as well as the calculation of other properties of petroleum liquids.

### 13. Precision and Bias<sup>8</sup>

13.1 The repeatability and reproducibility precision estimates are quoted in Annex A1.

13.2 *Precision Statement Outline*—(> Analyte Qualification Process):

13.2.1 For each analyte to qualify for a precision statement, it must be present in at least six samples, and detected by at least six laboratories, at least once, in accordance with RR: D02-1007 requirements.

13.2.2 The (repeatability standard deviation)/mean value for each analyte/sample combination must be less than or equal to 0.1, in accordance with LOQ requirements which, while not a standard, is what CS94 is recommending.

13.3 A brief explanation of headers in Table A1.2 follows:

13.3.1 ID: self explanatory,

13.3.2  $r_{min}$ : lower 95 % confidence limit of  $r_{est}$ ,

13.3.3  $r_{est}$ : repeatability estimate in percentage of concentration,

13.3.4 r<sub>max</sub>: upper 95 % confidence limit of r<sub>est</sub>,

13.3.5  $R_{min}$ ,  $R_{est}$ ,  $R_{max}$ : same as above except for reproducibility,

13.3.6  $C_{\rm min}$ : lower concentration limit that rest,  $R_{\rm est}$  is applicable, and

13.3.7  $C_{max}$ : upper concentration limit that rest,  $R_{est}$  is applicable.

13.4 The summaries for the paraffins, isoparaffins,  $C_2$  benzene, and oxygenates follow the same procedure that was used for the analytes and are listed in Table A1.3.

13.5 *Bias*—The bias of this test method cannot be determined since an appropriate standard reference material is not available.

#### 14. Keywords

14.1 gas chromatograph; gasoline; individual hydrocarbon analysis; oxygenated fuels; spark-ignition engine fuels

<sup>&</sup>lt;sup>8</sup> Supporting data describing the interlaboratory cooperative study to determine precision and bias has been filed at ASTM International Headquarters and may be obtained by requesting RR: D02-1519.

### 🖽 D 6729

### ANNEXES

#### (Mandatory Information)

#### A1. HYDROCARBON DATA

A1.1 Table A1.1 presents the component retention times and properties.

A1.2 Table A1.2 represents the repeatability and reproducibility precision estimates prepared by statisticians of CS94 in accordance with RR: D02-1007. The analyte qualification process for precision statements is outlined as follows:

A1.2.1 For each analyte to qualify for a precision statement, it must be present in at least six samples, and detected by at least six laboratories, at least once, in accordance with RR: D02-1007 requirements.

A1.2.2 The (repeatability standard deviation)/mean value for each analyte/sample combination must be less than or equal to 0.1, in accordance with LOQ requirements which, while not a standard, is what CS94 is recommending.

A1.3 *Summary for Oxygenates:* **Warning**—The statistical data could be done on the oxygenates but there was not an equal number of all oxygenates in the round robin. MTBE was the largest contributor to the statistical results. The number of samples that contained each oxygenate is as follows:

Oxygenate	No. of	Approximate
Туре	Samples	Concentration Range
Ethanol	2	1 %, and 12 %
t-butanol	2	.20 %, and 1.0 %
MTBE	6	1, 2, 4, 4, 8 and 16 %
ETBE	1	0.50 %
TAME	1	15.00 %

A1.4 The precision statement for the olefins and cycloparaffins is determined by taking the square root of the value determined in the summary; multiply by the coefficient ( $r_{coef}$ ) for repeatability and the coefficient ( $R_{coef}$ ) for the reproducibility.

Name	r <sub>min</sub>	r <sub>coef</sub>	r <sub>max</sub>	R <sub>min</sub>	$R_{coef}$	R <sub>max</sub>	C <sub>min</sub>	C <sub>max</sub>
Cycloparaffins	0.0726	0.08	0.098	0.286	0.384	0.586	2	10
Olefins	0.1555	0.18	0.21	0.382	0.555	1.012	2	25

A1.5 The precision for the aromatics does not depend on level and is stated below in weight %.

Name	r <sub>min</sub>	r %	r <sub>max</sub>	R <sub>min</sub>	R %	$R_{max}$	C <sub>min</sub>	C <sub>max</sub>
Aromatics	0.8549	0.98	1.155	2.151	2.706	3.651	15	50

A1.6 The summaries for the paraffins, isoparaffins,  $C_2$ benzene and oxygenates follow the same procedure that was used for the analytes. The statistics for the grouping are shown in Table A1.3 as an indication of reproducibility and repeatability of reporting the results as a group summary. However, there is a possibility that significant error could occur due to co-elution of peaks, the presence of significant amounts of olefinic or naphthenic constituents, or both, above octane and the percent unknown in the sample. If more accurate summary results are needed that are not covered by the above precision statement, for some or all of the above families of components, please consider another ASTM test method.

#### **TABLE A1.1 Component Retention Times and Properties**

NOTE 1—The names used are from several other tables and changes have been made where the GCMS did not agree with the peak name or its retention time.

Note 2-n-propanol will coelute with 3M-1-C5=.

NOTE 3-MTBE will coelute with 23DN-1C4=.

NOTE 4—MSBE will coelute with 1-hexene.

Note 5—ETBE will coelute with 23DM-13C4 = =.

NOTE 6—isobutanol will coelute with 44DM-1-c5=.

NOTE 7—233TM pentane will coelute with toluene when the ratio with toluene is greater than 5.0:1.

NOTE 8-The coeluting olefins in Notes 2-6 will usually be below 1000 ppm.

Note 9—In some instances the chemical group is known, but the chemical structure is not known (for example,  $C_6$ -olefin; the position of the double bond is not known).

NOTE 10—Relative response factors for six of the major oxygenated compounds have been determined by using the average results from seven laboratories analyzing six samples in duplicate. These same samples were used to determine linearity of methanol, ethanol, t-butanol, MTBE, ETBE and TAME from a concentration level ranging from 1 mass % up to 30 mass %.

Peak No.	New Name	Retention Time	Molecular Mass, MWt	Theoretical Mass, Rf, (C1)
1	Methane	6.74	16.04	1.000
2	Ethene	7.10	28.05	0.874
3	Ethane	7.21	30.07	0.937
4	Propene	7.41	42.05	0.874
5	Propane	7.87	44.11	0.916
6	Isobutane	8.26	58.12	0.906
7	Methanol	8.64	32.03	2.672
8	Isobutene	8.95	56.11	0.874
9	1-butene	8.99	56.11	0.874
10	1,3-butadiene	9.17	54.09	0.843
12	<i>N</i> -butane	9.28	58.12	0.906
14	Trans-2-butene	9.70	56.11	0.874

## ∰ D 6729

 TABLE A1.1
 Continued

Peak No.	New Name	Retention Time	Molecular Mass, MWt	Theoretical Mass, Rf, (C1
16	2,2-dimethylpropane	9.82	72.15	0.899
18	Cis-2-butene	10.33	56.11	0.874
20	1,2-butadiene	10.88	54.09	0.843
22	Ethanol	11.39	46.07	1.862
24	3-methyl-1-butene	12.21	70.13	0.874
26	Isopentane	13.57	72.15	0.899
28	1,4-pentadiene	14.25	68.12	0.849
	· · · ·			
30	2-Butyne (dimethylacetylene)	14.57	54.09	0.843
32	1-pentene	15.03	70.13	0.874
34	Isopropanol	15.28	60.11	1.950
36	2-methyl-1-butene	15.76	70.13	0.874
38	N-pentane	16.24	72.15	0.899
40	2-methyl-1,3-butadiene	16.73	68.12	0.849
42	Trans-2-pentene	17.23	70.13	0.874
44	3,3-dimethyl-1-butene	17.86	84.16	0.874
46	Cis-2-pentene	18.17	70.13	0.874
48	•		74.12	
	Tert-butanol (TBA)	18.51		1.161
50	2-methyl-2-butene	18.76	70.13	0.874
52	Trans-1,3-pentadiene	19.12	68.12	0.849
54	3-methyl-1,2-butadiene	19.48	68.12	0.849
56	Cyclopentadiene	19.76	67.10	0.824
58	Cis-1,3-pentadiene	20.25	68.12	0.849
60	1,2-pentadiene	20.51	68.12	0.849
62	2,2-dimethylbutane	20.69	86.18	0.895
64	Cyclopentene	23.16	68.12	0.849
66	4-methyl-1-pentene	24.30	84.16	0.874
68	3-methyl-1-pentene	24.38	84.16	0.874
70	<i>n</i> -propanol	24.68	60.11	1.770
72	Cyclopentane	24.86	70.13	0.874
74	2,3-dimethylbutane	25.57	86.18	0.895
76	2,3-dimethyl-1-butene	25.99	84.16	0.874
78	Methyl tert-butyl ether (MTBE)	26.18	88.09	1.407
80	Cis-4-methyl-2-pentene	26.48	84.16	0.874
82	2-methylpentane	26.66	86.18	0.895
84	Trans-4-methyl-2-pentene	72.09	84.16	0.874
86	Methyl ethyl ketone (MEK)	28.00	72.06	1.570
88	3-methylpentane	29.15	86.18	0.895
90	C <sub>6</sub> -olefin	29.61	84.16	0.874
92	2-methyl-1-pentene	30.29	84.16	0.874
94	1-hexene	30.52	84.16	0.874
96	Methyl sec-butyl ether (MSBE)	30.66	88.09	1.550
98	C <sub>6</sub> -olefin	30.94	84.16	0.874
100	2-butanol	31.56	74.12	1.600
102	2ethyl-1-butene	32.47	84.16	0.874
104	N-hexane	32.75	86.18	0.895
106	Cis-3-hexene	33.41	84.16	0.874
108	Di-isopropyl ether (DIPE)	33.58	102.00	1.600
110	Trans-3-hexene+hexadiene	33.86	84.16	0.874
112	2-methyl-2-pentene	34.33	84.16	0.874
114	3-methylcyclopentene	34.57	82.10	0.853
116	Trans-3-methyl-2-pentene	34.71	84.16	0.874
118	Cis-2-hexene	35.62	84.16	0.874
120	3,3-dimethyl-1-pentene	36.04	98.19	0.874
122	Cis-3-methyl-2-pentene	36.92	84.16	0.874
124	Ethyl tert-butyl ether (ETBE)	37.07	102.18	1.255
124	2,3-dimethyl-1,3-butadiene	37.19	82.10	0.853
128	Methylcyclopentane	37.40	84.16	0.874
130	2,2-dimethylpentane	37.60	100.21	0.892
132	4,4-dimethyl-1-pentene	37.91	98.19	0.874
134	Isobutanol	38.06	74.12	1.500
136	2,3-dimethyl-2-butene	38.30	84.16	0.874
138	2,4-dimethylpentane	38.99	100.21	0.892
140	1,3,5-hexatriene	39.31	80.06	0.832
142	2,2,3-trimethylbutane	39.48	100.21	0.892
144	Methylcyclopentadiene	40.17	80.06	0.832
146	C <sub>7</sub> -olefin	40.30	98.19	0.874
148	C <sub>7</sub> -olefin	40.68	98.19	0.874
150	C <sub>7</sub> -diolefin	41.20	96.18	0.856
152	4-methylcyclopentene	41.44	82.10	0.853
154	Methylenecyclopentane	42.08	82.10	0.853
156	Benzene	42.30	78.05	0.812
158	1-methyl-1-cyclopentene	42.46	82.10	0.853
160	C <sub>7</sub> -olefin	43.06	98.19	0.874

TABLE A1.1 Continued

		ABLE A1.1 Continued		
Peak No.	New Name	Retention Time	Molecular Mass, MWt	Theoretical Mass, Rf, (C1
164	3,3-dimethylpentane+5-methyl-1-	43.81	100.21	0.892
166	hexene Cyclohexane	44.07	84.16	0.874
168	Trans-2methyl-3-hexene	44.82	98.19	0.874
170		45.44	96.19	0.856
170	3,3-dimethyl-1,4-pentadiene N-butanol	45.58	74.12	1.500
172		45.69	94.12	0.838
174	Dimethylcyclopentadiene	45.97	94.17 98.19	0.874
178	t,2-ethyl-3-methyl-1-butene 4-methyl-1-hexene	46.27	98.19	0.874
		46.55	98.19	
180	C <sub>7</sub> -olefin			0.874
182 184	3-methyl-1-hexene	46.78	98.19	0.874
	4-methyl-2-hexene	46.92	98.19	0.874
186	2-methylhexane+C <sub>7</sub> -olefin	47.29	100.21	0.892
188	2,3-dimethylpentane	47.51	100.21	0.892
190	Cyclohexene	47.65	82.10	0.853
192	Tert-amyl methyl ether (TAME)	48.10	102.18	1.210
194	C <sub>7</sub> -olefin	48.46	98.19	0.874
196	C <sub>7</sub> -olefin	48.64	98.19	0.874
198	3-methylhexane	49.05	100.21	0.892
200	C <sub>7</sub> -olefin	49.47	98.19	0.874
202	C <sub>7</sub> -olefin	49.62	98.19	0.874
204	Trans-1,3-dimethylcyclopentane	49.83	98.19	0.874
206	Cis-1,3-dimethylcyclopentane	50.40	98.19	0.874
208	Trans-1,2-dimethylcyclopentane	51.01	98.19	0.874
210	3-ethylpentane	51.21	100.10	0.892
212	C <sub>7</sub> -olefin	51.43	98.19	0.874
214	2,2,4-trimethylpentane	51.61	114.23	0.890
216	C <sub>z</sub> -olefin	51.75	98.19	0.874
218	1-heptene	52.05	98.19	0.874
220	C <sub>7</sub> -olefin	52.18	98.19	0.874
222	2,3-dimethyl-1,3-pentadiene	52.69	96.18	0.874
224	$C_7$ -diolefin	53.00	96.18	0.856
226	C <sub>7</sub> -olefin	53.36	98.19	0.874
228	C <sub>7</sub> -diolefin	53.81	96.18	0.856
230	C <sub>7</sub> -diolefin	54.13	96.18	0.856
232	C <sub>7</sub> -olefin	54.28	98.19	0.874
234	<i>N</i> -heptane	54.59	100.21	0.892
236	Cis-3-heptene	54.81	98.19	0.874
238	2-methyl-2-hexene	55.10	98.19	0.874
240	Cis-methyl-3-hexene	55.35	98.19	0.874
242	Trans-3-heptene	55.72	98.19	0.874
244	3-ethyl-2-pentene	55.88	96.18	0.856
246	1,5-dimethylcyclopentene	56.06	96.18	0.856
248	Trans-2-methyl-3-hexene	56.58	98.19	0.874
250	C <sub>7</sub> -diolefin+C <sub>7</sub> -triolefin	57.01	96.18	0.856
252	2,3-dimethyl-2-pentene	57.35	98.19	0.874
254	3-ethylpentene	57.57	98.19	0.874
256	Methylcyclohexane	57.79	98.19	0.874
258	C <sub>7</sub> -olefin	58.28	98.19	0.874
260	1,1,3-trimethylcyclopentane	58.79	112.22	0.874
262	2,2-dimethylhexane	59.29	114.10	0.890
264	2,3,4-trimethyl-1,4-pentadiene	59.45	110.21	0.859
266	3,3-dimethyl-1,5-hexadiene	59.79	110.21	0.859
268	$C_8$ -olefin	60.12	98.19	0.874
270	Ethylcyclopentane	60.60	98.19	0.874
270	3-methylcyclohexene	60.99	96.18	0.856
272	Methylcyclohexadiene	61.14	94.17	0.838
274 276		61.14		
278	2,2,3-trimethylpentane 2,5-dimethylhexane+C <sub>8</sub> -olefin	61.59	114.10 114.23	0.890 0.890
280	2,4-dimethylhexane	61.91	114.23	0.890
282	C <sub>7</sub> -triolefin+C <sub>8</sub> -olefin	62.28	96.18	0.856
284	Trans, cis-1,2,4-	62.68	112.22	0.874
	trimethylcyclopentane	00 (T		
286	3,3-dimethylhexane+C <sub>8</sub> -olefin	63.13	114.23	0.890
288	C7-triolefin+C8-olefin	63.39	96.18	0.856
290	C <sub>8</sub> -olefin	63.69	112.22	0.874
292	Trans,cis-1,2,3-	64.27	112.22	0.874
	trimethylcyclopentane			
294	C <sub>8</sub> -olefin	64.52	112.22	0.874
296	C <sub>8</sub> -olefin	64.73	112.22	0.874
298	C <sub>8</sub> -olefin	64.82	112.22	0.874
300	2,3,4-trimethylpentane	64.94	114.23	0.890
302	$C_{7}$ -diolefin	65.25	96.18	0.856
304	Toluene			
		65.50	92.06	0.821

## ∰ D 6729

 TABLE A1.1
 Continued

Peak No.	New Name	Retention Time	Molecular Mass, MWt	Theoretical Mass, Rf, (C
306	2,3,3-trimethylpentane	65.76	114.23	0.890
308	C <sub>8</sub> -olefin	65.90	112.22	0.874
310	8	66.12	110.21	0.859
	C <sub>8</sub> -diolefin			
312	C <sub>8</sub> -olefin	66.48	112.22	0.874
314	C <sub>8</sub> -olefin	66.65	112.22	0.874
316	C <sub>8</sub> -olefin	67.08	112.22	0.874
318	C <sub>8</sub> -diolefin+C <sub>8</sub> -olefin	67.30	110.21	0.859
320	2,3-dimethylhexane	67.47	114.23	0.890
322	2-methyl-3-ethylpentane	67.71	114.23	0.890
324	1,1,2-trimethylcyclopentane+C <sub>7</sub> - triolefin	68.04	112.22	0.874
326	C <sub>8</sub> -diolefin+C <sub>8</sub> -paraffin	68.31	110.21	0.859
328	C <sub>8</sub> -olefin	68.41	112.22	0.874
330	C <sub>8</sub> -olefin	68.64	112.22	0.874
332	2-methylheptane	68.86	114.23	0.890
334	4-methylheptane	69.11	114.23	0.890
336	C <sub>8</sub> -diolefin+C <sub>7</sub> -olefin	69.41	112.22	0.874
338	C <sub>8</sub> -olefin	69.70	112.22	0.874
340	Cis-1,3-dimethylcyclohexane	69.91	112.22	0.874
342	Trans-1,4-dimethylcyclohexane	70.01	112.22	0.874
344	3-methylheptane	70.23	114.23	0.890
346	3-ethylhexane	70.38	114.23	0.890
348	C <sub>8</sub> -diolefin	70.51	110.21	0.874
350		70.72	112.22	0.874
	C <sub>8</sub> -olefin			
352	C <sub>8</sub> -olefin	70.92	112.22	0.874
354	1,1-dimethylcyclohexane	71.18	112.22	0.874
356	C <sub>8</sub> -olefin	71.43	112.22	0.874
358	C <sub>8</sub> -olefin	71.70	112.22	0.874
360	Cis-1-ethyl-3-methylcyclopentane	72.10	112.22	0.874
362	2,2,5-trimethylhexane	72.23	128.26	0.888
364	Trans-1-ethyl-3- methylcyclopentane	72.46	112.22	0.874
366	Trans-1-ethyl-2- methylcyclopentane	72.68	112.22	0.874
200		70.00	44.0.00	0.071
368	1-methyl-1-ethylcyclopentane	72.96	112.22	0.874
370	1-octene	73.16	112.22	0.874
372	C <sub>8</sub> -olefin	73.26	112.22	0.874
374	Trans-1,2-dimethylcyclohexane	73.36	112.22	0.874
376	$C_8$ -olefin	73.48	112.22	0.874
378	C <sub>8</sub> -olefin	73.68	112.22	0.874
380	Trans-3-C <sub>8</sub> -Olefin	74.08	112.11	0.874
382	C <sub>8</sub> -olefins	74.45	112.22	0.874
384	Trans-1,3-dmcyclohexane	74.66	112.22	0.874
386	Cis-1,4-dmcycloHexane	74.79	112.22	0.874
	, <u>,</u>			
388	<i>N</i> -octane	74.98	114.23	0.890
390	C <sub>8</sub> -olefin	75.33	112.22	0.874
392	C <sub>8</sub> -olefin	75.49	112.22	0.874
394	Trans-2-octene	75.62	112.22	0.874
396	Isopropylcyclopentane	75.72	112.22	0.874
398	C <sub>9</sub> -olefin	75.85	126.24	0.874
400	C <sub>9</sub> -olefin	75.89	126.24	0.874
402	C <sub>9</sub> -olefin	75.90	126.24	0.874
404	C <sub>9</sub> -olefin	76.08	126.24	0.874
406	2,2,4-trimethylhexane	76.31	128.26	0.888
408	2,4,4-trimethylhexane	76.62	128.26	0.888
410	C <sub>9</sub> -olefins	76.86	126.24	0.874
412	2,3,5-trimethylhexane	77.29	128.26	0.888
414	Cis-2-octene	77.53	112.22	0.874
416	2,2,3,4-tetramethylpentane	77.77	128.26	0.888
418	2,2-dimethylheptane	78.02	128.26	0.888
420	Cis-1,2-dimethylcyclohexane	78.36	112.22	0.874
422	2,4-dimethylheptane	78.74	128.26	0.888
424	C <sub>9</sub> -olefin	78.90	126.24	0.874
426	C <sub>9</sub> -olefin	79.08	126.24	0.874
428	Ethylcyclohexane	79.24	112.22	0.874
430	Propylcyclopentane	79.39	112.22	0.874
432	2-methyl-4-ethylhexane	79.59	128.26	0.888
434	2,6-dimethylheptane	79.74	128.26	0.874
436	$C_{9}$ -olefin	79.85	126.24	0.874
	8			
438	1,1,4-trimethylcyclohexane	80.05	126.24	0.874
440	C <sub>9</sub> -olefin	80.28	126.24	0.874
442	C <sub>9</sub> -olefin	80.38	126.24	0.874
444	1,1,3-trimethylcyclohexane	80.52	126.24	0.874
		OU.UZ	120.24	0.0/4
446	2,5 & 3,5-dimethylheptane	80.69	128.26	0.888

TABLE A1.1 Continued

Peak No.	New Name	Retention Time	Molecular Mass, MWt	Theoretical Mass, Rf, (C
448	C <sub>9</sub> -olefin	80.88	126.24	0.874
450	3,3-DMheptane	81.00	128.26	0.888
452	C <sub>9</sub> -paraffin	81.13	128.26	0.888
454	C <sub>9</sub> -olefin	81.34	126.24	0.874
456			128.26	
	2,3,3-trimethylhexane	81.56		0.888
458	C <sub>9</sub> -olefin	81.68	126.24	0.874
460	Ethylbenzene	81.96	106.08	0.827
462	C <sub>9</sub> -olefin	82.00	126.24	0.874
464	Trans-1,2,4-trimethylcyclohexane	82.31	126.24	0.874
466	C <sub>9</sub> -olefin	82.33	126.24	0.874
468	2,3,4-trimethylhexane	82.63	128.26	0.888
	· · · · · ·			
470	C <sub>9</sub> -olefin	82.73	126.24	0.874
472	3,3,4-trimethylhexane	82.89	128.26	0.888
474	M-Xylene	83.30	106.08	0.827
476	P-Xylene	83.43	106.08	0.827
478	2,3-dimethyheptane	83.57	128.26	0.888
480	3,5-dimethylheptane	83.83	128.26	0.888
482	3,4-dimethylheptane	83.91	128.26	0.888
484	C <sub>9</sub> -olefin	84.08	126.24	0.874
486	3-methyl-3-ethylhexane	84.26	128.26	0.888
488	C <sub>9</sub> -olefin	84.41	126.24	0.874
490	4-ethylheptane	84.52	128.26	0.888
492	4-methyloctane+C <sub>9</sub> -olefin	84.70	128.26	0.888
494	2-methyloctane	84.84	128.26	0.888
496	C <sub>9</sub> -olefin	85.01	126.24	0.874
498	C <sub>9</sub> -paraffin	85.18	128.26	0.888
500	C <sub>9</sub> -olefin	85.36	126.24	0.874
502	3-ethylheptane	85.51	128.26	0.888
504	3-methyloctane	85.69	128.26	0.888
506	C <sub>9</sub> -paraffin	85.87	126.24	0.874
508	Cis-1,2,4-trimethylcyclohexane	85.91	126.24	0.874
510	1,1,2-trimethylcyclohexane	86.05	126.24	0.874
512	O-Xylene	86.27	106.08	0.827
514	C <sub>9</sub> -olefin	86.47	126.24	0.874
516	C <sub>9</sub> -paraffin	86.57	128.26	0.888
518			128.26	
	C <sub>9</sub> -paraffin	86.75		0.888
520	C <sub>9</sub> -olefin	86.90	126.24	0.874
522	Trans-1-ethyl-4-	87.08	126.24	0.874
	methylcyclohexane			
524	Cis-1-ethyl-4-methylcyclohexane	87.23	126.24	0.874
526	C <sub>9</sub> -paraffin	87.49	128.26	0.888
528	1-nonene	87.79	126.24	0.874
530	Isobutylcyclopentane	88.00	126.24	0.874
532	C <sub>9</sub> -paraffin	88.45	128.26	0.888
534	Trans-3-nonene	88.65	126.24	0.874
536	Cis-3-nonene	88.82	126.24	0.874
538	C <sub>9</sub> -paraffin	89.09	128.26	0.888
540		89.24	128.26	0.888
	<i>n</i> -nonane			
542	C <sub>10</sub> -olefin	89.41	140.27	0.874
544	Trans-2-nonene	89.74	126.24	0.874
546	1-methyl-1-ethylcyclohexane	89.61	126.24	0.874
548	1-methyl-2-propylcyclopentane	89.96	126.24	0.874
550	$C_{10}$ -olefin	90.09	140.27	0.874
552	$C_{10}$ -paraffin	90.18	142.28	0.887
554	C <sub>10</sub> -paraffin	90.29	142.28	0.887
556	Isopropylbenzene	90.46	118.08	0.832
558	Cis-2-nonene	90.78	126.24	0.874
560	Tert-butylcyclopentane	90.80	126.24	0.874
562	C <sub>9</sub> -olefins	90.88	126.24	0.874
564	Nonene	91.16	126.24	0.874
566	Isopropylcyclohexane	91.32	126.24	0.874
568	3,3,5-trimethylheptane	91.44	142.28	0.887
570	2,2-dimethyloctane	91.60	142.28	0.887
572	2,4-dimethyloctane	91.67	142.28	0.887
574	1-methyl-4-isopropylcyclohexane	91.82	140.27	0.874
576	Sec-butylcyclopentane	92.20	126.24	0.874
578	Propylcyclohexane	92.40	126.24	0.874
580	2,5-dimethyloctane	92.59	142.28	0.887
582	Butylcyclopentane	92.89	126.24	0.874
584	2,6-dimethyloctane	93.04	142.28	0.887
	3,6-dimethyloctane			
		93.43	142.28	0.887
586				
586 588	1-methyl-2-ethylcyclohexane	93.59	126.24	0.874
586			126.24 140.27	0.874 0.874

## ∰ D 6729

 TABLE A1.1
 Continued

Peak No.	New Name	Retention Time	Molecular Mass, MWt	Theoretical Mass, Rf, (C1)
594	3,3-dimethyloctane	94.27	142.28	0.887
596	3-methyl-5-ethylheptane	94.54	142.28	0.887
598	C <sub>10</sub> -olefin	94.66	140.27	0.874
600	1-ethyl-3-methylbenzene	94.88	120.20	0.832
602	1-ethyl-4-methylbenzene	95.09	120.20	0.832
604	Naphthene	95.30	140.27	0.874
606	1,3,5-trimethylbenzene	95.73	120.20	0.832
608	2,3-dimethyloctane	95.94	142.28	0.887
610	5-methylnonane	96.13	142.28	0.887
612	4-methylnonane	96.29	142.28	0.887
614	2-methylnonane	96.49	142.28	0.887
616	1-ethyl-2-methylbenzene	96.77	120.20	0.832
618	3-ethyloctane	97.01	142.28	0.887
620	Naphthene	97.14	140.27	0.874
622	3-methylnonane	97.47	142.28	0.887
624	C <sub>10</sub> -olefin	97.69	140.27	0.874
626	$C_{10}$ -paraffin	97.83	142.28	0.887
628	$C_{10}$ -paraffin	98.16	142.28	0.887
630	1,2,4-trimethylbenzene	98.49	120.20	0.832
632	$C_{10}$ -paraffin	98.74	142.28	0.997
634	$C_{10}$ -paraffin	98.90	142.28	0.887
636	Isobutylcyclohexane	99.10	140.27	0.874
638		99.09	142.28	0.887
	C <sub>10</sub> -paraffin			
640 642	C <sub>10</sub> -paraffin 1-decene	99.22	142.37 140.27	0.887
642		99.52		0.874
644	C <sub>10</sub> -paraffin	99.66	142.28	0.887
646	C <sub>10</sub> -paraffin	99.70	142.28	0.887
648	C <sub>10</sub> -aromatic	99.75	134.22	0.837
650	C <sub>10</sub> -paraffin	99.82	142.28	0.887
652	Naphthene	99.93	140.27	0.874
654	Isobutylbenzene	100.06	134.22	0.837
656	Trans-1-methyl-2-	100.09	140.27	0.874
	propylcyclohexane			
658	C <sub>10</sub> -paraffin	100.19	142.28	0.887
660	Sec-butylbenzene	100.28	134.22	0.837
662	<i>n</i> -decane	100.40	142.28	0.887
664	C <sub>11</sub> -paraffin	100.67	156.32	0.886
666	C <sub>11</sub> -paraffin	100.85	156.32	0.886
668	1,2,3-trimethylbenzene	101.28	120.20	0.832
670	1-methyl-3-isopropylbenzene	101.40	134.22	0.837
672	$C_{11}$ -paraffin	101.55	156.32	0.886
674	1-methyl-4-isopropylbenzene	101.73	134.22	0.837
676	$C_{11}$ -paraffin	102.06	156.32	0.886
678	$C_{11}$ -paraffin	102.05	156.32	0.886
680	2,3-dihydroindene	102.05	118.17	0.880
682	Sec-butylcyclohexane	102.57	140.27	0.874
684	C <sub>11</sub> -paraffin	102.87	156.32	0.886
686	1-methyl-2-isopropylbenzene	103.03	134.22	0.837
688	3-ethylnonane	103.26	156.32	0.886
690	C <sub>11</sub> -paraffin	103.37	156.32	0.886
692	Naphthene	103.55	140.27	0.874
694	C <sub>11</sub> -paraffin	103.88	126.19	0.886
696	1,3-diethylbenzene	104.08	134.22	0.837
698	1-methyl-3-propylbenzene	104.35	134.22	0.837
700	1,4-diethylbenzene	104.57	134.22	0.837
702	1-methyl-4-propylbenzene	104.73	134.22	0.837
704	Butylbenzene	104.85	134.22	0.837
706	3,5-dimethyl-1-ethylbenzene	105.00	134.22	0.837
708	1,2-diethylbenzene	105.26	134.22	0.837
710	C <sub>11</sub> -paraffin	105.39	156.32	0.886
712	C <sub>10</sub> -aromatic	105.49	134.22	0.837
714	$C_{10}$ -aromatic	105.64	134.22	0.837
716	$C_{10}$ -aromatic	105.75	134.22	0.837
718	1-methy-2-propylbenzenes	105.85	134.22	0.837
720	$C_{10}$ -aromatic	105.95	134.22	0.837
720	5-methyldecane	106.11	156.32	0.886
724	4-methyldecane	106.26	156.32	0.886
726	2-methyldecane	106.39	156.32	0.886
728	C <sub>11</sub> -paraffin	106.55	156.32	0.886
730	1,4-dimethyl-2-ethylbenzene	106.76	134.22	0.837
732	1,3-dimethyl-4-ethylbenzene	106.93	134.22	0.837
734	C <sub>11</sub> -paraffin	107.06	156.32	0.886
736	3-methyldecane	107.27	156.32	0.886
730	omorryidoodno			0.000

TABLE A1.1 Continued

Peak No.	New Name	Retention Time	Molecular Mass, MWt	Theoretical Mass, Rf, (C
740	1,2-dimethyl-4-ethylbenzene	107.46	134.22	0.837
742	$C_{11}$ -paraffin	107.76	156.32	0.886
744	1,3-dimethyl-2-ethylbenzene	108.01	134.22	0.837
746	C <sub>11</sub> -paraffin	108.58	156.32	0.886
748	C <sub>11</sub> -paraffin	108.75	156.32	0.886
750	1-methyl-4-tert-butylbenzene	108.98	148.25	0.840
752	1,2-dimethyl-3-ethylbenzene	109.17	134.22	0.837
754	1-ethyl-2-isopropylbenzene	109.50	148.25	0.840
756	<i>N</i> -undecane	109.62	156.32	0.886
758	1-ethyl-4-isopropylbenzene	109.80	148.25	0.840
760	C <sub>12</sub> -paraffin	109.96	170.34	0.885
762	1,2,4,5-tetramethylbenzene	110.15	134.22	0.837
764	2-methylbutylbenzene	110.55	148.25	0.840
766	1,2,3,5-tetramethylbenzene	110.43	134.22	0.837
768	3 methylbutylbenzene	110.64	148.25	0.840
770	C <sub>11</sub> -aromatic	110.74	148.25	0.840
772	C <sub>12</sub> -paraffin	110.84	170.34	0.885
774	$C_{11}$ -aromatic	110.94	148.25	0.840
776	C <sub>11</sub> -aromatic	111.05	148.25	0.840
778	C <sub>11</sub> -aromatic	111.12	148.25	0.840
780	1-tert-butyl-2-methylbenzene	111.56	148.25	0.840
782	$C_{11}$ -aromatic	111.65	148.25	0.840
784	1-ethyl-2-propylbenzene	111.76	148.25	0.840
786	C <sub>11</sub> -aromatic	112.00	148.25	0.840
788	C <sub>11</sub> -aromatic	112.22	148.25	0.840
790	C <sub>11</sub> -aromatic	112.34	148.25	0.840
792	1-methyl-3-butylbenzene	112.52	148.25	0.840
794	C <sub>11</sub> -aromatic	112.63	148.25	0.840
796	1,2,3,4-tetramethylbenzene	112.79	148.25	0.840
798	Pentylbenzene	113.17	148.25	0.840
	,			
800	Trans-1-methyl-2-	113.44	168.33	0.874
	(4methylpentyl)-cyclopentane			
802	C <sub>11</sub> -aromatic	113.74	148.25	0.840
804	C <sub>11</sub> -aromatic	113.85	148.25	0.840
806	C <sub>11</sub> -aromatic	114.02	148.25	0.840
808	C <sub>12</sub> -paraffin	114.12	170.34	0.885
810	1,2,3,4-tetrahydronaphthalene	114.17	132.09	0.824
812	1-tert-butyl-3,5-dimethylbenzene	114.32	162.30	0.843
814	Naphthalene	114.65	128.06	0.799
816	1,1-dimethylindane	114.94	146.10	0.829
818	1,2-dimethylindane	115.19	146.10	0.829
820	1,6-dimethylindane	115.33	146.10	0.829
822	C <sub>11</sub> -aromatic	115.55	148.25	0.885
824	1- ethylindane	115.65	146.10	0.829
826	2- ethylindane	115.88	146.10	0.829
828	Ethyl -1,3,5-trimethylbenzene	116.00	148.25	0.884
830	1,3-dipropylbenzene	116.21	162.34	0.843
832	<i>n</i> -dodecane	116.55	170.34	0.885
834	Ethyl -1,2,4-trimethylbenzene	116.69	148.25	0.840
836	C <sub>11</sub> -aromatic	117.07	148.25	0.840
838	C <sub>11</sub> -aromatic	117.19	148.25	0.840
840	C <sub>12</sub> -aromatic+C <sub>2</sub> -indane	117.55	162.30	0.843
842	2,4-dimethylindane	117.99	146.10	0.829
844	4-ethylindane	118.13	146.10	0.829
846	1-tert-butyl-4-ethylbenzene	118.59	162.30	0.843
848	1,3-dimethylindane	119.07	146.10	0.829
850	1-methyl-4-pentylbenzene	119.60	162.30	0.843
852	4,7-dimethylindane	119.65	146.10	0.829
854	5,6-dimethylindane	119.70	146.10	0.829
856	C <sub>12</sub> -aromatic	119.77	162.30	0.843
858	Hexylbenzene	119.87	162.30	0.843
860	C <sub>6</sub> -benzene	119.93	162.30	0.843
	8			
862	C <sub>6</sub> -benzene	119.98	162.30	0.843
864	C <sub>6</sub> -benzene	120.20	162.30	0.843
866	4,5-dimethylindane	120.30	146.10	0.829
868		120.80	163.30	0.843
	C <sub>6</sub> -benzene			
870	2-methylnaphthalene	121.42	142.08	0.806
872	C <sub>6</sub> -benzene	121.65	162.30	0.843
874	C <sub>6</sub> -benzene	121.85	162.30	0.843
876	<i>n</i> -tridecane	122.06	184.22	0.884
878	1-methylnaphthalene	122.28	142.08	0.806
880	C <sub>6</sub> -benzene	122.40	162.30	0.843
882	C <sub>2</sub> -tetralin	122.80	160.20	0.843
002				
884	C <sub>6</sub> -benzene	123.20	162.30	0.843

## ∰ D 6729

TABLE A1.1 Continued

Peak No.	New Name	Retention Time	Molecular Mass, MWt	Theoretical Mass, Rf, (C1
886	C <sub>6</sub> -benzene	124.00	162.30	0.843
888	C <sub>13</sub> -paraffin	125.60	184.22	0.883
890	Trans-7-decene	126.34	140.20	0.874
892	n-tetradecane	126.60	198.34	0.883
895	2,6-dimethylnaphthalene	126.84	156.30	0.812
900	2,7-dimethylnaphthalene	126.97	156.30	0.812
905	<i>n</i> -tetradecane	127.10	198.34	0.883
910	1,3-dimethylnaphthalene	127.52	156.30	0.812
915	1,6-dimethylnaphthalene	127.69	156.30	0.812
920	1,5-dimethylnaphthalene	128.44	156.30	0.812
925	1,4-dimethylnaphthalene	128.31	156.30	0.812
930	Acenaphthalene	129.05	156.30	0.801
940	1,2-dimethylnaphthalene	129.92	156.30	0.812
950	<i>n</i> -pentadecane	131.10	212.34	0.883

### 🖽 D 6729

#### TABLE A1.2 Repeatability and Reproducibility of IHA Determinations

NOTE 1—Brief explanation of header information:

 $r_{\rm min} {\rm -\!-lower}$  95 % confidence limit of  $r_{\rm est},$ 

r<sub>est</sub>-repeatability estimate in percent of concentration,

r<sub>max</sub>—upper 95 % confidence limit of r<sub>est</sub>,

 $R_{min}$ ,  $R_{est}$ ,  $R_{max}$ —same as above except for reproducibility,

 $C_{min}$ —lower concentration limit that  $r_{est}$ ,  $R_{est}$  is applicable, and

 $C_{max}\mbox{--upper concentration limit that }r_{est},\,R_{est}$  is applicable.

NOTE 2—Short analyte names were used for the above table and by using the number beside this name, it will correspond to a full name in Annex A1.

Note 3-C2benzene refer to grouping ethylbenzene, M, P, and O-xylene as a group.

NOTE 4—The numbers in the second column were used for the statistical analysis for the round robin for 1996. The numbers beside the names are the new numbers being used in the new presentation of the IHA Method.

GC/MS	No. for RR	IHA No.	IHA/ abbreviated Name	r <sub>min</sub>	r <sub>est</sub>	r <sub>max</sub>	R <sub>min</sub>	R <sub>est</sub>	R <sub>max</sub>	C <sub>min</sub>	C <sub>max</sub>
A	6	6	iC4	9.8	1.4	17.7	24.9	30.7	37.3	0.04	2.86
А	9	9		10.4	16.7	25.1	28	36	45.4	0.01	0.14
A	11	12		10	12	14.2	27.1	31.7	36.6	0.92	8.51
A	12	14		12.1	15.7	19.8	28.2	36.8	47.1	0.03	0.31
A A	14	18		14.2	15.4	16.7	25.2	31.1	37.9	0.03	0.29
A	20	24	3M1C4=	7.3	9.6	12.3	17.2	19.9	22.7	0.02	0.11
A	22	26	iC5	4.6	5.4	6.3	13.4	15.5	17.9	2.39	12.09
A	26	32	1C5=	5.9	7.5	9.4	17	20.6	24.7	0.06	0.4
A	28	36	2M1C4=	4.4	6.3	8.6	14.5	17.5	20.9	0.14	0.8
A	30	38	nC5	4.2	6.2	8.7	13.9	16.1	18.5	1	5.18
A	34	42	t2C5=	4.1	6.3	9.1	13	17.3	22.6	0.27	1.08
A	38 40	46	c2C5= 2M2C4=	5.2 3.9	7.7 6.2	11 9.2	14.4	18.3 18.1	22.9 21.4	0.15 0.44	0.59 1.78
А	40	50 52	t13C5=,=	3.9 4.5	10.2	9.2 19.6	15.2 22.1	31.1	42.2		0.05
А	42 52	62	222DMC4	4.5 2.9	3.7	4.7	9.8	12.9	42.2	0.01 0.07	2.16
А	54	64	cyC5=	2.9 4.6	9	15.5	15.6	20.3	25.9	0.07	0.25
А	56	66	4M1C5=	11.2	9 14.8	19.5	22.6	31.8	43.2	0.07	0.25
А	58	68	3M1C5=	8.3	12.1	17	37.1	50.5	66.8	0.02	0.12
А	62	72	cyC5	2.5	4.7	7.7	11.8	13.4	15.1	0.07	0.69
А	64	74	23DMC4	1.7	2.7	3.9	8.6	9.8	11.1	0.53	1.91
А	66	76	MTBE	1.9	3.2	5	9.1	12.3	16.2	0.12	15.73
А	70	80	c4M2C5=	5.1	7.1	9.7	27.4	43.7	65.4	0.02	0.09
Α	74	82	2MC5	2.2	2.9	3.8	9.3	11	12.9	1.03	5.62
Α	76	84	t4M2C5=	4.9	6.3	7.9	16.9	20.2	23.9	0.05	0.26
А	80	88	3MC5	2	2.7	3.5	7.7	9.1	10.7	0.58	3.25
А	84	92	2M1C5=	3.6	5.1	7	9.6	12.5	16.1	0.09	0.45
А	86	94	1C6=	3.9	6.4	9.9	15.1	19.9	25.7	0.04	0.26
А	96	104	nC6	2.5	4.6	7.7	11	13.3	15.8	0.25	3.23
Α	98	106	c3C6=	4.4	6.5	9.1	12.5	16.3	20.9	0.08	0.48
Α	102	110	t3C6=+C6=,=	2.9	5.2	8.4	9.4	12.4	15.9	0.17	0.93
А	103	112	2M2C5=	2.7	4.7	7.4	9.9	12	14.4	0.15	0.77
A	104	114	3McyC5=	7.8	11.3	15.9	22.7	25.2	28	0.02	0.11
A	105	116	t3M2C5=	4.3	6.9	10.2	10.1	12.5	15.4	0.1	0.48
A	106	118	c2C6=	4.1	6.7	10.2	14.3	17.4	21	0.07	0.4
A	109	122	c3M2C5=	3.1	4.5	6.4	9.1	10.5	12.1	0.14	0.75
A	112	128	McyC5	2.4	3.3	4.4	9.1	10.1	11.1	0.36	2.34
A	116	138	24DMC5	1.8	2.7	3.9	8	10.1	12.4	0.2	1.93
A A	118	142	223TMC4	0.5	4.1	14.3	20.9	35.2	54.8	0.01	0.06
A	124	150	C7=,=	0	3.1	16.6	11.3	19.1	29.9	0.01	0.04
	128	154	methyl- enecyC5	5.5	9.1	14.1	14.9	20.3	26.8	0.01	0.03
A	130	156	Benzene	2.6	4.7	7.8	11.5	13.8	16.5	0.15	1.86
A A	131	158	1McyC5=	4.3	6.3	8.9	18.5	24.1	30.7	0.17	0.92
A	133	162	c2M3C6=	0	1.2	6.8	17	29.1	45.9	0.01	0.06
A	134	164	33DMC5+5M1C6=		3.9	6.2	8.5	14.8	23.6	0.02	0.22
A	136	166	cyC6	3.3	4.4	5.7	11.3	12.8	14.5	0.04	0.87
A	138	168	t2M3C6=	4.2	8.4	14.7	84.2	103.2	124.8	0.02	0.32
A	146	176	t2e3m1C4=	3.2	5.7	9.1	20.8	29.6	40.8	0.02	0.19
A	148	178	4M1C6=	0.1	2.4	11.5	16.8	29.3	46.6	0.01	0.05
A	154	184	4M2C6=	3	4.5	6.4	15.9	18.7	21.8	0.03	0.29
A	156	186	2MC6+C7=	1.4	2.1	3	6.2	7.7	9.5	1.09	3.54
A	160	190	cyC6=	3.9	7.2	12.1	30.1	45.4	65.2	0.02	0.13
A	166	198	3MC6	1.3	2	2.8	8.5 10.5	9.9	11.5	0.36	2.38
A	172	204	t13DMcyC5	1.7	2.4	3.3	10.5	11.3	12.2	0.12	0.6
A	174	206	c13DMcyC5	1.9	2.7	3.6	9.8 7.6	10.7	11.6	0.09	0.49
A	176	208	t12DMcyC5	2.2	3.2	4.3	7.6	9.1 13.4	10.8	0.05	0.46
	180	210	3EC5	2.8	4.8	7.6	10	13.4	17.6	0.02	0.21

TABLE A1.2 Continued

GC/MS	No. for RR	IHA No.	IHA/ abbreviated Name	r <sub>min</sub>	r <sub>est</sub>	r <sub>max</sub>	$R_{min}$	R <sub>est</sub>	$R_{max}$	$C_{min}$	C <sub>max</sub>
А	184	212	5M-1-C6=	1.8	5	10.6	24.1	35.2	49.1	0.03	0.19
Α	186	214	224TMC5	2.3	3.4	4.9	7.6	13.2	21.1	0.09	23.25
А	188	218	1C7=	4.3	6.8	10.1	15.8	20.9	26.9	0.02	0.13
А	189	220	C7=	5.2	7.8	11.1	15.1	18.3	22	0.02	0.13
Α	194	226	C7=	3.3	4.8	6.8	16.6	20.7	25.2	0.02	0.16
Α	196	228	C7=,=	3.7	5	6.5	12.5	17.2	22.8	0.04	0.3
Α	197	230	C7=,=	5.6	7.3	9.3	19.5	23	26.9	0.04	0.26
Α	198	232	C7=	3.8	4.7	5.7	42.9	60.4	82.1	0.05	0.45
А	200	234	nC7	1.5	2.2	3.2	7.4	8.9	10.7	0.13	1.55
А	202	236	c3C7=	2.1	3	4.2	14.2	18.2	23	0.04	0.36
Α	204	238	2M2C6=	2.1	3	4.3	14.4	16.5	18.7	0.05	0.43
Α	206	240	c3M3C6=	3.3	4.5	6.1	21	24.9	29.3	0.03	0.29
Α	208	242	t3C7=	1.8	2.7	4	12.9	15.2	17.8	0.04	0.35
А	210	244	3E2C5=	0.1	1.2	5.4	13.4	16.6	20.4	0.02	0.13
А	212	246	1,5DMcyC5=	3	5	7.8	10.3	16.2	24	0.03	0.27
A	214	248	t2M3C6=	2.8	3.6	4.7	13.8	17.9	22.9	0.04	0.33
Α	218	252	23DM2C5=	3.1	4	5	9.1	13	17.8	0.04	0.56
Α	222	256	McyC6	1.9	2.6	3.6	8.5	9.9	11.5	0.16	1.44
Α	224	260	113TMCyC5	1.7	5.1	11.5	10.8	14.4	18.7	0.01	0.09
Α	226	262	22DMC6	4.7	9.2	15.9	12.9	23.2	38.1	0.01	0.07
А	234	270	EcyC5	2.5	3.6	5	9.6	13.5	18.4	0.04	0.3
А	240	276	223TMC5	2.2	4.9	9.3	14.1	27.3	46.7	0.02	0.54
А	245	278	25DMC6+C8=	1.5	2.8	4.7	6.3	8.1	10.3	0.17	1.58
А	250	280	24DMC6	1.8	2.9	4.5	6.1	8.1	10.4	0.25	2.19
Α	260	284	tc124TMcyC5	2.4	3.7	5.4	10.8	15.1	20.5	0.03	0.16
А	265	286	3,3DMC6+C8=	1.3	5.4	14.1	8.7	14.8	23.2	0.01	0.07
Α	278	292	tc123TMcyC5	6.1	11.5	19.5	40.9	70	110.3	0.03	0.09
A	290	298	C8='S	0.3	3.2	11.8	15.5	20.3	26.1	0.02	0.23
A	292	300	234TMC5	1.9	3.2	5	8.7	12	16	0.02	9.14
A	294	302	C7=,=	2.9	4.2	5.8	19.2	41.1	75.2	0.06	0.5
A	300	302	Toluene	1.7	3.1	5.3	8.7	16.6	28.2	2.52	13.14
А	312	316	C8=	3.9	6	8.7	26	35.7	47.6	0.02	0.2
А	314	320	23DMC6	2.2	3.5	5.2	16.1	30.6	51.9	0.02	2.06
A	316	320	2M3EC5	2.2	4.5	7.9	21.3	40	67.2	0.18	0.3
A	318	322	112TMcyC5+C7=,		3.3	11.8	26.6	33.7	42		0.3
A		324	2MC7							0.02	0.23
A	326 328		4MC7	3.3 3.5	4.4	5.9	8.4	11.2	14.5	0.14	
A	328	334 340		3.5 3.7	5.6 4.8	8.3	12.5	24.4	42.4 52.1	0.15	0.5 0.25
A			c13DMcyC6	2.3		6.2	18.7	32.6		0.04	
A	336	344	3MC7		3.3	4.5	17.8	21.9	26.5	0.15	1.04
A	338	346	3EC6	4.1	6.4	9.4	34.8	53	76.7	0.04	0.2
A	352	360	c1E3McyC5	3.1	4.3	5.7	8.6	23.2	48.7	0.09	2.32
A	356	364	t1E3McyC5	3.8	5.1	6.7	24.4	35.5	49.7	0.03	0.2
A	360	366	t1E2McyC5	4.5	7.7	12.3	32.3	54.1	84.1	0.02	0.11
A	362	368	1M1EcyC5	0.2	3.1	12.5	24.1	33.3	44.7	0.01	80.0
	366	372	C8=	7.2	9.9	13.3	27.1	37	49	0.01	80.0
A A	368	374	t12DMcyC6	2.2	4.8	9	63.9	97.3	140.6	0.02	0.15
A	372	378	C8='S	3.4	5.3	7.9	109.3	124.4	141	0.02	0.26
	374	380	t-3-C8=	0	1.5	9.4	50.8	67.2	86.9	0.02	0.12
A	380	382	C8=	3.6	5.4	7.9	21.1	38.9	64.7	0.03	0.33
A	385	384	t13DMcyC6	3.1	5.4	8.4	34.1	48.5	66.5	0.04	0.3
A	400	388	nC8	3	3.7	4.5	8.8	11.9	15.6	0.1	0.89
A	406	394	t2C8=	3	6.5	12.2	45.6	72.5	108.4	0.02	0.28
A	408	396	iPrcyC5	5.8	7.4	9.3	31.7	50.8	76.5	0.03	0.36
A	416	404	C9=	0.3	2.9	9.9	46.9	63.8	84.4	0.02	0.14
A	422	410	C9='S	4.8	8	12.4	30.5	43.2	58.9	0.02	0.1
A	432	420	c12DMcyC6	3.4	4.9	6.8	22.1	39.3	63.8	0.04	0.39
A	434	422	24DMC7	5.6	9.9	15.9	54.5	105.5	181.2	0.02	0.09
A	436	424	C9=	1.9	6	13.7	34.7	47.5	63.1	0.01	0.0
A	438	426	C9=	4.1	6.6	10	19	27.7	38.7	0.02	0.11
Α	440	428	EcyC6	2.7	5	8.2	14.1	22	32.5	0.03	0.2
А	444	432	2M4EC6	7.7	11.1	15.3	20.2	27.4	36	0.01	0.03
А	446	434	26DMC7	5.9	7.3	8.9	21.9	27.7	34.4	0.03	0.14
Α	450	438	114TMcyC6	5.9	8.2	11	28	42.1	60.3	0.03	0.2
А	458	446	25&35DMc7	3.7	5.9	8.7	10.5	14.9	20.5	0.07	0.25
А	460	448	C9='S	3.3	8.4	17.1	40.1	56.4	76.6	0.01	0.07
А	462	450	33DMC7	0.1	3.3	15.7	25	44	70.9	0.01	0.0
	475	460	EBenzene	2.8	3.9	5.4	7.2	8.9	10.9	0.66	3.12
Α		464	t124TMcyC6	6.9	10.9	16.3	84.7	109.3	138.2	0.00	0.1
A				0.3	10.3	10.3	04.7	103.3	130.2	0.02	0.13
А	480					F	7 5	0.0	11		7.07
A A	500	474	M-Xylene	2.7	3.7	5 5 0	7.5	9.2	11 14 9	1.67	7.93
А						5 5.9 10.9	7.5 8.8 45.3	9.2 11.6 73.5	11 14.8 111.5		7.93 3.26 0.16

TABLE A1.2 Continued

GC/MS	No. for RR	IHA No.	IHA/ abbreviated Name	r <sub>min</sub>	r <sub>est</sub>	r <sub>max</sub>	$R_{min}$	$R_{est}$	R <sub>max</sub>	C <sub>min</sub>	C <sub>max</sub>
А	506	482	34DMC7	6.5	10.1	15	42.5	67.7	101.4	0.02	0.07
Α	510	486	3M3EC6	6.3	10	15	38	61	92	0.02	0.14
Α	518	492	4MC8+C9=	4.1	5.9	8.1	12.4	14.3	16.3	0.05	0.3
Α	520	494	2MC8	4.4	5.9	7.7	12.4	15.9	20.1	0.07	0.38
А	522	496	C9=	6.8	10.6	15.7	22.3	33.3	47.4	0.01	0.1
Α	528	502	3EC7	4.5	6.8	9.8	24.7	34.4	46.3	0.02	0.11
А	530	504	3MC8	5	8	12	12.4	17.9	24.9	0.08	0.45
А	550	512	O-Xylene	2.1	3	4.1	7.7	9.8	12.3	0.92	4.18
Α	564	518	C9P	3.1	6.6	12	31.1	50.4	76.3	0.01	0.37
Α	568	522	t1E4McyC6	6.5	9.7	13.8	26.3	46.1	74.1	0.02	0.13
А	570	524	c1E4McyC6	4.7	7.4	10.8	22.1	35.8	54.2	0.02	0.15
А	572	526	C9P	4.5	7.2	10.7	28.7	55.7	95.9	0.02	0.10
A	582	532	C9P	7.5	11.1	15.6	16.9	23.1	30.8	0.02	0.24
A	586	534	t3C9=	4.6	9.1	16	27.3	38.8	53.2	0.02	0.16
А	590	536	c3C9=	7.1	11.1	16.4	23.5	36.1	52.7	0.01	0.10
А	600	540	nC9	5.8	7.2	8.7	18.3	30.1	45.8	0.01	0.17
А	606	540 546	1M1EcyC6	0.4	3.1	10.7	46.2	30 75.8	116	0.02	0.31
А	608	548 548		0.4	3					0.02	0.11
A			1M2PrcyC5			12.2	19.2	30.1	44.5		
A	616	556 566	iPrbenz	4.3	6.9 7 7	10.4	11.2	18.9	29.6	0.04	0.41
A	626	566 576	iPrcyC6	4.4	7.7	12.4	21.8	40.2	66.9	0.01	0.35
A	636	576	sBucyC5	0.5	4.5	16.1	22.9	36.7	55.1	0.01	0.06
A	638	578	PrcyC6	4	7.3	12	77.9	96.8	118.6	0.02	0.12
A	644	584	26DMC8	4.6	8.6	14.4	41.2	68.2	105	0.03	0.23
A	646	586	36DMC8	4.5	7.7	12.3	31.6	40.4	50.8	0.03	0.11
A	651	592	nPrbenz	3.5	5.8	9	11.6	17.3	24.6	0.21	0.83
A	655	600	1E3Mbenz	2.8	4.5	6.9	6.5	8.3	10.3	0.85	2.8
	656	602	1E4Mbenz	3.1	4.5	6.3	7.8	9.7	11.9	0.36	1.26
A	658	606	135TMbenz	3.4	5.8	9.1	8.5	12.5	17.7	0.46	1.53
A	660	610	5MC9	10.9	12.9	15.1	76.7	104.7	138.8	0.02	0.13
А	661	612	4MC9	7.1	10.2	14	29.7	44.5	63.5	0.02	0.13
А	662	614	2MC9	4.4	7.1	10.9	14.9	24.2	36.6	0.1	2.07
Α	663	616	1E2Mbenz	3.6	5.5	8.1	10.3	15.9	23.2	0.3	1.1
А	668	622	3MC9	7.2	12.9	21	41.8	59	80.3	0.04	0.19
Α	671	626	C10-P	0.5	5.4	19.5	30.3	52.1	82.6	0.01	0.47
Α	673	630	124TMbenz	2.8	4.7	7.4	9.3	12.5	16.4	1.29	4.65
Α	674	632	C10-P	7.1	12.9	21.4	35.6	81.2	155.1	0.01	0.32
Α	675	634	C10P	2.6	6.2	12.3	25.2	55.1	102.4	0.01	0.34
Α	684	648	C10A	5.2	9.3	15.1	22.8	38.2	59.4	0.01	0.3
Α	688	652	naphthene	4.8	7.5	11	40.2	63.2	93.7	0.03	0.27
А	700	662	nC10	7.3	8.9	10.7	14.3	29.5	52.8	0.07	0.29
Α	705	668	123TMbenz	4	6.3	9.2	18.2	23.2	29.1	0.28	1.15
А	708	674	1M4iPrbenz	3	6.6	12.1	22	34.2	50.1	0.01	0.08
А	709	676	C11P	5.1	8.9	14.1	34.9	68.2	118.1	0.02	0.00
А	703	680	indan	4	6.6	10.1	15.7	23.6	33.8	0.02	0.12
А	712	682	sBucyC6	8.7	12.7	17.6	46.7	70.2	100.5	0.01	0.06
A	714	686	1M2iPrbenz	8.7 4.6	8.4	17.6	46.7	70.2 88.1	100.5	0.01	0.06
A	718	694	C11P	4.0 5	8.4 7.8	13.7	48 29.6	60.1 60.7	146	0.02	0.33
A		694 696	13DEbenz	5 4.6	7.8 6.1	8					
A	724						11.1	19.5	31.5	0.07	0.22
A	725	698	1M3Prbenz	3.5	5.2	7.3	8.5 16.7	13	18.8	0.18	0.71
A	727	702	1M4Prbenz	4.8	7.8	11.7	16.7	22.8	30.2	0.1	0.35
A	728	704	Bubenz 25DM15Bonz	7.2	11	16.1	15.8	21.8	29.3	0.04	0.14
A	729	706	35DM1EBenz	3.5	6.4	10.5	9.1	14	20.3	0.18	0.56
A	730	708	12DEbenz	6.4	9.7	14	38.6	57.4	81.4	0.02	0.09
A	740	718	1M2PrBenz	6.8	10.7	15.8	27.3	41.7	60.4	0.06	0.21
A	746	722	5MC10	7.1	11.5	17.5	30.8	44.5	61.8	0.02	0.08
	748	724	4MC10	4.2	6.9	10.4	15.3	32.1	57.9	0.01	0.68
A	750	726	2MC10	6.5	9.5	13.3	52.7	68.9	88.2	0.02	0.15
A	756	730	14DM2Ebenz	4.1	6.1	8.7	17.4	26.3	37.9	0.12	0.42
A	758	732	13DM4Ebenz	4.5	6.2	8.3	18.5	22.9	27.8	0.12	0.54
A	762	736	3MC10	10.9	15.7	21.7	35.8	54.5	78.8	0.02	0.17
A	764	740	12DM4Ebenz+ C1indane	3.1	5.3	8.5	8.2	12.5	18.2	0.27	0.75
A	768	744	13DM2Ebenz	6.2	9.6	14	37.9	68.9	113.3	0.03	0.35
A	780	750	1M4tBubenz	6.1	10.3	16.1	45.8	83.5	137.7	0.03	0.11
A	785	752	12DM3Ebenz	4.1	7.3	11.7	28.2	45.3	68.2	0.09	0.2
А	800	756	nC11	8.7	11.1	13.9	31.2	40.2	50.6	0.04	0.21
А	806	762	1245tertM- benz	5.4	6.8	8.6	12.3	16.8	22.2	0.12	0.39
А	810	766	1235tertM- benz	4.7	7.7	11.6	12.7	19.9	29.3	0.16	0.56
Α	824	782	C11A	8.7	11.3	14.2	32.9	55.6	86.9	0.02	0.07
Α	826	784	1E2Prbenz?	5	7.5	10.7	14.2	25.2	40.8	0.09	0.44

TABLE A1.2 Continued

GC/MS	No. for RR	IHA No.	IHA/ abbreviated Name	r <sub>min</sub>	r <sub>est</sub>	r <sub>max</sub>	$R_{min}$	R <sub>est</sub>	$R_{max}$	C <sub>min</sub>	C <sub>max</sub>
А	828	786	C11A	8.5	11.8	15.7	23.4	35.1	50.3	0.02	0.1
Α	830	788	C11A	8.8	12.3	16.7	35.7	49.9	67.5	0.02	0.1
Α	832	790	C11A	9.7	13.4	17.8	22.9	39.6	63	0.02	0.1
Α	834	792	1M3Bubenz	5.6	7.9	10.9	11.1	14.8	19.2	0.08	0.35
A	836	796	1234tetraM- benz +C11A	6.8	9.3	12.5	24.4	36.5	52.1	0.1	0.28
Α	840	800	t1M2(4MC5)cyC5	5 10.2	15.5	22.3	41	56.7	75.8	0.02	0.11
Α	844	804	C11A	9.1	13.5	19	34	54.7	82.5	0.02	0.07
Α	846	806	C11A	9.6	13.6	18.5	65.6	96.4	135.5	0.02	0.08
Α	854	812	1tBu35DMbenz	11.2	15.5	20.7	36.6	62.3	97.7	0.02	0.1
А	858	814	naphthalene	4.9	6.7	8.9	15.3	25.8	40.3	0.12	0.52
А	862	817	C11A	9.7	14.4	20.5	46.5	66.5	91.4	0.02	0.16
A	870	820	16DMIND- ANE	9	12.3	16.3	25.7	42.6	65.8	0.02	0.17
Α	875	822	C11A	15.6	19.4	23.8	43.8	68.4	100.9	0.02	0.09
A	884	824	2ETHYL IN- DANE	5.8	9.8	15.4	18.4	29	42.9	0.03	0.19
Α	888	826	2ETHYL135TMB	Z 7.9	12.8	19.5	39.4	59.9	86.6	0.01	0.07
А	895	832	nC12	13.4	16.7	20.6	53.4	73.9	99.1	0.02	0.15
А	915	842	24DMIND- ANE	10.3	16.3	24.2	27.2	40	56.2	0.02	0.05
А	925	846	1tBu4Ebenz	7.7	13.1	20.7	60.2	101.8	159.2	0.04	0.16
А	930	848	13DM IN- DANE	5.3	10.3	17.9	31.3	43	57.3	0.01	0.18
А	940	858	HEXYLbenz	9.8	15.1	21.9	61.2	96	141.8	0.01	0.13
A	942	870	2Mnaphtha- lene	6.4	8.9	12.1	17	21.6	27	0.04	0.64
A	947	879	1Mnaphtha- lene	7.5	11.6	16.9	25	29.8	35.2	0.02	0.27

<sup>A</sup> The components that have been checked by GCMS by one of the participants on one of the samples that was used in the 1996 ASTM round robin.

TABLE A1.3 Group Summaries for the Gasolines Run in the 1996 ASTM Interlaboratory Cooperative Study
---

Name	r <sub>min</sub>	r <sub>est</sub>	r <sub>max</sub>	R <sub>min</sub>	R <sub>est</sub>	R <sub>max</sub>	C <sub>min</sub>	C <sub>max</sub>
Paraffin	0.0562	0.0646	0.08	0.125	0.186	0.373	1	20
Isoparaffin	0.0209	0.024	0.03	0.047	0.065	0.102	20	65
C <sub>2</sub> Benzene	0.0334	0.0384	0.05	0.057	0.073	0.102	3	20
Oxygenates	0.0418	0.0491	0.06	0.104	0.141	0.221	3	20

### A2. OXYGENATE LINEARITY STUDY

A2.1 This information is presented in Tables A2.1-A2.7 and Figs. A2.1-A2.13.

A2.2 Tables A2.2-A2.7 show comparisons between this test method and other methods for several compound types. Multidimensional PIONA is included since it tends to give reasonable peak compound type groupings for total olefins, total

paraffins, and total naphthenes. The differences for benzene and toluene among the indicated methods are well within the reproducibilities of the methods. The sample numbers refer to the interlaboratoy cooperative study samples. It should be noted that the interlaboratory cooperative study samples included only spark ignition fuels and different results may be obtained with pure blending components.

TABLE A2.1 Oxygenates Relative Response Factors

NOTE—All RRF rela	tive to $N-C_7 = 1.000;$	this also applies t	to the cooperative study.
-------------------	--------------------------	---------------------	---------------------------

	Laboratory No. 1	Laboratory No. 2	Laboratory No. 3	Laboratory No. 4	Laboratory No. 5	Laboratory No. 6	Laboratory No. 7	Average RRF	Standard Deviation	% Standard Deviation
Methanol	2.921	2.957	2.903	2.795	3.085	3.391	2.923	2.996	.194	6.465
Ethanol	1.997	2.043	2.003	2.057	2.138	2.354	2.014	2.087	.127	6.1
t-butanol	1.274	1.282	1.329	1.305	1.297	1.429	1.2	1.302	.069	5.281
MTBE	1.508	1.523	1.552	1.791	1.508	1.658	1.498	1.577	.109	6.932
ETBE	1.352	1.349	1.406	1.543	1.369	1.509	1.319	1.407	.086	6.108
TAME	1.308	1.323	1.342	1.451	1.336	1.471	1.264	1.356	.076	5.593

### TABLE A2.2 Benzene

Sample	Benzene (	(weight %)
Sample	D 5580	D 6729
2	1.52	1.61
6	1.05	1.12
8	1.10	1.16
10	1.13	1.18
13	0.14	0.16
14	0.62	0.70
Average	0.93	0.99

### TABLE A2.3 Toluene

0	Toluene (	(weight %)
Sample	D 5580	D 6729
2	4.3	4.6
6	2.1	1.9
8	10.1	11.4
10	5.0	6.1
13	3.3	2.9
14	4.4	5.3
Average	4.9	5.4

### TABLE A2.4 Total Aromatics

Querra la		Total Aromatics (weight %)	
Sample	D 5580	PIONA <sup>A</sup>	D 6729
2	30.3	28.2	32.6
6	18.9	18.7	20.0
8	49.1	49.0	51.0
10	23.9	24.5	25.4
13	19.7	19.8	22.4
14	23.8	24.6	27.5
Average	27.6	27.5	29.8

<sup>A</sup> Multidimensional PIONA.

### TABLE A2.5 Total Olefins

Ql-	Total Olefins	s (weight %)
Sample	PIONA <sup>A</sup>	D 6729
2	7.1	4.4
6	9.8	9.4
8	6.6	6.2
10	15.1	13.7
13	11.1	11.1
14	24.6	22.2
Average	12.4	11.2

<sup>A</sup> Multidimensional PIONA.



### TABLE A2.6 Total Oxygenates

Sample	Total Oxygen	ates (weight %)
Sample	PIONA <sup>A</sup>	Procedure B
2 <sup>B</sup>	15.3	16.1
6 <sup><i>B</i></sup>	7.0	8.1
8 <sup><i>B</i></sup>	4.2	4.5
10 <sup><i>c</i></sup>	>8	10.0
13 <sup><i>B</i></sup>	20.5	19.9
14 <sup><i>B</i></sup>	2.8	3.2
Average	N/A	10.3

<sup>A</sup> Multidimensional PIONA. <sup>B</sup> Major oxygenate = MTBE. <sup>C</sup> Major oxygenate = Ethanol.

### TABLE A2.7 Total Paraffins and Total Napthenes

Sampla	Total Paraffin	is (weight %)	Total Naphthenes (weight %)		
Sample –	PIONA <sup>A</sup>	D 6729	PIONA <sup>A</sup>	D 6729	
8	35.6	35.0	2.2	2.8	
10	41.1	42.3	5.6	6.7	
13	42.6	43.0	1.3	3.5	
14	34.1	37.9	5.9	7.6	
Average	38.4	39.6	3.8	5.2	

<sup>A</sup> Multidimensional PIONA.

Spl(mass%)						Avg RF	RRF
MEOH	1.01	5.05	10.02	20.01	29.83	_	
	37792	201545	406795	816960	1208524		
	38002	200204	409233	820596	1225686		
avg	37897	200874.5	408014	818778	1217105		
RF	2.67E-05	2.51E-05	2.46E-05	2.44E-05	2.45E-05	2.51E-05	2.920678
Spl(mass%)						Avg RF	RRF
ETOH	1	5	10.1	20.15	30.18		
	56107	288820	604107	1214248	1807248		
	52935	285869	597366	1223531	1830666		
avg	54521	287344.5	600736.5	1218890	1818957		
RF	1.83E-05	1.74E-05	1.68E-05	1.65E-05	1.66E-05	1.71E-05	1.997164
	1.002.00	1.7 12 00	1.002 00	1.002.00	1.002 00	1.712.00	1.007107
Spl(mass%)						Avg RF	RRF
TBA	0.964	4.9692	9.9583	19.8768	29.7953	-	
	89751	443262	899170	1830312	2742339		
	92269	441843	893544	1820174	2765568		
avg	91010	442552.5	896357	1825243	2753954		
RF	1.06E-05	1.12E-05	1.11E-05	1.09E-05	1.08E-05	1.09E-05	1.273649
	1.002.00	1.122 00	1.112.00		1.002.00	1.002.00	1.210040
Spl(mass%)						Avg RF	RRF
мтве	0.9992	5.0362	9.9724	20.0248	30.0471		
	76166	391956	765248	1537935	2332931		
	77640	399654	761273	1535598	2332734		
avg	76903	395805	763260.5	1536767	2332833		
RF	1.3E-05	1.27E-05	1.31E-05	1.3E-05	1.29E-05	1.29E-05	1.507996
	1.52-05	1.27 2-03	1.512-05	1.52-05	1.292-00	1.292-03	1.507550
Spl(mass%)						Avg RF	RRF
ETBE	0.9851	4.9255	9.8707	19.6724	29.5727	J	
	86770	420851	852468	1689595	2515456		
-	85993	420221	867050	1690395	2506966		
avg	86381.5	420536	859759	1689995	2511211		
RF	1.14E-05	1.17E-05	1.15E-05	1.16E-05	1.18E-05	1.16E-05	1.352309
	1.142-00	1.17 2-00	1.102-00	1.102-00	1.102-00	1.102-00	1.002008
Spl(mass%)						Avg RF	RRF
TAME	0.9997	4.9788	9.8883	19.153	29.7144	-	
-	90368	443934	876234	1740744	2576420		
	88502	444981	874999	1762466	2584069		
avg	89435	444457.5	875616.5	1751605	2580245		
RF	1.12E-05	1.12E-05	1.13E-05	1.09E-05	1.15E-05	1.12E-05	1.308241
Spl(mass%)						Avg RF	RRF
Nc7	8.475	8.44	8.4525	8.4525	8.695	-	
	994302	951197	991971	982424	1006023		
	997469	983612	990664	1002009	1006083		
avg	995885.5	967404.5	991317.5	992216.5	1006053		

FIG. A2.1 IHA Method Oxygenates Linearity Cooperative Study-Laboratory 1

€¶)	D	6729
-----	---	------

Spl(mass%	6)					Avg RF	RRF
MEOH	1.01	5.05	10.02	20.01	29.83		
	44097	236256	478801	985095	1454605		
	44051	237455	480020	992190	1465533		
avg	44074	236855.5	479410.5	988642.5	1460069		
RF	2.29E-05	2.13E-05	2.09E-05	2.02E-05	2.04E-05		2.956773
Spl(mass%	<u>၂</u> ၅					Avg RF	RRF
ETOH	1	5	10.1	20.15	30.18		
	63749	332568	698238	1430974	2178293		
	62784	332799	701430	1431363	2204197		
31/0	63266.5	332683.5	699834	1431169	2191245		
avg RF	1.58E-05	1.5E-05	1.44E-05	1.41E-05	1.38E-05	1.46E-05	2.04331
KF	1.56E-05	1.5E-05	1.44E-03	1.41E-00	1.302-03	1.402-00	2.04551
Spl(mass%	6)					Avg RF	RRF
TBA	0.964	4.9692	9.9583	19.8768	29.7953		
	108001	526541	1055347	2147710	3316200		
	110407	524386	1061356	2163089	3322481		
2V0	109204	525463.5	1058352	2155400	3319341		
avg RF	8.83E-06	9.46E-06	9.41E-06	9.22E-06	8.98E-06	9.18E-06	1.282428
	0.032-00	9.402-00	9.412-00	9.222-00	0.902-00	9.102-00	1.202420
Spl(mass%	<u> </u>					Avg RF	RRF
MTBE	0,9992	5.0362	9.9724	20.0248	30.0471		
	90887	473216	910349	1794640	2777855		
	91715	476896	904173	1794196	2780266		
2)/0	91301	475056	907261	1794418	2779061		
avg RF	1.09E-05	1.06E-05	1.1E-05	1.12E-05	1.08E-05	1.09E-05	1.523223
ĸr	1.09E-05	1.06E-05	1.1E-05	1.12E-05	1.00E+05	1.09E-05	1.525225
Spl(mass%	6)					Avg RF	RRF
ETBE	0.9851	4.9255	9.8707	19.6724	29.5727		
	103792	516002	1020170	2007710	2980345		
	104863	518258	1035091	2007448	2983391		
avg	104327.5	517130	1027631	2007579	2981868		
RF	9.44E-06	9.52E-06	9.61E-06	9.8E-06	9.92E-06	9.66E-06	1.349418
	9.442-00	9.522-00	9.012-00	3.02-00		9.00L-00	1.543410
Spl(mass%	6)					Avg RF	RRF
TAME	0.9997	4.9788	9.8883	19.153	29.7144		
· · · · <del>-</del>	103829	523120	1050222	2077446	3083066		
	104085	517930	1057409	2115710	3084788		
avg	103957	520525	1053816	2096578	3083927		
RF	9.62E-06	9.56E-06	9.38E-06	9.14E-06	9.64E-06	9.47E-06	1.322771
Spl(mass%	b)					Avg RF	RRF
Nc7	8.475	8.44	8.4525	8.4525	8.695		
	1198960	1190806	1178498	1177607	1195493		
	1198844	1190899	1178015	1176611	1212114		
avg	1198902	1190853	1178257	1177109	1203804		
RF	7.07E-06	7.09E-06	7.17E-06	7.18E-06	7.22E-06	7.15E-06	1

151533       864732       1741799       3589766       5293556         164863       854786       1759435       3746174       5368227         avg       158198       859765       1750617       3667970       5330832       -         SPI(mass%)       -       -       -       -       -       -         SpI(mass%)       - <t< th=""><th>Spl(mass%</th><th>)</th><th></th><th></th><th></th><th></th><th>Avg RF</th><th>RRF</th></t<>	Spl(mass%	)					Avg RF	RRF
164863         854798         1759435         3740174         5380822           avg         155196         659765         1750617         3667970         5330692           RF         6.38E-06         5.87E-06         5.7E-06         5.46E-06         5.81E-06         2.903282           Spl(mass%)           Avg RF         RRF         R           245820         1077429         2521533         5099484         7890031            257618         1197628         2511218         5200823         8259533            257179         1138029         2516376         5150154         8079282             Spl(mass%)          Avg RF         RRF         R           2.002794           Spl(mass%)           Avg RF         RRF         R <t< td=""><td>MEOH</td><td>1.01</td><td>5.05</td><td>10.02</td><td>20.01</td><td>29.83</td><td></td><td></td></t<>	MEOH	1.01	5.05	10.02	20.01	29.83		
avg         158198         859765         1750617         3667970         5330892            RF         6.38E-06         5.87E-06         5.7E-06         5.46E-06         5.8E-06         5.81E-06         2.903282           Sp((mass%)             Avg RF         RRF           245820         1078429         2521533         5099484         7899031             257618         1197628         2511218         5200623         8259533             avg         251719         1138029         2516376         5150154         8079282             SPI(mass%)		151533	864732	1741799	3589766	5293556		
RF         6.38E-06         5.87E-06         5.72E-06         5.46E-06         5.8E-06         5.81E-06         2.90282           Spl(mass%)         Image: Spl(mass%)		164863	854798	1759435	3746174	5368227		
RF         6.38E-06         5.87E-08         5.72E-08         5.48E-06         5.8E-06         5.81E-06         2.903282           Spl(mass%)         Image: Constraint of the second	avg	158198	859765	1750617	3667970	5330892		
From         1         5         10.1         20.15         30.18           245820         1078429         2521533         5099484         7899031	RF	6.38E-06	5.87E-06	5.72E-06	5.46E-06	5.6E-06	5.81E-06	2.903282
From         1         5         10.1         20.15         30.18           245820         1078429         2521533         5099484         7899031								
ETOH         1         5         10.1         20.15         30.18           245820         1078429         2521533         5099484         7699031           257618         1197628         2511218         5200823         8259533           avg         251719         1138029         2516376         5150154         8079282           397         3.97E-06         4.39E-06         4.01E-06         3.91E-06         3.74E-06         4.01E-06         2.002794           Spl(mass%)         Avg RF         RRF         R         9.9583         19.8768         29.7953         1.01429736           3999608         1793750         3184446         7393280         11429736	Spl(mass%	)					Avg RF	RRF
245820       1078429       2521533       5099484       7899031         257618       1197628       2511218       5200823       8259533         avg       251719       1138029       2516376       5150154       8079282         RF       3.97E-06       4.39E-06       4.01E-06       3.91E-06       3.74E-06       4.01E-06       2.002794         Spl(mass%)       Avg RF       RRF       RRF       RRF       RRF       RRF       RRF         399808       1793750       3184446       7393280       11429736       11546868       11546868         400171       1908282       3579163       7370104       11664000       132856         Avg RF       2.38E-06       2.68E-06       2.69E-06       2.66E-06       1.32856         Spl(mass%)	ETOH		5	10.1	20.15	30,18		
257618         1197628         2511218         5200823         8259533		245820	1078429			7899031		
avg         251719         1138029         2516376         5150154         8079282           RF         3.97E-06         4.39E-06         4.01E-06         3.91E-06         3.74E-06         4.01E-06         2.002794           Spl(mass%)         Avg RF         RRF         RRF         RRF         RRF         RRF           399808         1793750         3184446         7393280         11429736         11429736           409171         1908282         3579163         7370104         1164000         11429736           avg         404489.5         1851016         3381805         7381692         11546868         132856           RF         2.38E-06         2.68E-06         2.69E-06         2.58E-06         2.66E-06         1.32856           Spl(mass%)          Avg RF         RRF         1132856         11549868         1142973           Statistic         2.38E-06         2.66E-06         2.69E-06         2.69E-06         2.69E-06         1.32856           Spl(mass%)          Avg RF         RRF         179976         3016330         540167         9756443         1.55197           Spl(mass%)           327666         3.2E-06         3.5E-				2511218	5200823	8259533		
SPF         3.97E-06         4.39E-06         4.01E-06         3.91E-06         3.74E-06         4.01E-06         2.002794           Spl(mass%)         Avg RF         RRF         RRF         RRF         RRF         RRF           Spl(mass%)         399808         1793750         3184446         7393280         11429736         11429736           409171         1908282         3579163         7370104         11664000         1.012806           avg         404489.5         1851016         3381805         7381892         11548868         2.68E-06         2.68E-06         1.32856           Spl(mass%)	avo					8079282		
Spl(mass%)         Avg RF         RRF           TBA         0.964         4.9692         9.9583         19.8768         29.7953           399808         1793750         3184446         7393280         11429736         11429736           409171         1908282         3579163         7370104         11664000         11429736           avg         404489.5         1851016         3381805         7381692         11548868         173856           RF         2.38E-06         2.68E-06         2.94E-06         2.69E-06         2.68E-06         2.66E-06         1.32856           Spl(mass%)          Avg RF         RRF         N	RF						4.01E-06	2.002794
FBA         0.964         4.9692         9.9583         19.8768         29.7953           399808         1793750         3184446         7393280         11429736           409171         1908282         3579163         7370104         11664000           avg         404489.5         1851016         3381805         7381692         11546868           RF         2.38E-06         2.68E-06         2.94E-06         2.69E-06         2.58E-06         2.66E-06         1.32856           Spl(mass%)         Avg RF         RRF         4047         3016380         5400167         9756443         1           359636         1727084         3112078         5724782         9621280         311E-06         1.55197           Spl(mass%)         Avg RF         RRF         RRF         1.55197         1         1.55197           Spl(mass%)         Avg RF         RRF         2.78E-06         2.92E-06         3.2E-06         3.12E-06         3.1E-06         1.55197           Spl(mass%)         Avg RF         RRF         2.9527         1         368637         1916504         3651460         6366342         8631784         1         1.405891           Spl(mass%)         Image and and and and and a								
FBA         0.964         4.9692         9.9583         19.8768         29.7953           399808         1793750         3184446         7393280         11429736           409171         1908282         3579163         7370104         11664000           avg         404489.5         1851016         3381805         7381692         11548868           RF         2.38E-06         2.68E-06         2.94E-06         2.69E-06         2.58E-06         2.66E-06         1.32856           Spl(mass%)         Avg RF         RRF         RRF         RRF         MTBE         0.9992         5.0362         9.9724         20.0248         30.0471         4047           353648         1719976         3016380         5400167         9756443         1         1903           359636         1727084         3112078         5724782         9621280         1         155197           Spl(mass%)         Avg RF         RRF         RRF         155197         1         1         155197           Spl(mass%)         Image: Sige Sige Sige Sige Sige Sige Sige Sige	Spl(mass%	)					Avg RF	RRF
399808         1793750         3184446         7393280         11429736           409171         1908282         3579163         7370104         11664000           avg         404489.5         1851016         3381805         7381692         11546868           RF         2.38E-06         2.68E-06         2.94E-06         2.69E-06         2.58E-06         2.66E-06         1.32856           Spl(mass%)         Avg RF         RRF         40977         40972         20.0248         30.0471         40978           353648         1719976         3016380         5400167         9756443         110078         309808         1107978         300471         1107978         1107978         300471         1107978         1107978         300471         1107979         1107979         300471         1107979         1107979         300471         1107979         1107979         300471         1107979         1107979         300471         1107979         1107979         1107979         1107979         300471         1107979         1105797         1105797         1105797         1105797         1105797         1105797         1105797         1105797         1105797         1105797         1105797         1105797         1105797 <t< td=""><td>ТВА</td><td></td><td>4,9692</td><td>9,9583</td><td>19.8768</td><td>29.7953</td><td></td><td> </td></t<>	ТВА		4,9692	9,9583	19.8768	29.7953		
409171         1908282         3579163         7370104         11664000           avg         404489.5         1851016         3381805         7381692         11546868           RF         2.38E-06         2.68E-06         2.94E-06         2.69E-06         2.58E-06         2.66E-06         1.32856           Spl(mass%)                  353648         1719976         3016380         5400167         9756443              365624         1734192         3207775         6049396         9486117              vog         359636         1727084         3112078         5724782         9621280								
avg         404489.5         1851016         3381805         7381692         11546868           RF         2.38E-06         2.68E-06         2.94E-06         2.69E-06         2.58E-06         2.66E-06         1.32856           Spl(mass%)           Avg RF         RRF           353648         1719976         3016380         5400167         9756443            365624         1734192         3207775         6049396         9486117            avg         359636         1727084         3112078         5724782         9621280            avg         359636         1727084         3112078         5724782         9621280             spl(mass%)           Avg RF         RRF								
RF       2.38E-06       2.68E-06       2.94E-06       2.69E-06       2.58E-06       2.66E-06       1.32856         Spl(mass%)       Avg RF       RRF         MTBE       0.9992       5.0362       9.9724       20.0248       30.0471       Image: Constraint of the synthesis of the synthesynthesis of the synthesynthesis of the synthesis of the synthesyn	avo							
Spi(mass%)         Avg RF         RRF           MTBE         0.9992         5.0362         9.9724         20.0248         30.0471           353648         1719976         3016380         5400167         9756443	RF						2.66E-06	1.32856
MTBE         0.9992         5.0362         9.9724         20.0248         30.0471           353648         1719976         3016380         5400167         9756443         1           avg         356624         1734192         3207775         6049396         9486117         1           avg         359636         1727084         3112078         5724782         9621280         1           RF         2.78E-06         2.92E-06         3.2E-06         3.5E-06         3.12E-06         3.1E-06         1.55197           Spl(mass%)          Avg RF         RRF         1.55197           36857         1916504         3651460         6366342         8631784         1           370528         1990928         3698002         6858897         9781590         1           avg         369692.5         1953716         3674731         6612620         9206687         1.405891           Spl(mass%)          Avg RF         RRF         1.405891         1         1.405891           Spl(mass%)          Avg RF         RRF         1.405891         1         1.405891           Spl(mass%)          Avg RF         RRF         1.405891 <td></td> <td>2.002.00</td> <td>2.002.00</td> <td>2.0.12.00</td> <td></td> <td></td> <td></td> <td></td>		2.002.00	2.002.00	2.0.12.00				
MTBE         0.9992         5.0362         9.9724         20.0248         30.0471           353648         1719976         3016380         5400167         9756443         1           avg         356624         1734192         3207775         6049396         9486117         1           avg         359636         1727084         3112078         5724782         9621280         1           RF         2.78E-06         2.92E-06         3.2E-06         3.5E-06         3.12E-06         3.1E-06         1.55197           Spl(mass%)          Avg RF         RRF           368857         1916504         3651460         6366342         8631784         1           370528         1990928         3698002         6858897         9781590         1         1           wg         369692.5         1953716         3674731         6612620         9206687         1         405891           spl(mass%)          Avg RF         RRF         1405891         1         1         1405891           spl(mass%)          Avg RF         RRF         1<405891	Spl(mass%)						Ava RF	RRF
353648       1719976       3016380       5400167       9756443         365624       1734192       3207775       6049396       9486117         avg       359636       1727084       3112078       5724782       9621280         RF       2.78E-06       2.92E-06       3.2E-06       3.5E-06       3.12E-06       3.1E-06       1.55197         Spl(mass%)       Avg RF       RRF         368857       1916504       3651460       6366342       8631784         370528       1990928       3698002       6858897       9781590         avg       369692.5       1953716       3674731       6612620       9206687         RF       2.66E-06       2.52E-06       2.69E-06       2.97E-06       3.21E-06       2.81E-06       1.405891         avg       369692.5       1953716       3674731       6612620       9206687       9206687         RF       2.66E-06       2.52E-06       2.69E-06       2.97E-06       3.21E-06       2.81E-06       1.405891         avg       369603       187214       3931766       7455064       10000189       1.405891         avg       369103       1872214       3931766       7455064       10000189			5.0362	9 9724	20.0248	30 0471		
365624       1734192       3207775       6049396       9486117         avg       359636       1727084       3112078       5724782       9621280         RF       2.78E-06       2.92E-06       3.2E-06       3.5E-06       3.12E-06       3.1E-06       1.55197         Spl(mass%)        Avg RF       RRF         368857       1916504       3651460       6366342       8631784         370528       1990928       3698002       6858897       9781590         avg       369692.5       1953716       3674731       6612620       9206687         RF       2.66E-06       2.52E-06       2.69E-06       2.97E-06       3.21E-06       1.405891         Spl(mass%)        Avg RF       RRF         Games%)        Avg RF       RRF         364642       1867693       3846963       7398715       9605677         364642       1876735       4016568       7511412       10394700       1.342326         avg       369103       1872214       3931766       7455064       10000189       3.48296         RF       2.71E-06       2.66E-06       2.51E-06       2.57E-06       2.97E-06       2.68E-06								
avg       359636       1727084       3112078       5724782       9621280         RF       2.78E-06       2.92E-06       3.2E-06       3.5E-06       3.12E-06       3.1E-06       1.55197         Spl(mass%)        Avg RF       RRF         TBE       0.9851       4.9255       9.8707       19.6724       29.5727          368857       1916504       3651460       6366342       8631784           370528       1990928       3698002       6858897       9781590           avg       369692.5       1953716       3674731       6612620       9206687          RF       2.66E-06       2.52E-06       2.69E-06       2.97E-06       3.21E-06       2.81E-06       1.405891         Spl(mass%)        Avg RF       RRF         TAME       0.9997       4.9788       9.8883       19.153       29.7144          364642       1876735       4016568       7511412       10394700           vg       369103       1872214       3931766       7455064       10000189           Gr       2.71E-06       2.66E-06       2.51E								
RF       2.78E-06       2.92E-06       3.2E-06       3.5E-06       3.12E-06       3.1E-06       1.55197         Spl(mass%)       Avg RF       RRF         TBE       0.9851       4.9255       9.8707       19.6724       29.5727       1         368857       1916504       3651460       6366342       8631784       1       1         370528       1990928       3698002       6858897       9781590       1       1         avg       369692.5       1953716       3674731       6612620       9206687       1.405891         Spl(mass%)       Avg RF       RRF       RRF       1.405891       1 <td>avo</td> <td></td> <td></td> <td></td> <td></td> <td></td> <td></td> <td></td>	avo							
Image: Spl(mass%)         Image: Spl(mass%)         Avg RF         RRF           TBE         0.9851         4.9255         9.8707         19.6724         29.5727         Image: Spl(mass%)	RF						31E-06	1 55197
TBE       0.9851       4.9255       9.8707       19.6724       29.5727          368857       1916504       3651460       6366342       8631784          370528       1990928       3698002       6858897       9781590          avg       369692.5       1953716       3674731       6612620       9206687          RF       2.66E-06       2.52E-06       2.69E-06       2.97E-06       3.21E-06       2.81E-06       1.405891         Spl(mass%)        Avg RF       RRF         364642       1867693       3846963       7398715       9605677          364642       1876735       4016568       7511412       10394700          avg       369103       1872214       3931766       7455064       10000189          RF       2.71E-06       2.66E-06       2.51E-06       2.57E-06       2.97E-06       2.68E-06       1.342326         Spl(mass%)        Avg RF       RRF              Avg       8.475       8.44       8.4525       8.4525       8.695            Avg       RF		2.102.00	2.022 00	0.22 00			0.12.00	
TBE       0.9851       4.9255       9.8707       19.6724       29.5727       Image: constraint of the state of the	Spl(mass%)	)					Avg RF	RRF
368857       1916504       3651460       6366342       8631784          370528       1990928       3698002       6858897       9781590          avg       369692.5       1953716       3674731       6612620       9206687          RF       2.66E-06       2.52E-06       2.69E-06       2.97E-06       3.21E-06       2.81E-06       1.405891         Spl(mass%)        Avg RF       RRF         364642       1867693       3846963       7398715       9605677          364642       1876735       4016568       7511412       10394700          avg       369103       1872214       3931766       7455064       10000189          RF       2.71E-06       2.66E-06       2.51E-06       2.57E-06       2.97E-06       2.68E-06       1.342326         avg       369103       1872214       3931766       7455064       10000189           RF       2.71E-06       2.66E-06       2.51E-06       2.57E-06       2.97E-06       2.68E-06       1.342326         avg       3E+06       4E+06       312404       4E+06       4E+06           v	ETBE		4.9255	9.8707	19.6724	29.5727	-	
370528       1990928       3698002       6858897       9781590          avg       369692.5       1953716       3674731       6612620       9206687          RF       2.66E-06       2.52E-06       2.69E-06       2.97E-06       3.21E-06       2.81E-06       1.405891         Spl(mass%)        Avg RF       RRF         364642       1867693       3846963       7398715       9605677          364642       1876735       4016568       7511412       10394700          age       369103       1872214       3931766       7455064       10000189          RF       2.71E-06       2.66E-06       2.51E-06       2.57E-06       2.97E-06       2.68E-06       1.342326         age       369103       1872214       3931766       7455064       10000189           RF       2.71E-06       2.66E-06       2.51E-06       2.57E-06       2.97E-06       2.68E-06       1.342326         Spl(mass%)        Avg RF       RRF             vg       3E+06       4E+06       312404       4E+06       4E+06 <td></td> <td></td> <td></td> <td></td> <td></td> <td></td> <td></td> <td></td>								
NVg       369692.5       1953716       3674731       6612620       9206687         RF       2.66E-06       2.52E-06       2.69E-06       2.97E-06       3.21E-06       2.81E-06       1.405891         Spl(mass%)       Avg RF       RRF         TAME       0.9997       4.9788       9.8883       19.153       29.7144          373564       1867693       3846963       7398715       9605677           364642       1867693       3846963       7398715       9605677           364642       1876735       4016568       7511412       10394700           vg       369103       1872214       3931766       7455064       10000189           RF       2.71E-06       2.66E-06       2.51E-06       2.57E-06       2.97E-06       2.68E-06       1.342326         Spl(mass%)       Avg RF       RRF         Vc7       8.475       8.44       8.4525       8.4525       8.695          3E+06       4E+06       312404       4E+06       4E+06           vg       3691763       4064455       2253742       45163			1990928		6858897			
RF       2.66E-06       2.52E-06       2.69E-06       2.97E-06       3.21E-06       2.81E-06       1.405891         Spl(mass%)       Avg RF       RRF         TAME       0.9997       4.9788       9.8883       19.153       29.7144       1         373564       1867693       3846963       7398715       9605677       1         364642       1876735       4016568       7511412       10394700       1         1vg       369103       1872214       3931766       7455064       10000189       1         RF       2.71E-06       2.66E-06       2.51E-06       2.57E-06       2.97E-06       2.68E-06       1.342326         Spl(mass%)       Avg RF       RRF       RRF       1       1       1       1         Vg       369103       1872214       3931766       7455064       10000189       1       <	avg							
Spl(mass%)       Avg RF       RRF         TAME       0.9997       4.9788       9.8883       19.153       29.7144       1000000000000000000000000000000000000	RF						2.81E-06	1.405891
TAME       0.9997       4.9788       9.8883       19.153       29.7144          373564       1867693       3846963       7398715       9605677           364642       1876735       4016568       7511412       10394700           ivg       369103       1872214       3931766       7455064       10000189           RF       2.71E-06       2.66E-06       2.51E-06       2.57E-06       2.97E-06       2.68E-06       1.342326         Spl(mass%)       Avg RF       RRF         ive7       8.475       8.44       8.4525       8.4525       8.695          3E+06       4E+06       312404       4E+06       4E+06           ivg       3691763       4064455       2253742       4516374       4371883								
TAME       0.9997       4.9788       9.8883       19.153       29.7144          373564       1867693       3846963       7398715       9605677           364642       1876735       4016568       7511412       10394700           ivg       369103       1872214       3931766       7455064       10000189           RF       2.71E-06       2.66E-06       2.51E-06       2.57E-06       2.97E-06       2.68E-06       1.342326         Spl(mass%)       Avg RF       RRF         ive7       8.475       8.44       8.4525       8.4525       8.695          3E+06       4E+06       312404       4E+06       4E+06           ivg       3691763       4064455       2253742       4516374       4371883	 Spl(mass%)	)					Avg RF	RRF
373564       1867693       3846963       7398715       9605677	TAME		4.9788	9.8883	19.153	29.7144		
364642       1876735       4016568       7511412       10394700          ivg       369103       1872214       3931766       7455064       10000189          RF       2.71E-06       2.66E-06       2.51E-06       2.57E-06       2.97E-06       2.68E-06       1.342326         Spl(mass%)       Avg RF       RRF         3E+06       4E+06       312404       4E+06       4E+06       4E+06         4E+06       4E+06       5E+06       4E+06       4E+06       4E+06         vg       3691763       4064455       2253742       4516374       4371883       4371883								
Nvg         369103         1872214         3931766         7455064         10000189         Image: constraint of the state								
RF       2.71E-06       2.66E-06       2.51E-06       2.57E-06       2.97E-06       2.68E-06       1.342326         Spl(mass%)       Avg RF       RRF         Mc7       8.475       8.44       8.4525       8.4525       8.695         3E+06       4E+06       312404       4E+06       4E+06       4E+06         4E+06       4E+06       5E+06       4E+06       4E+06         Mvg       3691763       4064455       2253742       4516374       4371883	avg							
Spl(mass%)         Avg RF         RRF           Mc7         8.475         8.44         8.4525         8.4525         8.695           3E+06         4E+06         312404         4E+06         4E+06         4E+06           4E+06         4E+06         4E+06         4E+06         4E+06         4E+06           vg         3691763         4064455         2253742         4516374         4371883         4371883	RF						2.68E-06	1.342326
Jc7         8.475         8.44         8.4525         8.4525         8.695           3E+06         4E+06         312404         4E+06         4E+06           4E+06         4E+06         4E+06         4E+06           vg         3691763         4064455         2253742         4516374         4371883								
Jc7         8.475         8.44         8.4525         8.4525         8.695           3E+06         4E+06         312404         4E+06         4E+06           4E+06         4E+06         4E+06         4E+06           vg         3691763         4064455         2253742         4516374         4371883	Spl(mass%)					<u> </u>	Avg RF	RRF
3E+06         4E+06         312404         4E+06         4E+06           4E+06         4E+06         4E+06         5E+06         4E+06           vg         3691763         4064455         2253742         4516374         4371883	Nc7		8 44	8 4525	8 4525	8 695		
4E+06         4E+06         4E+06         5E+06         4E+06           vvg         3691763         4064455         2253742         4516374         4371883								
wg 3691763 4064455 2253742 4516374 4371883								
	avo							
	-						25.06	4
	RF	2.3E-06	2.08E-06	3.75E-06	1.87E-06	1.99E-06	2E-06	

FIG. A2.3 IHA Method Oxygenates Linearity Cooperative Study–Laboratory 3

ı «	D 6729
-----	--------

Spl(mass%)						Avg RF	RRF
МЕОН	1.01	5.05	10.02	20.01	29.83		
	658639	3389850	6670376	13542502	18749414		
	601443	3019715	6368637	13051539	17165160		
avg	630041	3204783	6519507	13297021	17957287		
RF	1.6E-06	1.58E-06	1.54E-06	1.5E-06	1.66E-06	1.58E-06	· 2.794957
							<u> </u>
Spl(mass%)						Avg RF	RRF
ETOH	1	5	10.1	20.15	30.18	-	
	826854	4450557	9154374	18060524	28066595		
	734856	4082467	8580584	17505672	28072314		
avg	780855	4266512	8867479	17783098	28069455		
RF	1.28E-06	1.17E-06	1.14E-06	1.13E-06	1.08E-06	1.16E-06	2.056683
Spl(mass%)						Avg RF	RRF
TBA	0.964	4.9692	9.9583	19.8768	29.7953		[
	1578407	4266396	14460028	29135138	43225116		
	1435170	6337881	13565261	27794630	42612348		
avg	1506789	5302139	14012645	28464884	42918732		
RF	6.4E-07	9.37E-07	7.11E-07	6.98E-07	6.94E-07	7.36E-07	1.305022
Spl(mass%)						Avg RF	RRF
MTBE	0.9992	5.0362	9.9724	20.0248	30.0471	-	
	1252485	5941164	10848222	17786018	23089928		
	1255790	6142349	10162313	17011562	22404206		
avg	1254138	6041757	10505268	17398790	22747067		
RF	7.97E-07	8.34E-07	9.49E-07	1.15E-06	1.32E-06	1.01E-06	1.791283
Spl(mass%)						Avg RF	RRF
ETBE	0.9851	4,9255	9.8707	19.6724	29.5727		
	1310455	6926229	12417871	20398546	27031106		
	1306372	7052557	12595757	19329114	26122426		
avg	1308414	6989393	12506814	19863830	26576766		
RF	7.53E-07	7.05E-07	7.89E-07	9.9E-07	1.11E-06	8.7E-07	1.542526
·····							
Spl(mass%)	+					Avg RF	RRF
ТАМЕ	0.9997	4.9788	9.8883	19.153	29.7144		
	1400316	6820054	13673677	22152636	28646506		
	1357511	6857019	13936737	22286660	27439076		
avg	1378914	6838537	13805207	22219648	28042791		
RF	7.25E-07	7.28E-07	7.16E-07	8.62E-07	1.06E-06	8.18E-07	1.450677
Spl(mass%)						Avg RF	RRF
Nc7	8.475	8.44	8.4525	8.4525	8.695		
	15260819	15252480	14899327	15397626	14345822		
			1-1000021	10001020	1-10-10022		1
			14956987	15670374	15233576		
avg	14816484	14876828 15064654	14956987 14928157	15670374 15534000	15233576 14789699		

FIG. A2.4 IHA Method Oxygenate Linearity Cooperative Study–Laboratory 4

Spl(mass%)						Avg RF	RRF
MEOH	1.01	5.05	10.02	20.01	29.83		
avg	130.85	729.625	1474.483	3103.843	4600.484		
RF	0.007719	0.006921	0.006796	0.006447	0.006484	0.006873	3.08498
Spl(mass%)						Avg RF	RRF
ETOH	1	5	10.1	20.15	30.18		
avg	195.402	1054.59	2115.254	4301.374	6707.759		
RF	0.005118	0.004741	0.004775	0.004685	0.004499	0.004763	2.138015
Spl(mass%)						Avg RF	RRF
ТВА	0.964	4.9692	9.9583	19.8768	29.7953		
	247 407	1725.706	3442.236	6695.103	10183.1		
avg RF	347.107 0.002777	0.00288	0.002893	0.002969	0.002926	0.002889	1.296638
	0.002777		0.002095	0.002303	0.002320	0.002003	1.200000
Spl(mass%)						Avg RF	RRF
MTBE	0.9992	5.0362	9.9724	20.0248	30.0471		
	0.9992	3.0302	3.3724	20.02-0			
avg	290.368	1518.529	3008.79	6043.303	8800.898		
RF	0.003441	0.003316	0.003314	0.003314	0.003414	0.00336	1.508054
Spl(mass%)						Avg RF	RRF
ETBE	0.9851	4.9255	9.8707	19.6724	29.5727		
avg	308.613	1630.908	3253.559	6580.098	9806.89		
RF	0.003192	0.00302	0.003034	0.00299	0.003016	0.00305	1.369041
Spl(mass%)						Avg RF	RRF
TAME	0.9997	4.9788	9.8883	19.153	29.7144		
3)/(1	322 020	1631 /66	3351.751	6693.316	10161.7		
avg RF	322.928 0.003096	1631.466 0.003052	0.00295	0.002862	0.002924	0.002977	1.336026
	0.000000	0.000002	0.00295	0.002002	0.002324	0.002977	1.000020
Spl(mass%)					·	Avg RF	RRF
Nc7	8.475	8.44	8.4525	8.4525	8.695		
avg	3915.73	3733.39	3714.828	3835.85	3889.013		
RF	0.002164	0.002261	0.002275	0.002204	0.002236	0.002228	1

FIG. A2.5 IHA Method Oxygenate Linearity Cooperative Study–Laboratory 5

∰ D 6729

Spl(mass%)	)					Avg RF	RRF
MEOH	1.01	5.05	10.02	20.01	29.83		
							-
avg	128.825	795.291	1607.186	3383.189	5800.591		
RF	0.00784	0.00635	0.006234	0.005915	0.005143	0.006296	3.390586
Spl(mass%)						Avg RF	RRF
ETOH	, 1	5	10.1	20.15	30.18		
ETON		5	10.1	20.13	50.10		
avg	212.988	1149.503	2305.626	4688.498	7300.836		
RF	0.004695	0.00435	0.004381	0.004298	0.004134	0.004371	2.354003
0-1/							RRF
Spl(mass%)		1 0 0 0 0	0.0500	40.0700		Avg RF	<b>KK</b> F
ТВА	0.964	4.9692	9.9583	19.8768	29.7953		
21/0	378.347	1881.019	3752.037	7297.662	11045.72		
avg RF	0.002548	0.002642	0.002654	0.002724	0.002697	0.002653	1.428645
	0.002348	0.002042	0.002034	0.002724	0.002097	0.002000	1.42004
Spl(mass%)	)					Avg RF	RRF
MTBE	0.9992	5.0362	9.9724	20.0248	30.0471		
avg	316.501	1655.196	3279.581	6587.2	9660.288		
RF	0.003157	0.003043	0.003041	0.00304	0.00311	0.003078	1.657594
Spl(mass%)	)					Avg RF	RRF
ETBE	0.9851	4.9255	9.8707	19.6724	29.5727		
avg	336.388	1777.69	3546.379	7172.307	10609.51		
RF	0.002928	0.002771	0.002783	0.002743	0.002787	0.002803	1.509178
Spl(mass%)						Avg RF	RRF
	, 0.9997	4.9788	9.8883	19.153	29.7144		
	0.9997	4.9700	9.0003	19.155	29.7144		
01/0	254 004	1770 000	3653,409	7205 745	11076.05		
avg RF	351.991 0.00284	1778.298 0.0028	0.002707	7295.715	11076.25 0.002683	0.002731	1.47059
	0.00204	0.0028	0.002707	0.002025	0.002003	0.002731	1.47058
Spl(mass%)	)					Avg RF	RRF
Nc7	8.475	8.44	8.4525	8.4525	8.695		
	1000 000			1001 075	4005		
avg	4698.033	4477.402	4454.942	4601.379	4665.706	0.004077	
RF	0.001804	0.001885	0.001897	0.001837	0.001864	0.001857	

FIG. A2.6 IHA Method Oxygenate Linearity Cooperative Study-Laboratory 6

Spl(mass%)						Avg RF	RRF
MEOH	1.01	5.05	10.02	20.01	29.83		
	35419	207968	408281	807253	1208115		
	36040	195967	408281	874729	1301947		
avg	35729.5	201967.5	408281	840991	1255031		
RF	2.83E-05	2.5E-05	2.45E-05	2.38E-05	2.38E-05	2.51E-05	2.922508
Spl(mass%)						Avg RF	RRF
ETOH	1	5	10.1	20.15	30.18		
	45510	292874	642031	1234541	1824287		
	50885	281463	594198	1259869	2005196		
avg	48197.5	287168.5	618114.5	1247205	1914742		
RF	2.07E-05	1.74E-05	1.63E-05	1.62E-05	1.58E-05		2.014392
Spl(mass%)						Avg RF	RRF
TBA	0.964	4.9692	9.9583	19.8768	29.7953		
	93315	475528	979360	2031219	2865032		
	102421	476914	888766	1840517	2928378		
avg	97868	476221	934063	1935868	2896705		
RF	9.85E-06	1.04E-05	1.07E-05	1.03E-05	1.03E-05	1.03E-05	1.200454
Spl(mass%)						Avg RF	RRF
МТВЕ	0.9992	5.0362	9.9724	20.0248	30.0471		
	75952	405208	705631	1548681	2380261		
	77415	417553	757750	1580147	2408423		
avg	76683.5	411380.5	731690.5	1564414	2394342	· · ·	
RF	1.3E-05	1.22E-05	1.36E-05	1.28E-05	1.25E-05	1.29E-05	1.497693
Spl(mass%)						Avg RF	RRF
ETBE	0.9851	4.9255	9.8707	19.6724	29.5727		
	83107	436772	890514	1713524	2609194		
	85993	442601	917344	1720724	2604325		
avg	84550	439686.5	903929	1717124	2606760		
RF	1.17E-05	1.12E-05	1.09E-05	1.15E-05	1.13E-05	1.13E-05	1.31875
Spl(mass%)						Avg RF	RRF
ТАМЕ	0.9997	4.9788	9.8883	19.153	29.7144		
	89539	455171	900734	1836776	2713677		
	90145	461944	915196	1883508	2658665		
avg	89842	458557.5	907965	1860142	2686171		
RF	1.11E-05	1.09E-05	1.09E-05	1.03E-05	1.11E-05	1.08E-05	1.264195
Spl(mass%)	20%	5%	1%	10%	30%	Avg RF	RRF
Nc7	8.475	8.44	8.4525	8.4525	8.695		
	1034198	1392371	989383	983168	1077830		
	889948	935398	1051329	1067382	1010624		
avg	962073	1163885	1020356	1025275	1044227		
RF	8.81E-06	7.25E-06	8.28E-06	8.24E-06	8.33E-06	8.18E-06	1

FIG. A2.7 IHA Method Oxygenate Linearity Cooperative Study-Laboratory 7

∰ D 6729

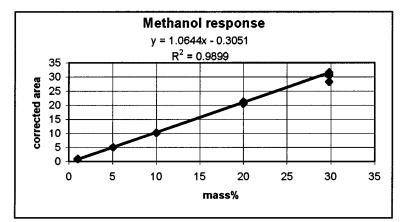


FIG. A2.8 Determination of Calculated Oxygenate Response from IHA Method-Methanol

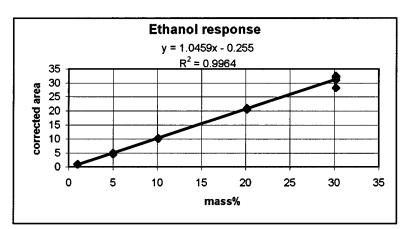


FIG. A2.9 Determination of Calculated Oxygenate Response from IHA Method-Ethanol

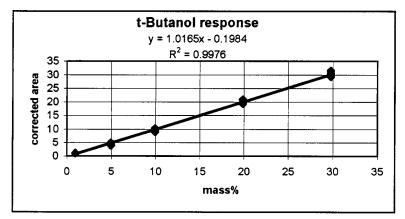


FIG. A2.10 Determination of Calculated Oxygenate Response from IHA Method-t-Butanol

🕼 D 6729 **MTBE response** y = 0.9458x + 0.3848 $R^2 = 0.9833$ corrected area mass%

FIG. A2.11 Determination of Calculated Oxygenate Response from IHA Method-MTBE

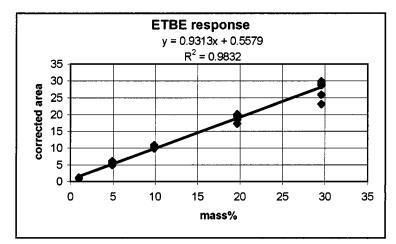


FIG. A2.12 Determination of Calculated Oxygenate Response from IHA Method-ETBE

**D 6729** 

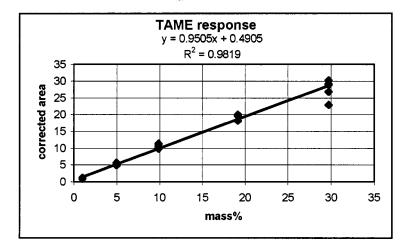


FIG. A2.13 Determination of Calculated Oxygenate Response from IHA Method-TAME

#### APPENDIX

(Nonmandatory Information)

#### **X1. BIBLIOGRAPHY**

X1.1 The following publications on DHA analyses may be useful as background and are recommended to the user of these test procedures:

X1.1.1 Johansen, N.G. and Ettre, L.S., "Retention Index Values of Hydrocarbons on Open Tubular Columns Coated with Methyl Silicone Liquid Phases," *Chromatographia*, Vol 5, No. 10, Oct 1982

X1.1.2 Johansen, N.G., Ettre, L.S., and Miller, R.L., "Quantitative Analysis of Hydrocarbons by Structural Group Type in Gasolines and Distillates. Part 1," *Journal of Chromatography*, 256, 1983, pp. 393-417

X1.1.3 Kopp, V.R., Bones, C.J., Doerr, D.G., Ho, S.P., and Schubert, A.J., "Heavy Hydrocarbon/Volatility Study: Fuel Blending and Analysis for the Auto/Oil Air Quality Improvement Research Program," SAE Paper No. 930143, March 1993

X1.1.4 Schubert, A.J. and Johansen, N.J., "Cooperative Study to Evaluate a Standard Test Method for the Speciation of Gasolines by Capillary Gas Chromatography," SAE Paper No. 930144, March 1993 X1.1.5 Di Sanzo, F. P. and Giarrocco, V. G., "Analysis of Pressurized Gasoline-Range Liquid Hydrocarbon Samples by Capillary Column and PIONA Analyzer Gas Chromatography," *Journal of Chromatographic Science*, Vol 26, June 1988, pp 258-266

X1.1.6 Durand, J. P., Beboluene, J. J. and Ducrozet, A., "Detailed Characterization of Petroleum Products with Capillary GC Analyzers," *Analusis*, 23, 1995, pp 481-483

X1.1.7 Canadian General Standards Board: CAN/CGSB -3.0, No.14.3-94, "Test Method for Individual Hydrocarbon Component Analysis (IHA) in Spark Ignition Engine Fuels by Gas Chromatography"

X1.1.8 French Standard NF N07-086, December 1995, "Determination of Hydrocarbon Type Contents in Motor Gasolines from Detailed Analysis Capillary Gas Chromatography"

ASTM International takes no position respecting the validity of any patent rights asserted in connection with any item mentioned in this standard. Users of this standard are expressly advised that determination of the validity of any such patent rights, and the risk of infringement of such rights, are entirely their own responsibility.

This standard is subject to revision at any time by the responsible technical committee and must be reviewed every five years and if not revised, either reapproved or withdrawn. Your comments are invited either for revision of this standard or for additional standards and should be addressed to ASTM International Headquarters. Your comments will receive careful consideration at a meeting of the responsible technical committee, which you may attend. If you feel that your comments have not received a fair hearing you should make your views known to the ASTM Committee on Standards, at the address shown below.

This standard is copyrighted by ASTM International, 100 Barr Harbor Drive, PO Box C700, West Conshohocken, PA 19428-2959, United States. Individual reprints (single or multiple copies) of this standard may be obtained by contacting ASTM at the above address or at 610-832-9585 (phone), 610-832-9555 (fax), or service@astm.org (e-mail); or through the ASTM website (www.astm.org).